# PAGE 1 OF 2 BULLETIN NO. 54-10-4036

# SERVICE PARTS LIST

SERVICE
SPECIFY CATALOG NO. AND
SINGLE SE
CATALOG NO. 1670-1

SPECIFY CATALOG NO. AND SERIAL NO. WHEN ORDERING PARTS

SINGLE SPEED HOLE HAWG®

STARTING SERIAL NO. 472B

REVISED BULLETIN DATE 54-10-4035 July 2002

WIRING INSTRUCTION **58-01-0626** 

 $00^{\circ}$ 

Component Parts (Small #) Are Included When Ordering The Assembly (Large #).

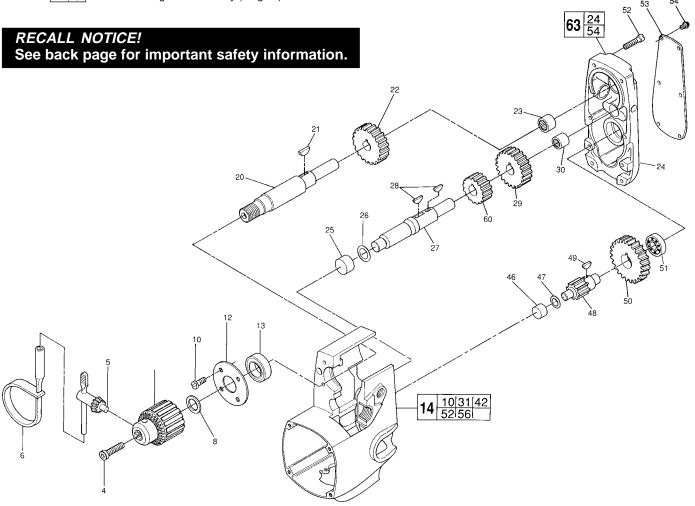


FIG.	PART NO.	DESCRIPTION OF PART	NO. REQ.
4	06-75-3150	1/4-20 x 1" L.H. Soc. Hd. Cap Screw	(1)
5	48-66-3280	Chuck Key	(1)
6	48-66-4040	Key Holder	(1)
7	48-66-1381	Chuck	(1)
8	45-88-0330	Chuck Spacer Washer	(1)
10	06-82-7252	8-32 x 3/8" Pan Hd. T-20 Screw	(4)
12	44-66-5241	Bearing Retainer Plate	(1)
13	02-04-1700	Ball Bearing	(1)
<b>★</b> 14	28-50-6129	Motor Housing Assembly	(1)
20	38-50-5070	Spindle	(1)
21	06-42-2000	Woodruff Key	(1)
22	32-75-2210	Spindle Gear	(1)
23	02-50-3170	Needle Bearing	(1)
24	28-20-1252	Gear Case Cover	(1)
25	02-50-3180	Needle Bearing	(1)
26	45-88-7095	Fiber Thrust Washer	(1)
27	36-66-4400	2nd. Intermediate Shaft	(1)
28	06-42-1900	Woodruff Key	(2)
29	32-44-1190	2nd. Intermediate Gear	(1)
30	02-50-2750	Needle Bearing	(1)
46	02-50-2020	Needle Bearing	(1)
47	45-88-7100	Fiber Thrust Washer	(1)
48	36-66-1310	1st. Intermediate Pinion	(1)

# SEE REVERSE SIDE

<b>FIG.</b> 49	<b>PART NO.</b> 06-42-0800	<b>DESCRIPTION OF PART</b> Woodruff Key	NO. REQ. (1)
50	32-42-1301	1st. Intermediate Gear	(1)
51	02-04-0910	Ball Bearing	(1)
52	06-82-5362	8-32 x 1" Pan Hd. T-20 Screw	(6)
53	12-98-7295	Service Nameplate	(1)
54	06-82-5266	4-40 x 1/4" Pan Hd. T-10 Screw	(6)
60	32-40-1970	2nd Intermediate Gear	(1)
63	28-20-1127	Gear Case Assembly	(1)

### FIG. NOTES

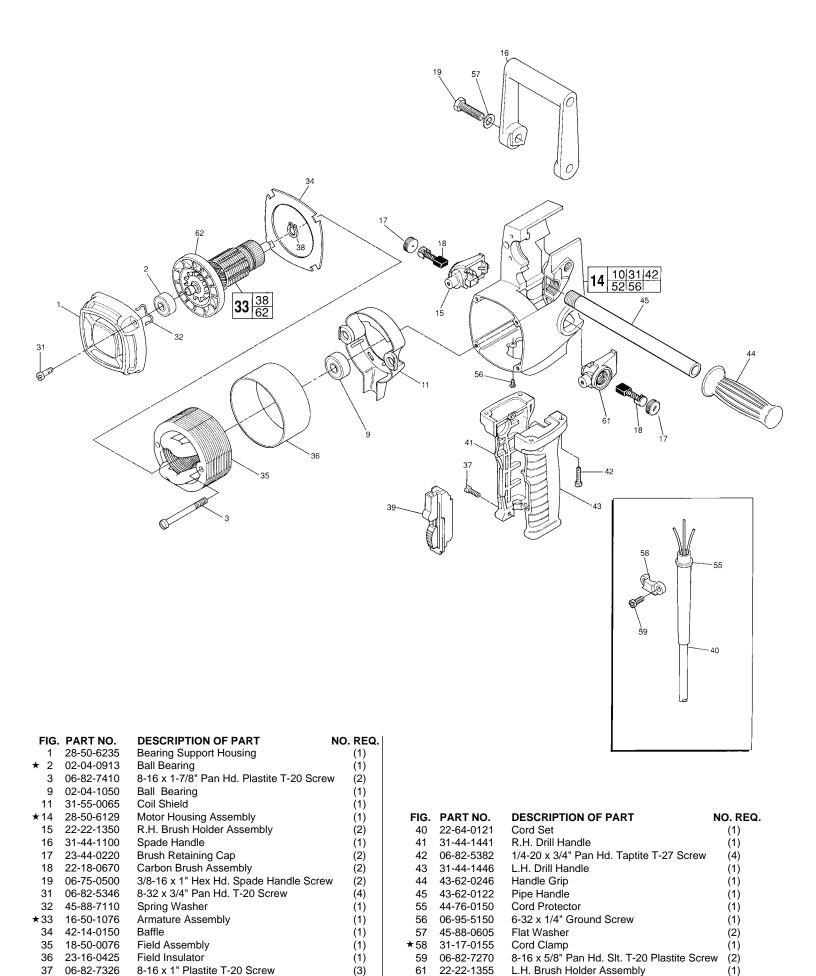
7, 20 Chuck mounted to spindle @ 90 ft./lbs. torque.

#### FIG. LUBRICATION

24 3-1/2 oz. Type "E" Grease, No. 49-08-4122. Prelube all needle bearings with

### MILWAUKEEELECTRICTOOL CORPORATION

13135 W. LISBON RD., BROOKFIELD, WI 53005



62

(1)

(1)

22-84-0660

10-98-5986

Fan Assembly

Caution Label

(1)

(1)

34-60-0827

23-66-1020

38

39

Retaining Ring

Switch

RECALL NOTICE! PAGE 2 OF 2


Milwaukee is providing a **no-charge** warranty service to owners of **1610-1**, **1630-1 1/2**" **Compact Hole-Shooter Drills and 1670-1**, **1675-1 1/2**" **Hole-Hawg**® **Drills**. We are taking this action because under certain circumstances the switch of the drill may stick in the "on" position, which could lessen control of the product, posing a risk of injury to the operator.

**1610-1, 1630-1 1/2" Compact Hole-Shooter Drills and 1670-1, 1675-1 1/2" Hole-Hawg® Drills** within the serial number ranges shown below and sold between May 30,2000 and February 27, 2001 are <u>affected</u>.

Nameplate Catalog Number	Serial Number Range		
1610-1	700B4 <u>0020</u> 0013 thru 700B4 <u>0048</u> 0097		
1630-1	718B4 <u>0023</u> 0057 thru 718B4 <u>0048</u> 0118		
1670-1	472B4 <u>0020</u> 0061 thru 472B4 <u>0044</u> 0188		
1675-1	413B400190567 thru 413B400522000		

**Drills** listed should **be inspected** for the presence of a **23-66-1020** Switch with a date code within 0021 through 0044. If the unit contains a subject dated coded 23-66-1020 switch, please return drill to the nearest Milwaukee *factory* Service Center or Authorized Service station for no-charge warranty replacement of the switch.

Affected switches carry a manufacture's four [4] digit date code of 0021 thru 0044 imprinted on its body.



If nameplate has an 'X' stamped into the tool's nameplate, next to the catalog number, the tool has been repaired and the defective switch has already been replaced.

If you need assistance in locating the service facility nearest you or have questions please call 1.800.729.3878