

Parts Manual

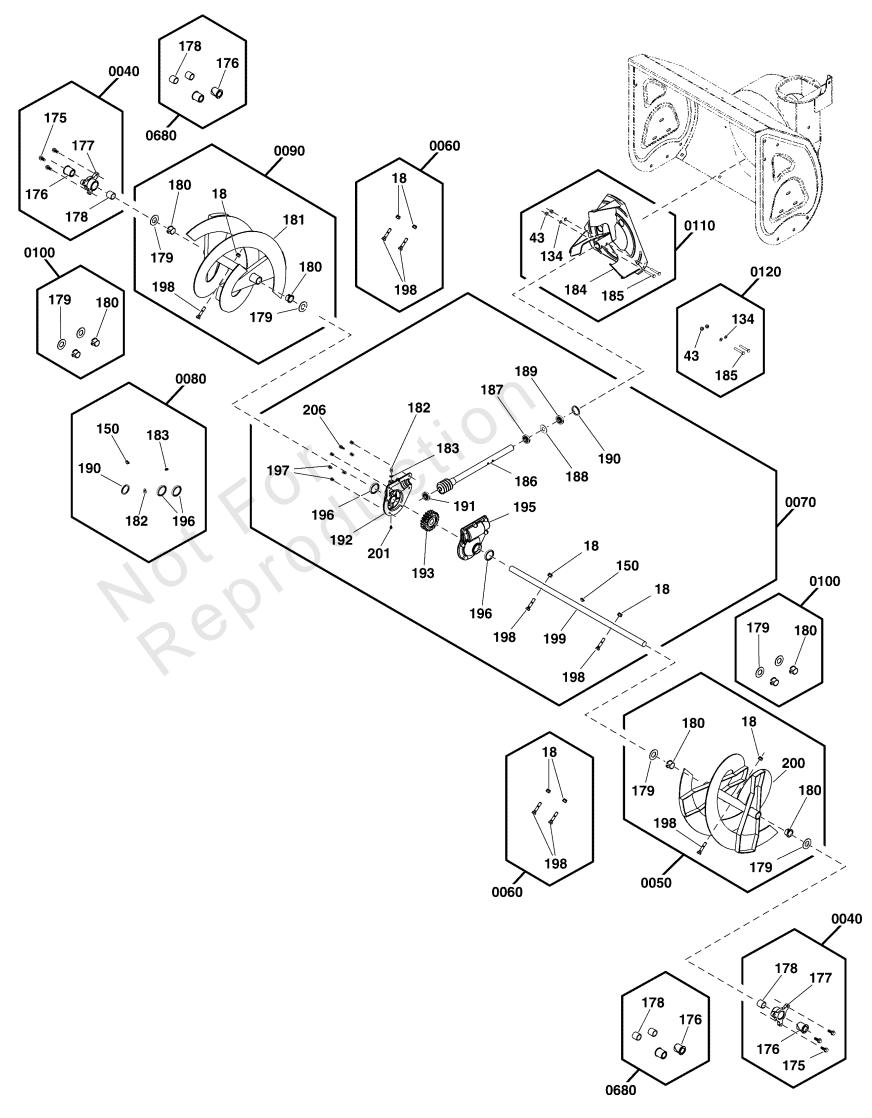
Mfg. No: 1696614-00 1024MD, B&S 9.5 Gross TP 24" Dual Stage Snowthrower (2016)



Auger Drive Group

Note: Unless noted otherwise, use the standard torque specifications

Mfg. No: 1696614-00



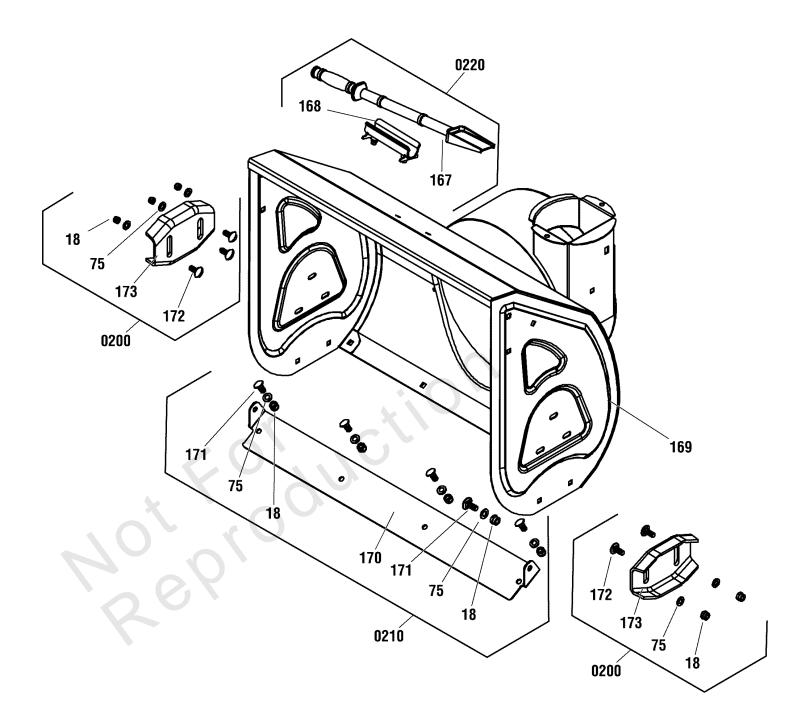
Auger Drive Group

REF NO	PART NO	QTY	DESCRIPTION			
0040	707553	2	KIT, Mounting Plate, Auger Housing -(Incl. Ref. Nos. 175, 176, 177, 178)			
175		3	SCREW, Hex Head, M8 X 16			
176		1	BEARING, Auger Shaft			
177		1	RETAINER, Auger Shaft			
178		1	BEARING, Sleeve			
0050	707744	1	KIT, Auger Assembly, Left -(Incl. Ref. Nos. 18, 179, 180, 198, 200)			
18		1	NUT, Lock, M8			
179		2	WASHER, Flat			
180		2	BEARING, Auger Shaft			
198		1	BOLT, Hex, M8 X 38			
200		1	AUGER, 24", Left, Black			
0060	707555	1	KIT, SHEAR PIN, AUGER -(Incl. Ref. Nos. 18, 198)			
18		2	NUT, Lock, M8			
198		2	BOLT, Hex, M8 X 38			
0070	84001646	1	KIT, Gear Box, Auger -(Incl. Ref. Nos. 18, 150, 182, 183, 186, 187, 188, 189, 190, 191, 192, 193, 195, 196, 197, 198, 199, 201, 206)			
18		2	NUT, Lock, M8			
150		1	KEY, WOODRUFF			
182		1	ZERK, Grease Fitting			
183		1	WASHER, Wave			
186		1	SHAFT, Impeller, Wormgear			
187		1	BEARING			
188		1	WASHER, Flat			
189		1	BEARING			
190		1	SEAL, Oil			
191		1	BEARING			
192		1	GEAR CASE, Right			
193		1	GEAR, Worm			
195		1	GEAR CASE, Left			
196		2	SEAL, Oil			
197		6	SCREW, Hex Head, M6 X 20			
198		2	BOLT, Hex, M8 X 38			
199		1	SHAFT, Auger Out			
201		1	BOLT, Phillips Head, M5 X 10			
206		1	BOLT, Hex, M6 X 25			
0080	84001647	1	KIT, Seal, Gearbox -(Incl. Ref. Nos. 150, 182, 183, 190, 196)			
150		1	KEY, WOODRUFF			
182		1	ZERK, Grease Fitting			
183		1	WASHER, Wave			
190		1	SEAL, Oil			
196		2	SEAL, Oil			
0090	707763	1	KIT, Auger Assembly, Right -(Incl. Ref. Nos. 18, 179, 180, 181, 198)			
18		1	NUT, Lock, M8			
179		2	WASHER, Flat			
180		2	BEARING, Auger Shaft			
181		1	AUGER, 24", Right, Black			
198		1	BOLT, Hex, M8 X 38			

Auger Drive Group

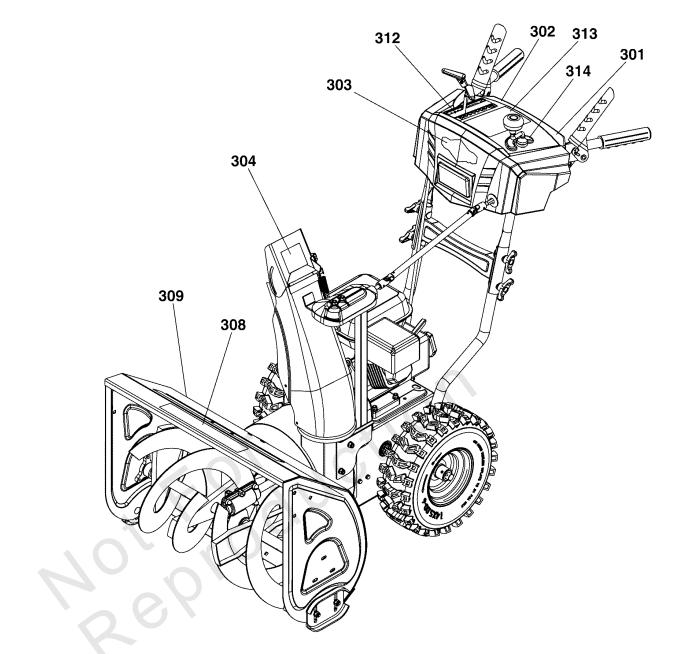
REF NC) PART NO	QTY	DESCRIPTION		
0100	707554	2	KIT, Auger Shaft Hardware -(Incl. Ref. Nos. 179, 180)		
179		2	WASHER, Flat		
180		2	BEARING, Auger Shaft		
0110	707560	1	KIT, Impeller Assembly -(Incl. Ref. Nos. 43, 134, 184, 185)		
43		2	NUT, Lock, M6		
134		2	WASHER, 6x12x.7, Flat		
184		1	IMPELLER		
185		2	BOLT, Hex, M6 X 38		
0120	707561	1	KIT,Shear Pin, Impeller -(Incl. Ref. Nos. 18, 134, 185)		
43		2	NUT, Lock, M6		
134		2	WASHER, 6x12x.7, Flat		
185		2	BOLT, Hex, M6 X 38		
0680	707552	1	KIT, Bearing, Mounting Plate -(Incl. Ref. Nos. 176, 178)		
176		2	BEARING, Auger Shaft		
178		2	BEARING, Sleeve		

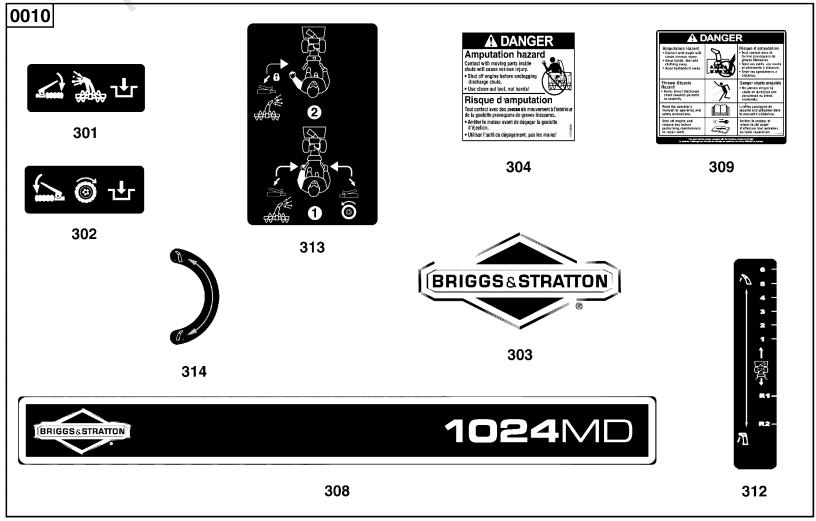
Copyright © Briggs & Stratton. All Rights reserved



Auger Housing Group

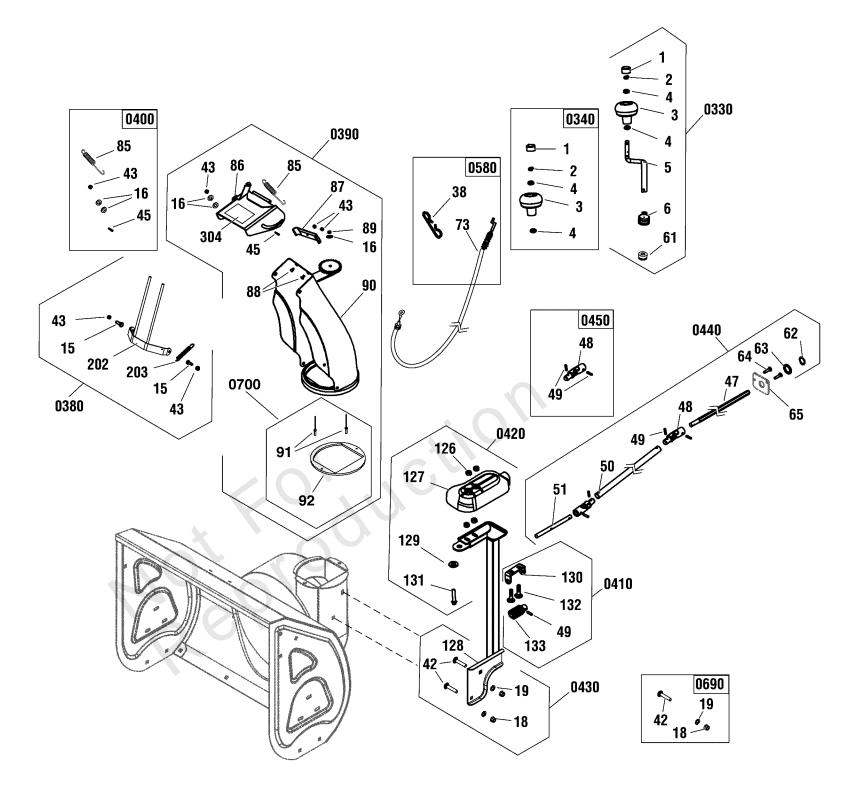
REF NO	PART NO	QTY	DESCRIPTION
169			*HOUSING, Auger, 24"
0200	707550	1	KIT, SKID SHOE -(Incl. Ref. Nos. 18, 75, 172 & 173)
18		4	*NUT, Hex Head Lock, Non-metal -(Included with Ref. No. 0200)
75		4	*WASHER, Flat -(Included with Ref. No. 0200)
172		4	*BOLT, Square Neck, Cup Head -(Included with Ref. No. 0200)
173		2	*SHOE, Skid -(Included with Ref. No. 0200)
0210	707762	1	KIT, Scraper Bar -(Incl. Ref. Nos. 18, 75, 170 & 171)
18		6	*NUT, Hex Head Lock, Non-metal -(Included with Ref. No. 0210)
75		6	*WASHER, Flat -(Included with Ref. No. 0210)
170		1	*BAR, Scrapper, 24" Housing -(Included with Ref. No. 0210)
171		6	*BOLT, Square Neck, Cup Head -(Included with Ref. No. 0210)
0220	707549	1	KIT, CLEANOUT BRUSH STICK -(Incl. Ref. Nos. 167 & 168)
167			*STICK, Cleanout -(Included with Ref. No. 0220)
168		1	*BASE, Cleanout Stick -(Included with Ref. No. 0220)





Decals Group

REF NO	PART NO	QTY	DESCRIPTION
0010	770374	1	KIT-DECAL, Briggs 1024MD -(Incl. Ref. No. 301, 302, 303, 304, 308, 309, 312, 313, 314)
301	1751429YP	1	DECAL, Auger Control
302	1751430YP	1	DECAL, Traction Control
303	707463	1	DECAL
304	1737865YP	1	DECAL, Danger Chute Warning, FR/ENG
308		1	DECAL, Auger Housing, 1024MD
309	1737866YP	1	DECAL, Danger Foot, FR/ENG
312		1	*DECAL, 1-5 Transmission Speed Control
313		1	*DECAL, Free Hand Operation
314		1	*DECAL, Chute Rotation



REF NO	PART NO	QTY	DESCRIPTION
0330	707503	1	KIT, Chute Rotation -(Incl. Ref. Nos. 1, 2, 3, 4, 5, 6 & 61)
1		1	*COVER, Lever Knob, Chute Rotater -(Included with Ref. No. 0330)
2		1	*C-Clip, Shaft -(Included with Ref. No. 0330)
3		1	*KNOB, Lever, Chute Rotater -(Included with Ref. No. 0330)
4		2	*WASHER, Flat -(Included with Ref. No. 0330)
5		1	*LEVER, Chute Rotater -(Included with Ref. No. 0330)
6		1	*SLEEVE, Rubber -(Included with Ref. No. 0330)
61		1	*SLEEVE, Damping, Chute Rotater Lever -(Included with Ref. No. 0330)
0340	707502	1	KIT, Chute Knob -(Incl. Ref. Nos. 1, 2, 3 & 4)
1		1	*COVER, Lever Knob, Chute Rotater -(Included with Ref. No. 0340)
2		1	*C-CLIP, Shaft -(Included with Ref. No. 0340)
3		1	*KNOB, Lever, Chute Rotater -(Included with Ref. No. 0340)
4		20	*WASHER, Flat -(Included with Ref. No. 0340)
0380	707570	1	KIT, Chute Guard -(Incl. Ref. Nos. 15, 43, 202 & 203)(CE/Export Only)
15	<u> </u>	2	*SCREW, Hex-Head -(Included with Ref. No. 0380)(CE/Export Only)
43		2	*Lock Nut, Hex Head, non-metal -(Included with Ref. No. 0380)(CE/Export Only)
202		1	*Chute Guard -(Included with Ref. No. 0380)(CE/Export Only)
203		1	*Spring -(Included with Ref. No. 0380)(CE/Export ONly)
0390	707747	1	KIT, Chute Assembly -(Domestic Only) (Incl. Ref. Nos. 4, 16, 43, 45, 85, 86, 87, 88, 89, 90, 91 & 92)
0390	707748	1	KIT, Chute Assembly -(CE/Export Only) (Incl. Ref. Nos. 4, 16, 43, 45, 85, 86, 87, 88, 89, 90, 91 & 92)
16		2	*WASHER, Flat -(Included with Ref. No. 0390)
43		2	*NUT, Hex Head Lock, Non-metal -(Included with Ref. No. 0390)
45		1	*SCREW, Non-standard -(Included with Ref. No. 0390)
85		1	*SPRING, Tensioned, Chute Deflector -(Included with Ref. No. 0390)
86		1	*DEFLECTOR, Chute -(Included with Ref. No. 0390)
87		1	*PAD, Chute Rubber -(Included with Ref. No. 0390)
88		2	*SCREW, Hex Head -(Included with Ref. No. 0390)
89		1	*NUT, Hex Head Lock, Non-metal -(Included with Ref. No. 0390)
90		1	*CHUTE -(Included with Ref. No. 0390)
91		2	*RIVET, Core -(Included with Ref. No. 0390)

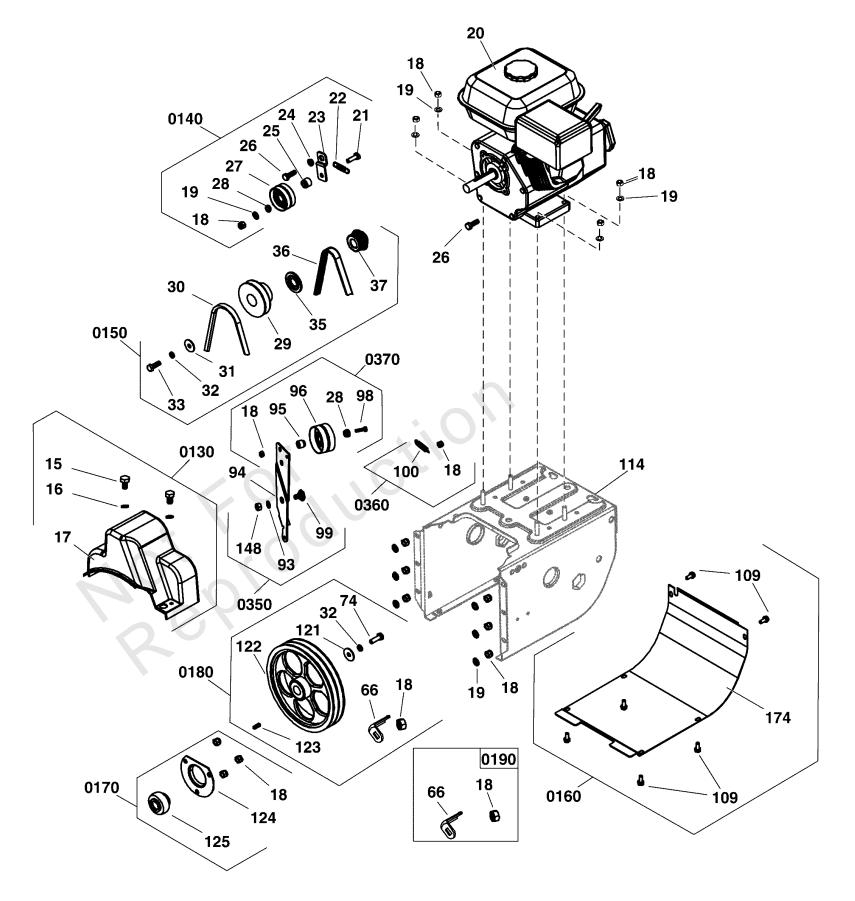
REF NO	PART NO	QTY	DESCRIPTION
92		1	*RING, Chute -(Included with Ref. No. 0390)
304	1737865YP	1	DECAL, Danger Chute Warning, FR/ENG -(Included with Ref. No. 0390)
304	1727207SM	1	DECAL, Chute Warning, Export -(Included with Ref. No. 0390)
0400	707563	1	KIT, Spring, Chute -(Incl. Ref. Nos. 16, 43, 45 & 85)
16		2	*WASHER, Flat -(Included with Ref. No. 0400)
43		1	*NUT, Hex Head Lock, Non-metal -(Included with Ref. No. 0400)
45		1	*SCREW, Non-standard -(Included with Ref. No. 0400)
85		1	*SPRING, Tensioned, Chute Deflector -(Included with Ref. No. 0400)
0410	707543	1	KIT, Worm Gear Hardware, Chute -(Incl. Ref. Nos. 49, 126, 130, 132 & 133)
49		1	*SPRING, Splitpin -(Included with Ref. No. 0410)
130		1	*BRACKET, Worm -(Included with Ref. No. 0410)
126		2	*NUT -(Included with Ref. No. 0410)
132		2	*BOLT -(Included with Ref. No. 0410)
133	×	1	*WORM, Turning -(Included with Ref. No. 0410)
0420	707544	1	KIT, Cover, Chute Rotation -(Incl. Ref. Nos. 126, 127, 129 & 131)
126		4	*NUT -(Included with Ref. No. 0420)
127		1	*HEAD, Chute Rotation -(Included with Ref. No. 0420)
129		1	*SELF-LOCK, Assembly, Chute Deflector -(Included with Ref. No. 0420)
131		1	*SCREW, Hex Head -(Included with Ref. No. 0420)
0430	707545	1	KIT, Bracket, Chute Rotation -(Incl. Ref. Nos. 18, 19, 42 & 128)
18		2	*NUT, Hex Head Lock, Non-metal -(Included with Ref. No. 0430)
19		2	*WASHER, Flat -(Included with Ref. No. 0430)
42		2	*BOLT, Square Neck, Cup Head -(Included with Ref. No. 0430)
128		1	*BRACKET, Chute Rotatation -(Included with Ref. No. 0430)
0440	771894	1	KIT, Chute Rotation Rod -(Incl. Ref. Nos. 47, 48, 49, 50, 51 62, 63 & 64)
47		1	*ROD, Hex, Chute Rotation -(Included with Ref. No. 0440)
48		2	*JOINT, Cardan -(Included with Ref. No. 0440)
49		4	*SPRING, Splitpin -(Included with Ref. No. 0440)
50		1	*ROD, Rotation, Chute -(Included with Ref. No. 0440)
51		1	*ROD, Rotation, Chute -(Included with Ref. No. 0440)

REF NO	PART NO	QTY	DESCRIPTION
62		1	*C-CLIP, Shaft -(Included with Ref. No. 0440)
63		1	*WASHER, Flat -(Included with Ref. No. 0440)
64		2	*SCREW, Hex Head -(Included with Ref. No. 0440)
65		1	*SEAT, Bevel Gear
0450	707524	1	KIT, Cardan Joint -(Incl. Ref. Nos. 48 & 49)
48		1	*JOINT, Cardan -(Included with Ref. No. 0450)
49		2	*SPRING, Splitpin -(Included with Ref. No. 0450)
0580	707516	1	KIT, Cable-Chute Deflector -(Incl. Ref. Nos. 38 & 73)
38		1	*HOOK, Cable -(Included with Ref. No. 0580)
73		1	*CABLE, Chute Deflector -(Included with Ref. No. 0580)
0690	709757	1	KIT, Bracket, Chute Rotation Hardware -(Incl. Ref. Nos. 18, 19 & 42)
18		1	*NUT, Hex Head Lock, Non-metal -(Included with Ref. No. 0690)
19		1	*WASHER, Flat -(Included with Ref. No. 0690)
42		1	*BOLT, Square Neck, Cup Head -(Included with Ref. No. 0690)
0700	84002905	1	KIT, Hardware, Chute Rotation -(Incl. Ref. Nos. 91, 92)
91		2	RIVET, 4 X 13
92		1	ADAPTER, Chute Ring

Engine & Frame Group (1696615engine)

Note: Unless noted otherwise, use the standard torque specifications

Mfg. No: 1696614-00



Engine & Frame Group (1696615engine)

REF NO	PART NO	QTY	DESCRIPTION
18		4	*NUT, Hex Head Lock, Non-metal
19		4	*WASHER, Flat
20	13D137-0023-F1	1	**ENGINE, 9.5 Gross TP Briggs & Stratton -(Engine Model: 13D137-0023-F1)
26		1	*SCREW, Hex Head
0130	707567	1	KIT, Belt Cover -(Incl. Ref. Nos. 15, 16 & 17)
15		2	*SCREW, Hex Head -(Included with Ref. No. 0130)
16		2	*WASHER, Flat -(Included with Ref. No. 0130)
17		1	*COVER, Belt -(Included with Ref. No. 0130)
0140	707568	1	KIT, Idler Pulley, Traction Drive -(Incl. Ref. Nos. 18, 19, 21, 22, 23, 24, 25, 26, 27 & 28)
18		1	*NUT, Hex Head Lock, Non-metal -(Included with Ref. No. 0140)
19		1	*WASHER, Flat -(Included with Ref. No. 0140)
21		1	*SCREW, Hex Head -(Included with Ref. No. 0140)
22		1	*SPRING -(Included with Ref. No. 0140)
23		10	*PLATE, Tensioning, Small -(Included with Ref. No. 0140)
24		1	*PAD, Tensioning Plate, Small -(Included with Ref. No. 0140)
25	$\sqrt{0}$	1	*PAD, Tensioning Wheel, Small -(Included with Ref. No. 0140)
26		1	*SCREW, Hex Head -(Included with Ref. No. 0140)
27	20	1	*WHEEL, Tensioning Assembly, Small -(Included with Ref. No. 0140)
28		1	*Washer -(Included with Ref. No. 0140)
30	707584	2	BELT, Auger Drive
36	707585	1	BELT, Traction Drive
0150	770141	1	KIT, Engine Pulley -(Incl. Ref. Nos. 29, 31, 32, 33, 35 & 37)
29		1	*PULLEY, Impeller Drive -(Included with Ref. No. 0150)
31		1	*WASHER, Flat -(Included with Ref. No. 0150)
32		1	*WASHER, Spring -(Included with Ref. No. 0150)
33		1	*SCREW, Hex Head -(Included with Ref. No. 0150)
35		1	*RING, Retainer, Synch-pulley -(Included with Ref. No. 0150)
37		1	*SYNCH-PULLEY -(Included with Ref. No. 0150)
0160	709537	1	KIT, Bottom Cover -(Incl. Ref. Nos. 109 & 174)
109		6	*SCREW, Hex Head -(Included with Ref. No. 0160)

Note** To verify your specific engine model, please reference the ID Tag located on your engine. See your local Briggs & Stratton distributor for parts and service. Note:* Not a serviceable part.

Engine & Frame Group (1696615engine)

REF NO	PART NO	QTY	DESCRIPTION
174		1	*COVER, Motor Box, Lower -(Included with Ref. No. 0160)
0170	707548	1	KIT, BEARING HARDWARE, AUGER PULLEY -(Incl. Ref. Nos. 18, 124 & 125)
18		3	*NUT, Hex Head Lock, Non-metal -(Included with Ref. No. 0170)
124		1	*COVER, Round Bottom -(Included with Ref. No. 0170)
125		1	*BEARING, Ball -(Included with Ref. No. 0170)
114		1	*BOX, Frame
0180	707743	1	KIT, Auger Pulley -(Incl. Ref. Nos. 18, 32, 66, 74, 121, 122 & 123)
18		1	*NUT, Hex Head Lock, Non-metal -(Included with Ref. No. 0180)
32		1	*WASHER, Spring -(Included with Ref. No. 0180)
66		1	*BAFFLE, Belt -(Included with Ref. No. 0180)
74		1	*SCREW, Hex Head -(Included with Ref. No. 0180)
121		1	*WASHER, Flat -(Included with Ref. No. 0180)
122			*PULLEY, Drive -(Included with Ref. No. 0180)
123		1	*KEY, Flat -(Included with Ref. No. 0180)
0190	707547	1	KIT, BELT GUIDE, AUGER -(Incl. Ref. Nos. 18 & 66)
18			*NUT, Hex Head Lock, Non-metal -(Included with Ref. No. 0190)
66	00	1	*BAFFLE, Belt -(Included with Ref. No. 0190)
0350	707565	1	KIT-HARDWARE, IDLER BRACKET -(Incl. Ref. Nos. 93, 99 & 148)
93		1	*WASHER, Flat -(Included with Ref. No. 0350)
99		1	*SCREW, Hex Head -(Included with Ref. No. 0350)
148		1	*NUT, Hex Head Lock, Non-metal -(Included with Ref. No. 0350)
94	770804	1	IDLER, Auger
0360	707654	1	KIT, Spring, Idler Pulley -(Incl. Ref. Nos.18 & 100)
18		1	*NUT, Hex Head Lock, Non-metal -(Included with Ref. No. 0360)
100		1	*SPRING -(Included with Ref. No. 0360)
0370	707566	1	KIT-IDLER PULLEY, TENSION PLATE -(Incl. Ref. Nos. 18, 28, 95, 96 & 98)
18		1	*NUT, Hex Head Lock, Non-metal -(Included with Ref. No. 0370)
28		1	*WASHER -(Included with Ref. No. 0370)
95		1	*SLEEVE, Washer -(Included with Ref. No. 0370)

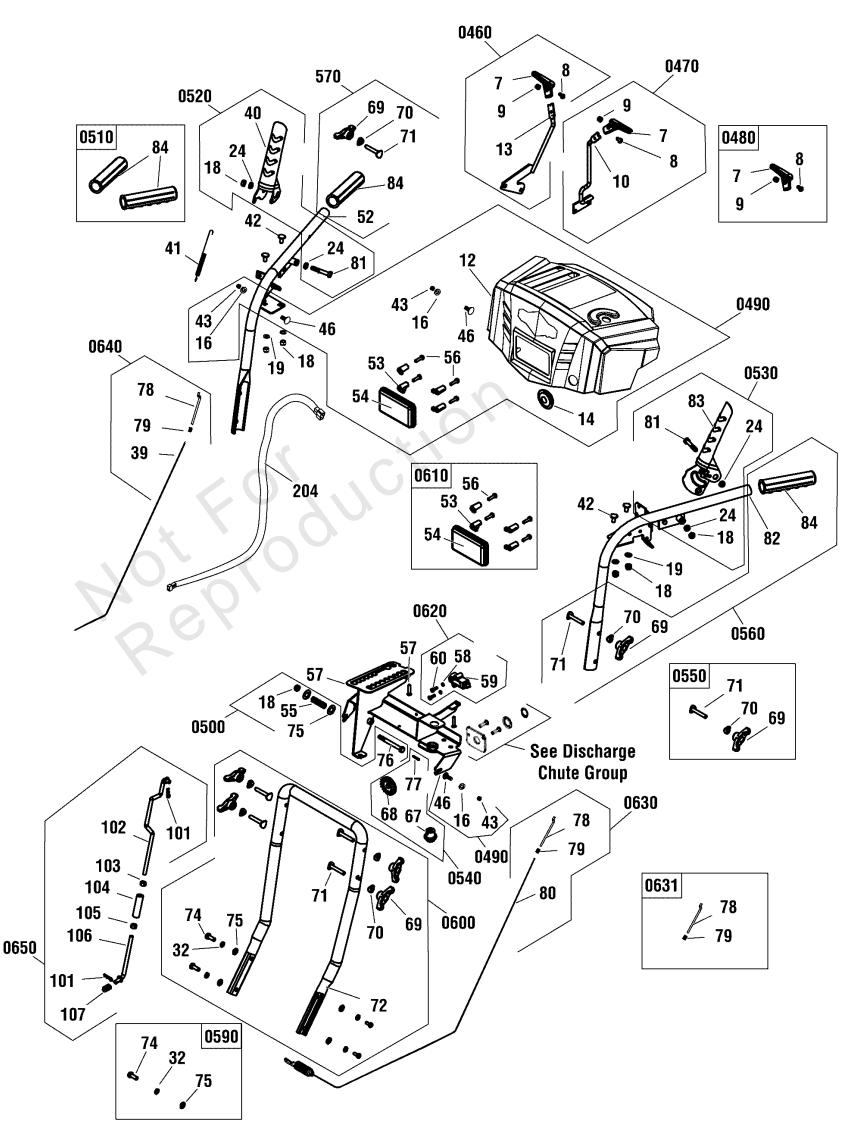
Note** To verify your specific engine model, please reference the ID Tag located on your engine. See your local Briggs & Stratton distributor for parts and service. Note:* Not a serviceable part.

Engine & Frame Group (1696615engine)

REF NO	PART NO	QTY	DESCRIPTION
96		1	*WHEEL, Large Tensioning -(Included with Ref. No. 0370)
98		1	*SCREW, Hex Head -(Included with Ref. No. 0370)
	6219MA	1	CORD, Electric, 10FT. 110V -(Not Illustrated)

Not Foduction Reproduction

Note** To verify your specific engine model, please reference the ID Tag located on your engine. See your local Briggs & Stratton distributor for parts and service. Note:* Not a serviceable part.



Handles & Controls Group (1696614handle)

REF NO	PART NO	QTY	DESCRIPTION
0460	707506	1	KIT, Lever, Speed -(Incl. Ref. Nos. 7, 8, 9 & 13)
7		1	*KNOB -(Refer to Note: *) (Included with Ref. No. 0460)
8		1	*BOLT, Phillips Head -(Refer to Note: *) (Included with Ref. No. 0460)
9		1	*NUT, Hex Head Lock, Non-metal -(Refer to Note: *) (Included with Ref. No. 0460)
13		1	*LEVER, Control, Drive Speed -(Refer to Note: *) (Included with Ref. No. 0460)
0470	707505	1	KIT, Lever, Discharge Chute -(Incl. Ref. Nos. 7, 8, 9 & 10)
7		1	*KNOB -(Refer to Note: *) (Included with Ref. No. 0470)
8		1	*BOLT, Phillips Head -(Refer to Note: *)(Included with Ref. No. 0470)
9		1	*NUT, Hex Head Lock, Non-metal -(Refer to Note: *) (Included with Ref. No. 0470)
10		1	*LEVER, Control, Discharge Chute -(Refer to Note: *)(Included with Ref. No. 0470)
0480	707504	1	KIT, Knob, Lever -(Incl. Ref. Nos. 7, 8 & 9)
7		1	*KNOB -(Refer to Note: *) (Included with Ref. No. 0480)
8		1	*BOLT, Phillips Head -(Refer to Note: *)(Included with Ref. No. 0480)
9		1	*NUT, Hex Head Lock, Non-metal -(Refer to Note: *) (Included with Ref. No. 0480)
0490	707750	1	KIT, Dash -(Incl. Ref. Nos. 12, 14, 16, 43, 46, 53, 54, 56, 301, 302, 312, 313 & 314)
12			*PANEL, Dash -(Refer to Note: *)(Included with Ref. No. 0490)
14		1	*SLEEVE, Rubber -(Refer to Note: *)(Included with Ref. No. 0490)
16		2	*WASHER, Flat -(Refer to Note: *)(Included with Ref. No. 0490)
43		2	*NUT, Hex Head Lock, Non-metal -(Refer to Note: *)(Included with Ref. No. 0490)
46		2	*BOLT, Square Neck, Cup Head -(Refer to Note: *)(Included with Ref. No. 0490)
53		4	*BUCKLE, Lamp -(Refer to Note: *)(Included with Ref. No. 0490)
54		1	*LAMP -(Refer to Note: *)(Included with Ref. No. 0490)
56		6	*BOLT, Phillips Head -(Refer to Note: *)(Included with Ref. No. 0490)
301	1751429YP	1	DECAL, Auger Control -(Included with Ref. No. 0490)
302	1751430YP	1	DECAL, Traction Control -(Included with Ref. No. 0490)
312		1	*DECAL, 1-6 Transmission Speed Control -(Refer to Note: *) (Included with Ref. No. 0490)
313		1	*DECAL, Free Hand Operation -(Refer to Note: *) (Included with Ref. No. 0490)
314		1	*DECAL, Chute Rotation -(Refer to Note: *) (Included with Ref. No. 0490)

Footnotes:

Note:* Not a serviceable part.

Handles & Controls Group (1696614handle)

REF NO	PART NO	QTY	DESCRIPTION
0500	707507	1	KIT, Hardware, Speed & Discharge -(Incl. Ref. Nos. 18, 55, 75 & 76)
18		1	*NUT, Hex Head Lock, Non-metal -(Refer to Note: *)(Included with Ref. No. 0500)
55		1	*SPRING -(Refer to Note: *)(Included with Ref. No. 0500)
75		2	*WASHER, Flat -(Refer to Note: *)(Included with Ref. No. 0500)
76		1	*SCREW, Hex Head -(Refer to Note: *)(Included with Ref. No. 0500)
0510	707512	1	KIT, Grip, Handle -(Incl. Qty. 2 Ref. No. 84)
84		2	Grip -(Refer to Note: *) (Included with Ref. No. 0510)
0520	707509	1	KIT, Right Hand Lever, Traction Drive -(Incl. Ref. Nos. 18, 24, 40 & 81)
18		2	*NUT, Hex Head Lock, Non-metal -(Refer to Note: *) (Included with Ref. No. 0520)
24		1	*PAD, Small Tensioning Plate -(Refer to Note: *) (Included with Ref. No. 0520)
40		1	*LEVER, Traction Drive Engagement Lever -(Refer to Note: *) (Included with Ref. No. 0520)
81		1	*SCREW, Hex Head -(Refer to Note: *) (Included with Ref. No. 0520)
0530	707508	1	KIT, Left Hand Lever, Auger Drive -(Incl. Ref. Nos. 18, 24, 81 & 83)
18	×	1	*NUT, Hex Head Lock, Non-metal -(Refer to Note: *) (Included with Ref. No. 0530)
24	07	2	*PAD, Small Tensioning Plate -(Refer to Note: *) (Included with Ref. No. 0530)
81		1	*SCREW, Hex Head -(Refer to Note: *) (Included with Ref. No. 0530)
83		1	*LEVER, Auger Engagement -(Refer to Note: *) (Included with Ref. No. 0530)
0540	707510	1	KIT, Bevel Gear, Chute Rotation -(Incl. Ref. Nos. 68, 68 & 77)
67		1	*GEAR, Bevel -(Refer to Note: *) (Included with Ref. No. 0540)
68		1	*GEAR, Bevel, Turning -(Refer to Note: *) (Included with Ref. No. 0540)
77		1	*PIN, Spring -(Refer to Note: *) (Included with Ref. No. 0540)
0550	707513	1	KIT, Wing Knob, Handle -(Incl. Ref. Nos. 69, 70 & 71)
69		2	*KNOB, Handle -(Refer to Note: *) (Included with Ref. No. 0550)
70		2	*WASHER -(Refer to Note: *) (Included with Ref. No. 0550)
71		2	*BOLT -(Refer to Note: *) (Included with Ref. No. 0550)
0560	707514	1	KIT, Upper Handle, Left -(Incl. Ref. Nos. 69, 70, 71, 82 & 84)
69		2	*KNOB, Handle -(Refer to Note: *) (Included with Ref. No. 0560)
70		2	*WASHER -(Refer to Note: *) (Included with Ref. No. 0560)
			, , , , , , , , , , , , , , , , , , , ,

Note:* Not a serviceable part.

Handles & Controls Group (1696614handle)

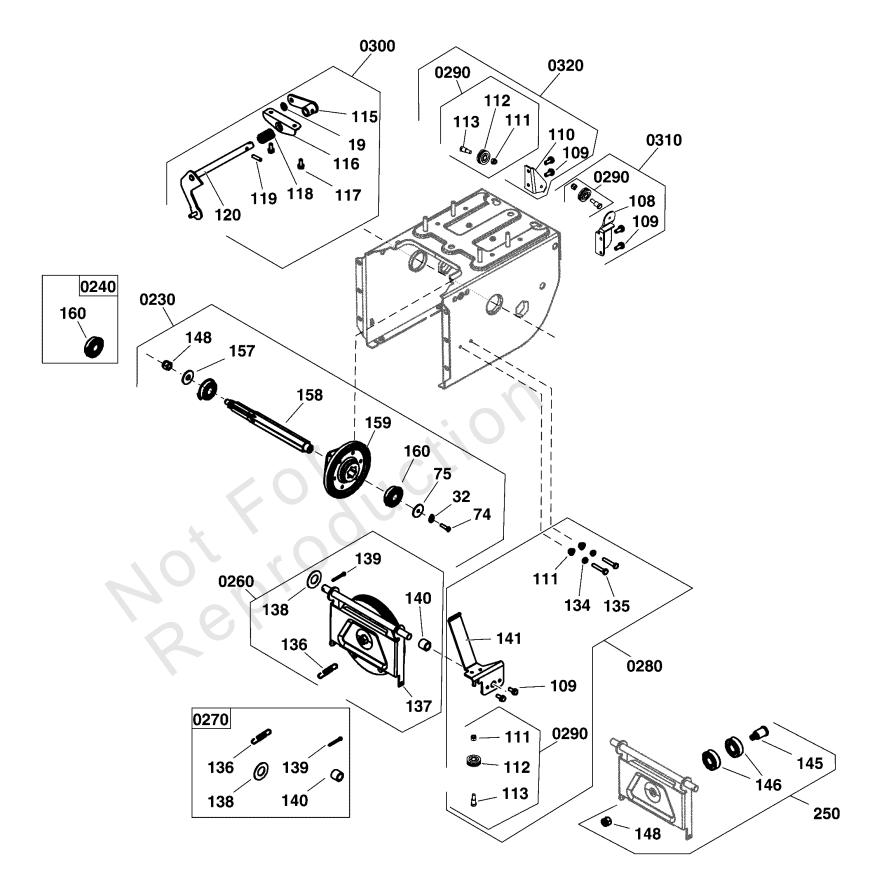
71 2 "BOLT 82 1 "FANDLE; Upper; Left -(Refer to Note: *) (Included with Ref. No. 0560) 84 1 "CRIP -(Refer to Note: *) (Included with Ref. No. 0560) 0570 707515 1 KIT, Upper Handle, Right -(Incl. Ref. Nos. 52, 69, 70, 71, & 84) 52 1 "HANDLE, Upper, Right -(Refer to Note: *) (Included with Ref. No. 0570) (Refer to Note: *) (Included with Ref. No. 0570) 69 2 "WASHER -(Refer to Note: *) (Included with Ref. No. 0570) (Refer to Note: *) (Included with Ref. No. 0570) 71 2 "WASHER -(Refer to Note: *) (Included with Ref. No. 0570) (Refer to Note: *) (Included with Ref. No. 0570) 74 2 "WASHER -(Incl. Ref. Nos. 32, 74 & 75) "WASHER -(Refer to Note: *) (Included with Ref. No. 0590) "WASHER -(Refer to Note: *) (Included with Ref. No. 0590) "WASHER -(Refer to Note: *) (Included with Ref. No. 0600) (Refer to Note: *) (Included with Ref. No. 0600) 73 4	REF NO	PART NO	QTY	DESCRIPTION
84 1 "GRIP 707515 1 KIT, Upper Handle, Right 707515 1 KIT, Upper Handle, Right 707617 1 "HANDLE, Upper, Right 707617 2 "KNOB, Handle 70 2 "KNOB, Handle 70 2 "KNOB, Handle 71 2 "WASHER 71 2 "BOLT 71 2 "BOLT 71 2 "BOLT 72 "CRefer to Note: *) (Included with Ref. No. 0570) 73 1 "GRIP 74 1 "GRIP 75 4 "WASHER 74 4 "SCREW, Hex Head 75 4 "SCREW, Hex Head 76 4 "SCREW To Note: *) (Included with Ref. No. 0590) 75 4 "SCREW To Note: *) (Included with Ref. No. 0590) 76 4 "SCREW To N	71		2	
-(Refer to Note:*) (Included with Ref. No. 0560) 0570 707515 1 KIT, Upper Handle, Right (Incl. Ref. Nos. 52, 69, 70, 71, & 84) 52 1 "HANDLE, Upper, Right -(Refer to Note: *) (Included with Ref. No. 0570) 69 2 "KNOB, Handle -(Refer to Note: *) (Included with Ref. No. 0570) 70 2 "WASHER -(Refer to Note: *) (Included with Ref. No. 0570) 71 2 "BOLT -(Refer to Note: *) (Included with Ref. No. 0570) 84 1 "GRIP -(Refer to Note: *) (Included with Ref. No. 0570) 84 1 "GRIP -(Refer to Note: *) (Included with Ref. No. 0570) 92 4 "KREP to Note: *) (Included with Ref. No. 0570) 93 4 "SCREW, Hex Head -(Incl. Ref. Nos. 32, 74 & 75) 74 4 "SCREW, Hex Head -(Incl. Refer to Note: *) (Included with Ref. No. 0590) 9600 707518 1 KIT, Lower Handle -(Incl. Refer to Note: *) (Included with Ref. No. 0600) 70 4 "KNOB, Handle -(Incl. Refer to Note: *) (Included with Ref. No. 0600) 9 4 "KNOB, Handle -(Refer to Note: *) (Included with Ref. No. 0600)	82		1	
	84		1	
69 2 *KNOB, Handle -(Refer to Note: *) (Included with Ref. No. 0570) 70 2 *WASHER -(Refer to Note: *) (Included with Ref. No. 0570) 71 2 *WASHER -(Refer to Note: *) (Included with Ref. No. 0570) 84 1 *GRIP -(Refer to Note: *) (Included with Ref. No. 0570) 84 1 *GRIP -(Refer to Note: *) (Included with Ref. No. 0570) 0590 707517 1 KIT, Lower Handle Hardware -(Refer to Note: *) (Included with Ref. No. 0570) 32 4 *CREFW Heat -(Incl. Ref. Nos. 32, 74 & 75) 74 4 *SCREW, Heat -(Refer to Note: *) (Included with Ref. No. 0590) 75 4 *WASHER, Flat -(Refer to Note: *) (Included with Ref. No. 0590) 7600 707518 1 KIT, Lower Handle -(Refer to Note: *) (Included with Ref. No. 0600) 76 4 *WASHER -(Refer to Note: *) (Included with Ref. No. 0600) 70 4 *KNOB, Handle -(Refer to Note: *) (Included with Ref. No. 0600) 71	0570	707515	1	
69 2 *KNOB, Handle -(Refer to Note: *) (Included with Ref. No. 0570) 70 2 *WASHER -(Refer to Note: *) (Included with Ref. No. 0570) 71 2 *BOLT -(Refer to Note: *) (Included with Ref. No. 0570) 84 1 *GRIP -(Refer to Note: *) (Included with Ref. No. 0570) 0590 707517 1 KIT, Lower Handle Hardware -(Refer to Note: *) (Included with Ref. No. 0570) 32 4 *WASHER -(Incl. Ref. Nos. 32, 74 & 75) 74 4 *SCREW, Hex Head -(Refer to Note: *) (Included with Ref. No. 0590) 75 4 *WASHER -(Incl. Ref. Nos. 32, 69, 70, 71, 72, 74 & 75) 32 4 *WASHER -(Refer to Note: *) (Included with Ref. No. 0500) 70 4 *KNOB, Handle -(Refer to Note: *) (Included with Ref. No. 0600) 71 4 *KNOB, Handle -(Refer to Note: *) (Included with Ref. No. 0600) 71 4 *KNOB, Handle -(Refer to Note: *) (Included with Ref. No. 0600) 72 4 *KNOB, Handle -(Refer to Note: *) (Included with Ref. No. 0600) 74 4	52		1	*HANDLE, Upper, Right -(Refer to Note: *) (Included with Ref. No. 0570)
70 2 *WASHER -(Refer to Note: *) (Included with Ref. No. 0570) 71 2 *BOLT -(Refer to Note: *) (Included with Ref. No. 0570) 84 1 *GRIP -(Refer to Note: *) (Included with Ref. No. 0570) 0590 707517 1 KIT, Lower Handle Hardware -(Refer to Note: *) (Included with Ref. No. 0570) 32 4 *WASHER -(Incl. Ref. Nos. 32, 74 & 75) 74 4 *SCREW, Hex Head -(Incl. Ref. Nos. 32, 74 & 75) 75 4 *SCREW, Hex Head -(Refer to Note: *) (Included with Ref. No. 0590) 0600 707518 1 KIT, Lower Handle -(Incl. Ref. Nos. 32, 69, 70, 71, 72, 74 & 75) 32 4 *WASHER -(Refer to Note: *) (Included with Ref. No. 0600) 69 4 *WASHER -(Refer to Note: *) (Included with Ref. No. 0600) 71 4 *WASHER -(Refer to Note: *) (Included with Ref. No. 0600) 72 4 *WASHER -(Refer to Note: *) (Included with Ref. No. 0600) 74 4 *BOLT -(Refer to Note: *) (Included with Ref. No. 0600) 74 1 *HANDLE, Lower -(Refer to Not	69		2	*KNOB, Handle
71 2 "BOLT -(Refer to Note: *) (Included with Ref. No. 0570) 84 1 "GRIP -(Refer to Note: *) (Included with Ref. No. 0570) 0590 707517 1 KIT, Lower Handle Hardware -(Refer to Note: *) (Included with Ref. No. 0570) 32 4 "WASHER -(Incl. Ref. Nos. 32, 74 & 75) 74 4 "SCREW, Hex Head -(Refer to Note: *) (Included with Ref. No. 0590) 75 4 "WASHER, Flat -(Refer to Note: *) (Included with Ref. No. 0590) 0600 707518 1 KIT, Lower Handle -(Incl. Ref. Nos. 32, 69, 70, 71, 72, 74 & 75) 32 4 "WASHER -(Refer to Note: *) (Included with Ref. No. 0600) 69 4 "WASHER -(Refer to Note: *) (Included with Ref. No. 0600) 71 4 "BOLT -(Refer to Note: *) (Included with Ref. No. 0600) 72 4 "BOLT -(Refer to Note: *) (Included with Ref. No. 0600) 74 4 "BOLT -(Refer to Note: *) (Included with Ref. No. 0600) 74 4 "BOLT -(Refer to Note: *) (Included with Ref. No. 0600) 75 4 "BOLT -(Refer to Note: *)	70		2	*WASHER
84 1 *GRIP -(Refer to Note: *) (Included with Ref. No. 0570) 0590 707517 1 KIT, Lower Handle Hardware -(Refer to Note: *) (Included with Ref. No. 0570) 32 4 *WASHER -(Incl. Ref. Nos. 32, 74 & 75) 74 4 *SCREW, Hex Head -(Refer to Note: *) (Included with Ref. No. 0590) 75 4 *SCREW, Hex Head -(Refer to Note: *) (Included with Ref. No. 0590) 0600 707518 1 KIT, Lower Handle -(Incl. Ref. Nos. 32, 69, 70, 71, 72, 74 & 75) 32 4 *WASHER -(Refer to Note: *) (Included with Ref. No. 0600) 69 4 *KNDB, Handle -(Refer to Note: *) (Included with Ref. No. 0600) 70 4 *WASHER -(Refer to Note: *) (Included with Ref. No. 0600) 71 4 *BOLT -(Refer to Note: *) (Included with Ref. No. 0600) 72 1 *HANDLE_Lower -(Refer to Note: *) (Included with Ref. No. 0600) 74 4 *SCREW, Hex Head -(Refer to Note: *) (Included with Ref. No. 0600) 74 4 *SCREW, Hex Head -(Refer to Note: *) (Included with Ref. No. 0600) 75 4 </td <td>71</td> <td></td> <td>2</td> <td>*BOLT</td>	71		2	*BOLT
0590 707517 1 KIT, Lower Handle Hardware -(Refer to Note: *) (Included with Ref. No. 0570) 32 4 *WASHER -(Incl. Ref. Nos. 32, 74 & 75) 74 4 *SCREW, Hex Head -(Refer to Note: *) (Included with Ref. No. 0590) 75 4 *SCREW, Hex Head -(Refer to Note: *) (Included with Ref. No. 0590) 0600 707518 1 KIT, Lower Handle -(Incl. Ref. Nos. 32, 69, 70, 71, 72, 74 & 75) 32 4 *KNOB, Handle -(Incl. Ref. Nos. 32, 69, 70, 71, 72, 74 & 75) 32 4 *KNOB, Handle -(Refer to Note: *) (Included with Ref. No. 0600) 69 4 *KNOB, Handle -(Refer to Note: *) (Included with Ref. No. 0600) 70 4 *BOLT -(Refer to Note: *) (Included with Ref. No. 0600) 71 4 *BOLT -(Refer to Note: *) (Included with Ref. No. 0600) 72 1 *HANDLE, Lower -(Refer to Note: *) (Included with Ref. No. 0600) 74 4 *SCREW, Hex Head -(Refer to Note: *) (Included with Ref. No. 0600) 74 4 *SCREW, Hex Head -(Refer to Note: *) (Included with Ref. No. 0600) 75 <	84		1	*GRIP
32 4 *WASHER -(Incl. Ref. Nos. 32, 74 & 75) 74 4 *SCREW, Hex Head -(Refer to Note: *) (Included with Ref. No. 0590) 75 4 *WASHER, Flat -(Refer to Note: *) (Included with Ref. No. 0590) 0600 707518 1 KIT, Lower Handle -(Incl. Ref. Nos. 32, 69, 70, 71, 72, 74 & 75) 32 4 *WASHER -(Refer to Note: *) (Included with Ref. No. 0600) 69 4 *WASHER -(Refer to Note: *) (Included with Ref. No. 0600) 70 4 *WASHER -(Refer to Note: *) (Included with Ref. No. 0600) 70 4 *WASHER -(Refer to Note: *) (Included with Ref. No. 0600) 71 4 *WASHER -(Refer to Note: *) (Included with Ref. No. 0600) 72 1 *HANDLE, Lower -(Refer to Note: *) (Included with Ref. No. 0600) 74 4 *SCREW, Hex Head -(Refer to Note: *) (Included with Ref. No. 0600) 75 4 *WASHER, Flat -(Refer to Note: *) (Included with Ref. No. 0600) 75 4 *WASHER, Flat -(Refer to Note: *) (Included with Ref. No. 0610) 761 SUCKLE, Lamp -(Refer to Note: *) (Incl	0590	707517	1	KIT, Lower Handle Hardware
74 4 *SCREW, Hex Head -(Refer to Note: *) (Included with Ref. No. 0590) 75 4 *WASHER, Flat -(Refer to Note: *) (Included with Ref. No. 0590) 0600 707518 1 KIT, Lower Handle -(Incl. Ref. Nos. 32, 69, 70, 71, 72, 74 & 75) 32 4 *WASHER -(Refer to Note: *) (Included with Ref. No. 0600) 69 4 *WASHER -(Refer to Note: *) (Included with Ref. No. 0600) 70 4 *WASHER -(Refer to Note: *) (Included with Ref. No. 0600) 71 4 *BOLT -(Refer to Note: *) (Included with Ref. No. 0600) 72 1 *HANDLE, Lower -(Refer to Note: *) (Included with Ref. No. 0600) 74 4 *SCREW, Hex Head -(Refer to Note: *) (Included with Ref. No. 0600) 75 4 *SCREW, Hex Head -(Refer to Note: *) (Included with Ref. No. 0600) 75 4 *SCREW, Hex Head -(Refer to Note: *) (Included with Ref. No. 0600) 7610 707519 1 KIT, Headlight -(Incl. Ref. Nos. 32, 69, 70, 71, 72, 74 & 75) 53 4 *BUCKLE, Lamp -(Refer to Note: *) (Included with Ref. No. 0610) 56	32		4	*WASHER
75 4 *WASHER, Flat -(Refer to Note: *) (Included with Ref. No. 0590) 0600 707518 1 KIT, Lower Handle -(Incl. Ref. Nos. 32, 69, 70, 71, 72, 74 & 75) 32 4 *WASHER -(Refer to Note: *) (Included with Ref. No. 0600) 69 4 *KNOB, Handle -(Refer to Note: *) (Included with Ref. No. 0600) 70 4 *WASHER -(Refer to Note: *) (Included with Ref. No. 0600) 71 4 *WASHER -(Refer to Note: *) (Included with Ref. No. 0600) 71 4 *BOLT -(Refer to Note: *) (Included with Ref. No. 0600) 72 1 *HANDLE, Lower -(Refer to Note: *) (Included with Ref. No. 0600) 74 4 *SCREW, Hex Head -(Refer to Note: *) (Included with Ref. No. 0600) 75 4 *SCREW, Hex Head -(Refer to Note: *) (Included with Ref. No. 0600) 75 4 *BUCKLE, Lamp -(Refer to Note: *) (Included with Ref. No. 0610) 74 4 *BUCKLE, Lamp -(Refer to Note: *) (Included with Ref. No. 0610) 74 4 *BUCKLE, Lamp -(Refer to Note: *) (Included with Ref. No. 0610) 74	74		4	*SCREW, Hex Head
0600 707518 1 KIT, Lower Handle -(Incl. Ref. Nos. 32, 69, 70, 71, 72, 74 & 75) 32 4 *WASHER -(Refer to Note: *) (Included with Ref. No. 0600) 69 4 *KNOB, Handle -(Refer to Note: *) (Included with Ref. No. 0600) 70 4 *WASHER -(Refer to Note: *) (Included with Ref. No. 0600) 70 4 *BOLT -(Refer to Note: *) (Included with Ref. No. 0600) 71 4 *BOLT -(Refer to Note: *) (Included with Ref. No. 0600) 72 1 *HANDLE, Lower -(Refer to Note: *) (Included with Ref. No. 0600) 74 4 *SCREW, Hex Head -(Refer to Note: *) (Included with Ref. No. 0600) 75 4 *WASHER, Flat -(Refer to Note: *) (Included with Ref. No. 0600) 0610 707519 1 KIT, Headlight -(Incl. Ref. Nos. 32, 69, 70, 71, 72, 74 & 75) 53 4 *BUCKLE, Lamp -(Refer to Note: *) (Included with Ref. No. 0610) 54 1 *LAMP -(Refer to Note: *) (Included with Ref. No. 0610) 56 4 *BOLT, Phillips Head -(Refer to Note: *) (Included with Ref. No. 0610) 41 707877	75		4	*WASHER, Flat
32	0600	707518	1	KIT, Lower Handle
69 4 *KNOB, Handle -(Refer to Note: *) (Included with Ref. No. 0600) 70 4 *WASHER -(Refer to Note: *) (Included with Ref. No. 0600) 71 4 *BOLT -(Refer to Note: *) (Included with Ref. No. 0600) 72 1 *HANDLE, Lower -(Refer to Note: *) (Included with Ref. No. 0600) 74 4 *SCREW, Hex Head -(Refer to Note: *) (Included with Ref. No. 0600) 75 4 *SCREW, Hex Head -(Refer to Note: *) (Included with Ref. No. 0600) 75 4 *WASHER, Flat -(Refer to Note: *) (Included with Ref. No. 0600) 7610 707519 1 KIT, Headlight -(Incl. Ref. Nos. 32, 69, 70, 71, 72, 74 & 75) 53 4 *BUCKLE, Lamp -(Refer to Note: *) (Included with Ref. No. 0610) 54 1 *LAMP -(Refer to Note: *) (Included with Ref. No. 0610) 56 4 *BOLT, Phillips Head -(Refer to Note: *) (Included with Ref. No. 0610) 56 4 *DRING, Handle 1 0620 707521 1 SPRING, Handle 1 0620 707521 1 KIT, Free Hand Control	32	<0'	4	*WASHER
70 4 *WASHER -(Refer to Note: *) (Included with Ref. No. 0600) 71 4 *BOLT -(Refer to Note: *) (Included with Ref. No. 0600) 72 1 *HANDLE, Lower -(Refer to Note: *) (Included with Ref. No. 0600) 74 4 *SCREW, Hex Head -(Refer to Note: *) (Included with Ref. No. 0600) 75 4 *SCREW, Hex Head -(Refer to Note: *) (Included with Ref. No. 0600) 0610 707519 1 KIT, Headlight -(Incl. Ref. Nos. 32, 69, 70, 71, 72, 74 & 75) 53 4 *BUCKLE, Lamp -(Refer to Note: *) (Included with Ref. No. 0610) 54 1 *LAMP -(Refer to Note: *) (Included with Ref. No. 0610) 56 4 *BOLT, Phillips Head -(Refer to Note: *) (Included with Ref. No. 0610) 56 4 *BOLT, Phillips Head -(Refer to Note: *) (Included with Ref. No. 0610) 56 4 *BOLT, Phillips Head -(Refer to Note: *) (Included with Ref. No. 0610) 58 2 *WASHER, Spring	69		4	*KNOB, Handle
71 4 *BOLT -(Refer to Note: *) (Included with Ref. No. 0600) 72 1 *HANDLE, Lower -(Refer to Note: *) (Included with Ref. No. 0600) 74 4 *SCREW, Hex Head -(Refer to Note: *) (Included with Ref. No. 0600) 75 4 *WASHER, Flat -(Refer to Note: *) (Included with Ref. No. 0600) 0610 707519 1 KIT, Headlight -(Incl. Ref. Nos. 32, 69, 70, 71, 72, 74 & 75) 53 4 *BUCKLE, Lamp -(Refer to Note: *) (Included with Ref. No. 0610) 54 1 *LAMP -(Refer to Note: *) (Included with Ref. No. 0610) 56 4 *BOLT, Phillips Head -(Refer to Note: *) (Included with Ref. No. 0610) 41 707877 1 SPRING, Handle 0620 707521 1 KIT, Free Hand Control Assembly -(Incl. Ref. Nos. 58, 59 & 60) 58 2 *WASHER, Spring	70	20	4	*WASHER
72 1 *HANDLE, Lower -(Refer to Note: *) (Included with Ref. No. 0600) 74 4 *SCREW, Hex Head -(Refer to Note: *) (Included with Ref. No. 0600) 75 4 *WASHER, Flat -(Refer to Note: *) (Included with Ref. No. 0600) 0610 707519 1 KIT, Headlight -(Incl. Ref. Nos. 32, 69, 70, 71, 72, 74 & 75) 53 4 *BUCKLE, Lamp -(Refer to Note: *) (Included with Ref. No. 0610) 54 1 *LAMP -(Refer to Note: *) (Included with Ref. No. 0610) 56 4 *BOLT, Phillips Head -(Refer to Note: *) (Included with Ref. No. 0610) 41 707877 1 SPRING, Handle 0620 707521 1 KIT, Free Hand Control Assembly -(Incl. Ref. Nos. 58, 59 & 60) 58 2 *WASHER, Spring	71		4	*BOLT
74 4 *SCREW, Hex Head -(Refer to Note: *) (Included with Ref. No. 0600) 75 4 *WASHER, Flat -(Refer to Note: *) (Included with Ref. No. 0600) 0610 707519 1 KIT, Headlight -(Incl. Ref. Nos. 32, 69, 70, 71, 72, 74 & 75) 53 4 *BUCKLE, Lamp -(Refer to Note: *) (Included with Ref. No. 0610) 54 1 *LAMP -(Refer to Note: *) (Included with Ref. No. 0610) 56 4 *BOLT, Phillips Head -(Refer to Note: *) (Included with Ref. No. 0610) 41 707877 1 SPRING, Handle 0620 707521 1 KIT, Free Hand Control Assembly -(Incl. Ref. Nos. 58, 59 & 60) 58 2 *WASHER, Spring	72		1	*HANDLE, Lower
75 4 *WASHER, Flat -(Refer to Note: *) (Included with Ref. No. 0600) 0610 707519 1 KIT, Headlight -(Incl. Ref. Nos. 32, 69, 70, 71, 72, 74 & 75) 53 4 *BUCKLE, Lamp -(Refer to Note: *) (Included with Ref. No. 0610) 54 1 *LAMP -(Refer to Note: *) (Included with Ref. No. 0610) 56 4 *BOLT, Phillips Head -(Refer to Note: *) (Included with Ref. No. 0610) 41 707877 1 SPRING, Handle 0620 707521 1 KIT, Free Hand Control Assembly -(Incl. Ref. Nos. 58, 59 & 60) 58 2 *WASHER, Spring	74		4	*SCREW, Hex Head
0610 707519 1 KIT, Headlight -(Incl. Ref. Nos. 32, 69, 70, 71, 72, 74 & 75) 53 4 *BUCKLE, Lamp -(Refer to Note: *) (Included with Ref. No. 0610) 54 1 *LAMP -(Refer to Note: *) (Included with Ref. No. 0610) 56 4 *BOLT, Phillips Head -(Refer to Note: *) (Included with Ref. No. 0610) 56 4 *BOLT, Phillips Head -(Refer to Note: *) (Included with Ref. No. 0610) 41 707877 1 SPRING, Handle 0620 707521 1 KIT, Free Hand Control Assembly -(Incl. Ref. Nos. 58, 59 & 60) 58 2 *WASHER, Spring	75		4	*WASHER, Flat
53 4 *BUCKLE, Lamp -(Refer to Note: *) (Included with Ref. No. 0610) 54 1 *LAMP -(Refer to Note: *) (Included with Ref. No. 0610) 56 4 *BOLT, Phillips Head -(Refer to Note: *) (Included with Ref. No. 0610) 41 707877 1 SPRING, Handle 0620 707521 1 KIT, Free Hand Control Assembly -(Incl. Ref. Nos. 58, 59 & 60) 58 2 *WASHER, Spring	0610	707519	1	KIT, Headlight
54 1 *LAMP -(Refer to Note: *) (Included with Ref. No. 0610) 56 4 *BOLT, Phillips Head -(Refer to Note: *) (Included with Ref. No. 0610) 41 707877 1 SPRING, Handle 0620 707521 1 KIT, Free Hand Control Assembly -(Incl. Ref. Nos. 58, 59 & 60) 58 2 *WASHER, Spring	53		4	*BUCKLE, Lamp
56 4 *BOLT, Phillips Head -(Refer to Note: *) (Included with Ref. No. 0610) 41 707877 1 SPRING, Handle 0620 707521 1 KIT, Free Hand Control Assembly -(Incl. Ref. Nos. 58, 59 & 60) 58 2 *WASHER, Spring	54		1	*LAMP
41 707877 1 SPRING, Handle 0620 707521 1 KIT, Free Hand Control Assembly -(Incl. Ref. Nos. 58, 59 & 60) 58 2 *WASHER, Spring	56		4	*BOLT, Phillips Head
-(Incl. Ref. Nos. 58, 59 & 60) 58 2 *WASHER, Spring	41	707877	1	
	0620	707521	1	
	58		2	*WASHER, Spring -(Refer to Note: *) (Included with Ref. No. 0620)

Note:* Not a serviceable part.

Handles & Controls Group (1696614handle)

REF NO	PART NO	QTY	DESCRIPTION
59		1	*SELF-LOCK, Assembly -(Refer to Note: *) (Included with Ref. No. 0620)
60		2	*SCREW, Hex Head -(Refer to Note: *)(Included with Ref. No. 0620)
0630	707760	1	KIT, Cable, Auger Drive -(Incl. Ref. Nos. 78, 79 & 80)
78		1	*ROD, Steel -(Refer to Note: *) (Included with Ref. No. 0630)
79		1	*NUT, Copper -(Refer to Note: *)(Included with Ref. No. 0630)
80		1	*CABLE, Auger -(Refer to Note: *) (Included with Ref. No. 0630)
0631	709758	1	KIT, Cable, Hardware -(Incl. Ref. Nos. 78 & 79)
78		1	*ROD, Steel -(Refer to Note: *) (Included with Ref. No. 0631)
79		1	*NUT, Copper -(Refer to Note: *) (Included with Ref. No. 0631)
0640	707761	1	KIT, Cable, Traction Drive -(Incl. Ref. Nos. 39, 78 & 79)
39		1	*ROD, Steel -(Refer to Note: *) (Included with Ref. No. 0640)
78		1	*ROD, Steel -(Refer to Note: *) (Included with Ref. No. 0640)
79			*NUT, Copper -(Refer to Note: *) (Included with Ref. No. 0640)
0650	707526	1	KIT, Traction Drive Rod -(Incl. Ref. Nos. 101, 102, 103, 104, 105, 106 & 107)
101	$\overline{0}$	2	PIN, Hair, Cotter -(Refer to Note: *) (Included with Ref. No. 0650)
102		01	ROD, Speed Select, Upper -(Refer to Note: *) (Included with Ref. No. 0650)
103		1	NUT, Hex, M8 -(Refer to Note: *) (Included with Ref. No. 0650)
104		1	SLEEVE, Adjustment, M8 -(Refer to Note: *) (Included with Ref. No. 0650)
105		1	NUT, Hex, M8 -(Refer to Note: *) (Included with Ref. No. 0650)
106		1	ROD, Speed Select, Lower -(Refer to Note: *) (Included with Ref. No. 0650)
107		1	SPRING, Speed Select -(Refer to Note: *) (Included with Ref. No. 0650)
108		2	WASHER, Flat, 8 X 16 X 1.2 -(Refer to Note: *) (Included with Ref. No. 0650)
57		1	*PANEL, Steel
18		4	*NUT, Hex Head Lock, Non-metal
19		4	*WASHER, Flat
42		4	*BOLT, Square Neck Cup Head
204	707637	1	HARNESS, Wiring

Transaxle Drive Group

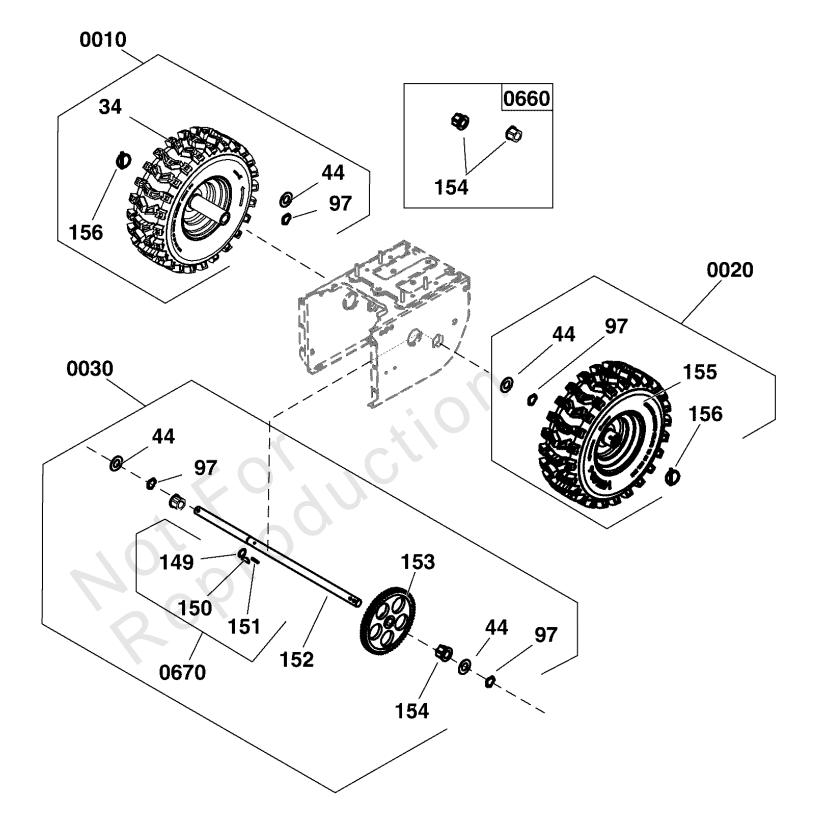


Transaxle Drive Group

REF NO	PART NO	QTY	DESCRIPTION
0230	707535	1	KIT, Friction Wheel & Shaft -(Incl. Ref. Nos. 32, 74, 75, 148, 157, 158, 159 & 160)
32		1	*WASHER, Spring
74		1	*SCREW, Hex Head
75		1	*WASHER, Flat
148		1	*NUT, Hex Head Lock, Non-metal
157		1	*WASHER, Flat
158		1	*SHAFT, Hexagonal Gear
159	708080	1	WHEEL, Friction Assembly
160		2	*BEARING, Ball, Deep Groove
0240	707536	1	KIT, Bearing, Friction Wheel & Shaft -(Incl. Qty. 2 Ref. No. 160)
160		2	*BEARING, Ball, Deep Groove
0250	707539	1	KIT, Bearing, Swinging Plate -(Incl. Ref. Nos. 145, 146 & 148)
145		1	*SHAFT, Drive Disk
146		2	*BEARING, Ball, Deep Groove
148		1	*NUT, Hex Head Lock, Non-metal
0260	707540	1	KIT, Swinging Plate -(Incl. Ref. Nos. 136, 137, 138, 139 & 140)
136		1	*SPRING
137		1	*PLATE, Swinging
138		1	*WASHER, Flat
139		1	*SPLITPIN
140		1	*SLEEVE
0270	707538	1	KIT, Spring, Swinging Plate -(Incl. Ref. Nos. 136, 138, 139 & 140)
136		1	*SPRING
138		1	*WASHER, Flat
139		1	
140		1	
0280	707537	1	KIT, Belt Guide -(Incl. Ref. Nos. 109, 111, 112, 113, 134, 135 & 141)
109		2	*SCREW, Hex Head
111		3	*SCREW, Flange, Hex Head
112		1	*PULLEY, Cable
113		1	*BOLT
134 135		2	*WASHER, Flat
135		2 1	*SCREW, Hex Head *PLATE, Belt Pressing
0290	 707541	3	KIT, Pulley, Cable
111		1	-(Incl. Ref. Nos. 111, 112 &113) *SCREW, Elango, Hox Hoad
112		1 1	*SCREW, Flange, Hex Head *PULLEY, Cable
112		1	*BOLT
0300	707527	1	KIT, Shift Rod
	101321	-	-(Incl. Ref. Nos. 19, 115, 116, 117, 118, 119 & 120)
19 115		1	*WASHER, Flat
115 116		1	*ARM, Shift Fork
116 117		1	*BASE, Shift Fork *SCREW, Hex Head
117 118		2	*SCREW, Hex Head
118 119		1	*SPRING, Regulating *PIN_Spring
113		1	*PIN, Spring

Transaxle Drive Group

PART NO	QTY	DESCRIPTION
	1	*FORK, Shift
707528	1	KIT, Cable Base, Auger Drive -(Incl. Ref. Nos. 108, 109, 111, 112 & 113)
	1	*BASE, Cable
	2	*SCREW, Hex Head
	1	*SCREW, Flange, Hex Head
	1	*PULLEY, Cable
	1	*BOLT
707529	1	KIT, Cable Base, Traction Drive -(Incl. Ref. Nos. 109, 110, 111, 112 & 113)
	2	*SCREW, Hex Head
	1	*PULLEY, Mounting Plate
	1	*SCREW, Flange, Hex Head
	1	*PULLEY, Cable
		*BOLT
	 707528 	1 707528 1 1 1 1 1 1 1 1 1 1 1 1 1 1 1



Wheels & Tires Group (6966Y_6967YSS)

REF NO	PART NO	QTY	DESCRIPTION
0010	707534	1	KIT, Wheel & Tire, Right -(Incl. Ref. Nos. 34, 44, 97 & 156)
34		1	*TIRE, Assembly, Right -(Included with Ref. No. 0010)
44		1	*WASHER, Flat -(Included with Ref. No. 0010)
97		1	*GASKET, Corrugated -(Included with Ref. No. 0010)
156		1	*PIN, Klik -(Included with Ref. No. 0010)
0020	707533	1	KIT, Wheel & Tire, Left -(Incl. Ref. Nos. 44, 97, 155 & 156)
44		1	*WASHER, Flat -(Included with Ref. No. 0020)
97		1	*GASKET, Corrugated -(Included with Ref. No. 0020)
155		1	*TIRE, Assembly, Left -(Included with Ref. No. 0020)
156	709530	1	*PIN, Klik -(Included with Ref. No. 0020)
0030	707531	1	KIT, Axle & Sprocket -(Incl. Ref. Nos. 44, 97, 149, 150, 151, 152, 153 & 154)
44		2	*WASHER, Flat -(Included with Ref. No. 0030)
97		20	*GASKET, Corrugated -(Included with Ref. No. 0030)
149	×	1	*C-CLIP, Shaft -(Included with Ref. No. 0030 & 0670)
150	<u> </u>	1	*KEY, Woodruff -(Included with Ref. No. 0030 & 0670)
151			*PIN, Spring -(Included with Ref. No. 0030 & 0670)
152		1	*SHAFT, Drive Wheel -(Included with Ref. No. 0030)
153		1	*GEAR,Drive -(Included with Ref. No. 0030)
154		2	*SLEEVE, Axle -(Included with Ref. No. 0030 & 0660)
0660	707532	1	KIT, Axle Sleeve -(Incl. Ref. Nos. 154)
154		2	*SLEEVE, Axle -(Included with Ref. No. 0030 & 0660)
0670	707530	1	KIT, Bearing Hardware, Axle -(Incl. Ref. Nos. 149, 150, & 151)
149		1	*C-CLIP, Shaft -(Included with Ref. No. 0030 & 0670)
150		1	*KEY, Woodruff -(Included with Ref. No. 0030 & 0670)
151		1	*PIN, Spring -(Included with Ref. No. 0030 & 0670)

