## SERVICE PARTS LIST

**BULLETIN NO.** 55-26-2730

SPECIFY CATALOG NO. AND SERIAL NO. WHEN ORDERING PARTS

(8x)

Milwaukee M18 FUEL™ 1/2" SQUARE IMPACT WRENCH with friction ring

REVISED BULLETIN DATE

July 2014 WIRING INSTRUCTION

CATALOG NO.

2763-059

15

60

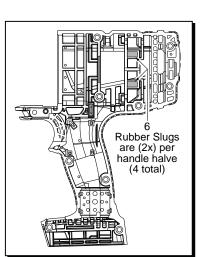
36 (1x) STARTING SERIAL NO

**F79A** 

73 37 56 60

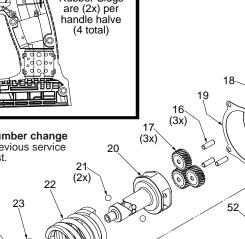
70 58 59

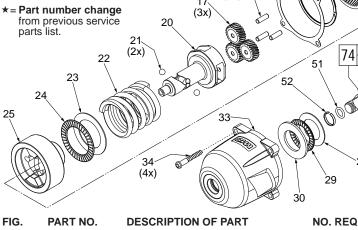
See Page 2



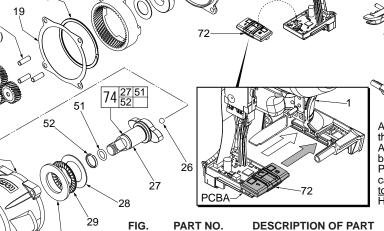
**EXAMPLE:** 

00 0 Component Parts (Small #) Are Included When Ordering The Assembly (Large #).





vious service	20			^,,
22	21 (2x)	52	51 74 2	27 51
	33		DOOD	27
	34 (4x)	30	29	<b>FIG.</b> 51 52
RT NO.	DESCRIPTION OF P	ART	NO REQ.	56



NO. REQ.

FIG.	PART NO.	DESCRIPTION OF PART NO	). RE
1		Handle Support (Housing Halve-Left) w/ metal pin	1
6	45-30-0255	Rubber Slug	4
12	44-66-0417	Rear Case	1
13	02-04-0375	Ball Bearing	1
14	45-88-1655	Thrust Washer	1
15	32-65-0025	Ring Gear	1
16	44-60-1960	Planet Pin	3
17	32-62-0500	Planet Gear	3
18	30-40-0052	Retaining Ring	1
19	43-44-0065	Gasket	1
20	36-10-0030	Camshaft	1
21	02-02-0250	1/4" Steel Ball	2
22	40-50-0995	Hammer Spring	1
23	45-88-1006	Thrust Washer	1
24	02-80-0200	Hammer Thrust Bearing	1
25	43-81-0110	Hammer	1
26	02-02-7010	7/32" Steel Ball	1
27		1/2" Square Anvil	1
28	45-88-1875	Thrust Washer	1
29	02-80-3256	Thrust Bearing	1
30	45-88-0032	Thrust Washer	1
33	14-30-0110	Front Housing Assembly with Bushing	1
34	06-82-2210	50 x 40mm Pan Hd. PT T-20 Screw	4
35	06-82-0995	M4 x 16mm Pan Hd. Plastite T-20 Screw	8

36

37

38

39

06-82-2230

45-24-0130

40-50-1135

M4 x 22mm Pan Hd. Plastite T-20 Screw

1

1

1

Handle Cover (Housing Halve Right)

Forward / Reverse Shuttle

Shuttle Spring

	51	34-40-0900	O-Ring	1
	52	44-90-4530	Friction Ring	1
Q.	56	06-81-5383	M4 x 35mm Pan Hd. Plastite T-20 Screw	1
	58	44-52-0025	Foam Pad	1
	59	06-82-0165	High Voltage Screw	1
	60		Service Nameplate	1
	65	42-55-2762	Carrying Case	1
	70	14-20-0255	Electronics Assembly	
			Consisting of On-Off Switch, Stator, PCBA,	
			Forward/Reverse Switch, LED, Battery	
			Terminal Connector Block, Foam Pad and	
			High Voltage Screw	1
	71	16-01-0105	Rotor Assembly	1
	72	45-24-0110	Speed Switch Assembly	1
	73	31-44-0868	Housing Assembly	1
	74	42-06-0047	1/2" Square Anvil Assembly w/ friction ring	1

SCREW TORQUE SPECIFICATIONS				
			SEAT TORQUE	
FIG.	PART NO.	WHERE USED	(KG/CM)	(IN/LBS)
34	06-82-2210	Front Housing Assy.	36	31
35	06-82-0995	Housing Assembly	12.5	11
36	06-82-2230	Housing Assembly	8.5	7
56	06-82-2240	Housing Assembly	12.5	11
59	06-82-0165	High Voltage Screw		

