


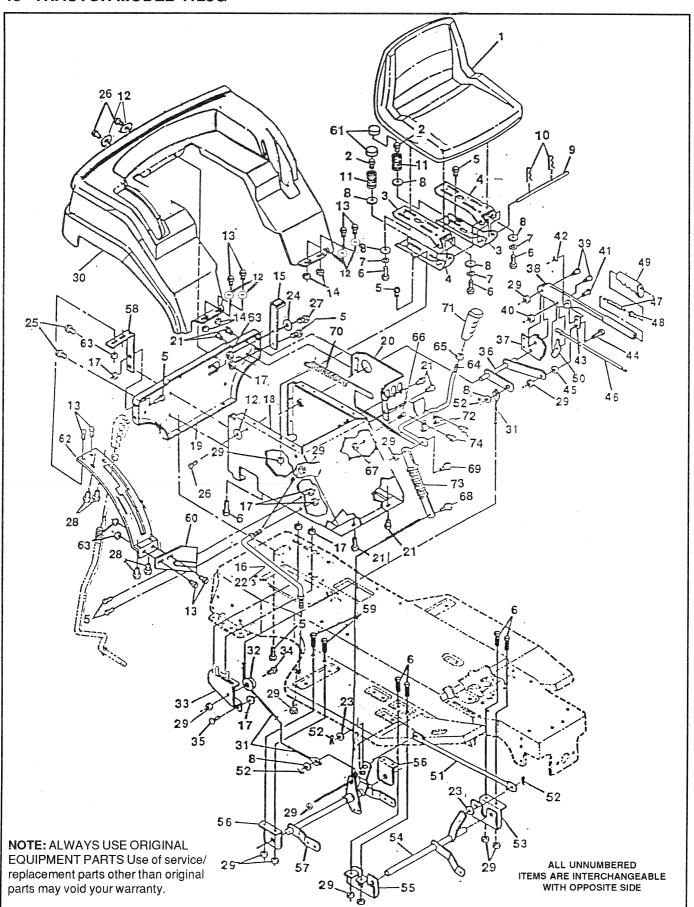


7

4125G

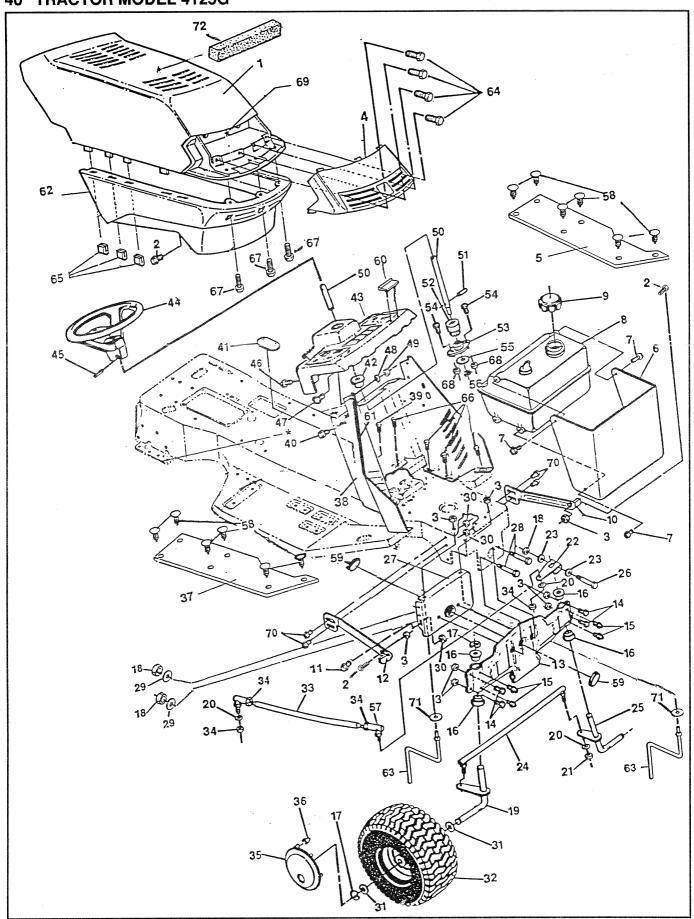


1.1992 Spare Parts



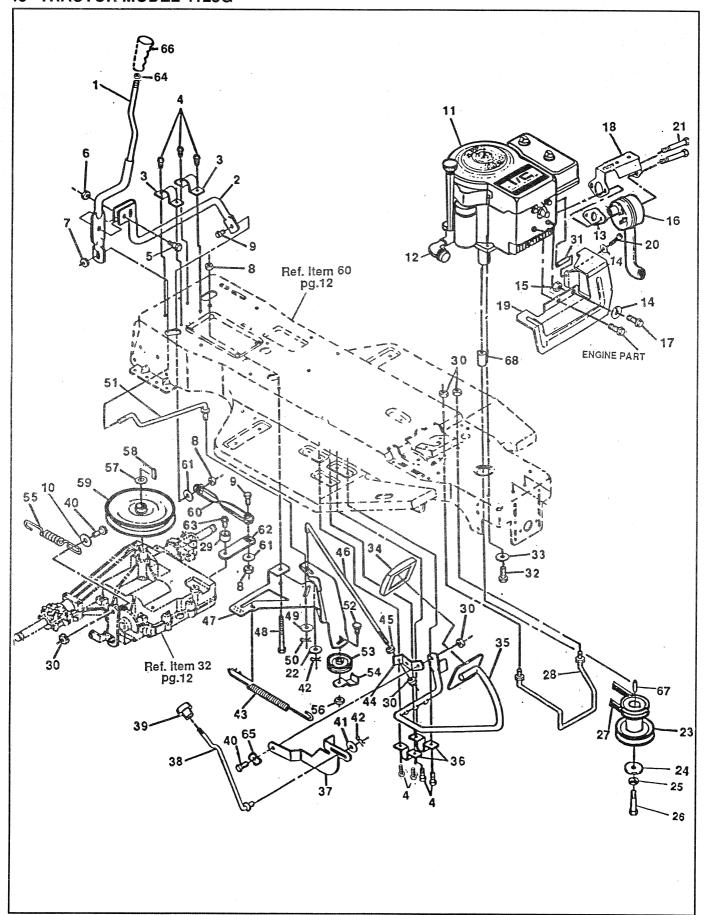
40" TRACTOR MODEL 4125G (601 10 00-04)

Key No.	Part No.	Description	Key No.	Part No.	Description
No. 1 2 3 4 5 6 7 8 9 10 11 12 13 14 15 16 17 18 19 20 21 22 32 24 25 26 27 28 29 30 31 32 33 34 35 36 37 38 39 40 41 42 43 44 45 46	6010003-95 6010005-43 6010007-07 6010007-63 6010005-97 6010000-28 6010000-23 6010000-19 6010007-64 6010005-23 6010000-67 6010000-67 6010007-65 6010007-65 6010007-65 6010007-67 6010007-67 6010007-67 6010007-67 6010007-67 6010007-68 6010007-67 6010007-69 6010007-69 6010007-69 6010007-69 6010007-69 6010007-69 6010007-69 6010007-69 6010007-69 6010007-69 6010007-69 6010007-69 6010007-69 6010007-69 6010007-69 6010007-69 6010007-69 6010007-69 6010007-69 6010001-10 6010005-40 6010001-15 6010001-15 6010001-15 6010001-16	Seat Screw, 5/16 18 x .63 Channel, Seat L. H Channel, Seat R. H. Screw, Hx Hd, Wd FI 5/16-18 x 3/4 In. Screw, Hx Hd, 5/16-18 x 3/4 In. Washer, Lock 5/16 In. Washer, Flat, 11/32 In. Rod, Seat Support Hair Pin, .073 Dia. x 1.13 In. Seat Spring Washer, Flat, 9/32 In. Screw, Hx Hd, 1/4-20 x 5/8 In. Nut, Lock, 1/4-20 Thd. Fender Support, L. H. Support, LH footrest stiffener Nut, Hx, Wd FI, Lk 5/16-18 Thd. Seat Support Support, Fender & Seat Bracket, Support Engage Screw, Hx Wshr Hd Tap, 5/16-18 x 1/2 In. Support, LH footrest stiffener Flatwasher, 13/32 In. Flatwasher Screw, Tap, 5/16-18 x 7/8 I Screw, Hx, Wshr Hd, Tap 1/4-20 x 5/8 In. Screw, Hx, Wshr Hd, Tap 1/4-20 x 5/8 In. Screw, Hx, Hd, Tap #10 x 1/2 In. Nut, Hx Ctrlk, 5/16-18 Thd. Fender Cable, Deck Lift Pulley Assembly, Pulley Bracket Shoulder Bolt, 5/16-18 Thd. Bolt, Carriage, 5/16-18 Thd. Bolt, Carriage, 5/16-18 Thd. Bolt, Carriage, 5/16-18 Thd. Nut, Hx Wd FI Lk 5/16-18 Thd.	47 48 49 50 51 52 53 54 55 56 57 58 59 60 61 62 63 64 65 66 67 68 69 70 71 72 73 74 75 76 77	6010006-42 6010006-41 6010002-38 6010001-26 6010007-16 6010007-16 6010007-21 6010007-19 6010002-58 6010000-06 6010002-59 6010005-75 6010005-75 6010000-08 6010000-08 6010000-35 6010001-04 6010002-37 6010002-37 6010002-37 6010002-28 6010002-28 6010007-71	Spring, Height Adjust Knob, Height Adjust Handle, Lift Pawl, Height Adjust Tie Rod Cotter Pin Bracket, L. H. Front Hanger Assembly, Front Lift Shaft Bracket, R. H. Front Hanger Assembly, Rear Lift Shaft Fender Support, R. H. Screw, Hx Hd, 5/16-18 x 5/8 ln. Support, Shift Plate Cover, Seat Spring Quadrant Nut, Hx, Wd Fl Lk, 1/4-20 Thd. Assembly Brkt & Engagement Hand Nut, HX Ctrlk, 1/2-13 Thd. Screw, Hex, 3/8-16x2-1/4 ln. Nut, Hex Keps, 3/8-16 Thd. Bolt, .437x.156 Hhsh 5/16-18 Bolt, Shoulder, 7/16 ln. Spring, Tension Handle, Lift Clip Assembly, Spring Cartridge Screw, 1/4-20x1/2 ln. Part's Manual (Not Illustrated) French and English Operator's Manual (Not Illustrated) French Operator's Manual (Not Illustrated) English

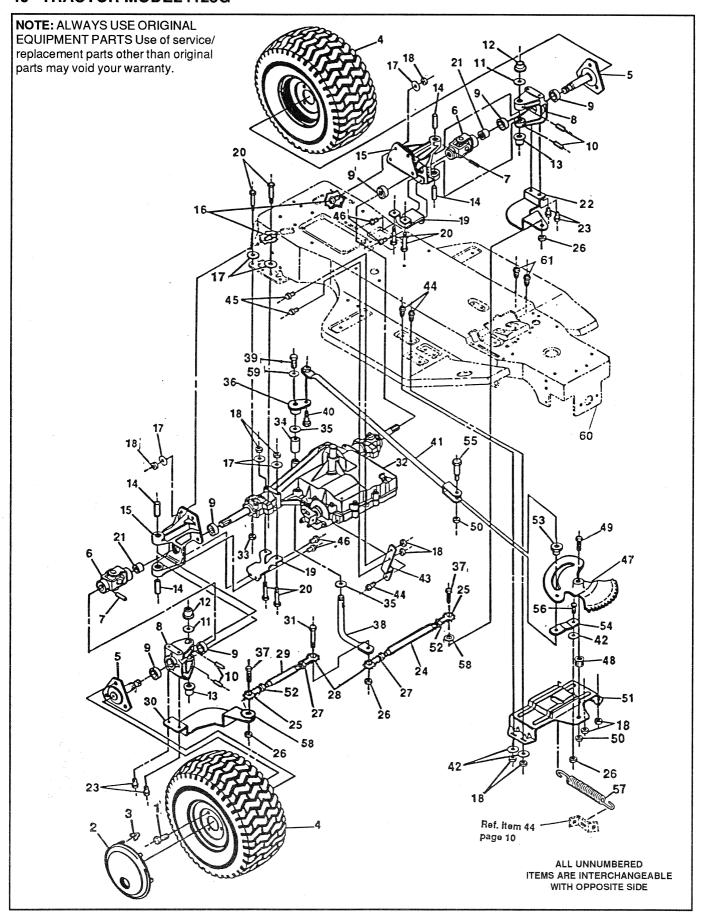


Key No.		Description	Key No.	Part No.	Description
1	6010003-98	Hood	44	6010001-90	Steering Wheel
2	8	Shoulder Bolt, 5/16-18 Thd.	45	6010005-48	Pin, , Spring,1/4 x 2 In.
3	1	Nut, Hx, Ctrlk, 5/16-18 Thd.	46	6010002-74	Screw, Tap, 1/4-20 x 1/2 ln.
4		Lens, Headlight	47	6010000-24	Screw, Hx Hd, 1/4-20 x 5/8 ln.
5		Assembly, Foot Pad L. H.	48	6010000-18	Washer, Flat, 9/32 In.
6		Heat Shield	49	6010000-62	Nut, Hx, Ctrlk, 1/4-20 Thd.
7		Screw, Hx Hd, Plastite	50	6010001-49	Shaft, Steering
		1/4 Dia. x 3/4 In	51	6010001-64	Pin, Dowel
8	6010002-72	Tank, Gas 1.5 Gal W/Sensor	52	6010001-51	Pinion, Steering
	6010002-71	Low Fuel Sensor	53	6010001-63	Bearing, Flange
9		Cap, Fuel	54	6010007-60	Screw, 5/16-24x.75 Sq.
10	6010007-53	Bracket, Hood L. H.	55	6010001-09	Washer, Flat, 1/2 In.
11	6010005-97	Screw, Hx Hd, 5/16 -18 x 3/4 ln.	56	6010000-89	E-Ring
12	6010007-54	Bracket, Hood R. H.	57	6010006-23	Ball, Joint, 3/8 Thd.
13	6010007-55	Front Axle W/Bearings	58	6010004-06	Ratchet Fastener
14	1	Screw, Hx Hd, 5/16-18 x 5/8 ln.	59	6010003-07	Plug, Front Axle
15	3	Grease Fitting	60	6010007-61	Bumper, Hood/Dash
16		Bearing, Spindle	61	6010005-56	Wide Trim 18 "
17		E-Ring	62	6010003-02	Grille
18	5	Nut, Hx, Ctrlk, 3/8-16 Thd.	63	6010001-22	Belt Guide
19		Spindle, R. H.	64	6010004-17	Screw, #4-24 x 1/2 ln.
20		Washer, Split, Lock 3/8 In.	65	6010003-03	Clip, Tinnerman
21		Nut, Hx, 3/8-24 Thd.	66 67	6010005-19 6010001-13	Screw, 5/16-18 x .50 ln. Screw, #10 x 1/2 ln.
22		Steering Arm, Upper	68	6010007-62	Nut, 5/16-24 Hxwdfllk
23	8	Washer, Flat, 25/64 In.	69	6010007-02	Decal, Reflector Ver II, Hood
24	1	Assembly, Tie Rod	70	6010005-91	Screw, Hex FI, 5/16-18 x 3/4 In.
25	1	Spindle, L.H. Screw, Hx Hd, 3/8-16 x 2-1/2 ln.	71	6010000-57	Washer, Internal Tooth
26		Support Bracket, Front Axle	72	6010003-19	Foam, Hood Baffle
28		Screw, Hx Hd, 3/8-16 x 3 In.	1'-	100.0000 10	roum, rioga Bamo
29		Washer, Spring			
30	1	Nut, Hx, Wd Fl Lk 5/16-18 Thd.			
31	1	Washer, Flat, 3/4 In.			
32	1	Wheel & Tire Assembly, Front			
"	Tire	Refer to Tire Tread Page			
	6010007-58	Wheel/With Bearing			
	6010000-96	Valve Stem			
	6010004-58	Bearing			
33	1	Drag Link			
34		Nut, Hx, Jam, 3/8-24 Thd.			
	35 6010002-90 Hubcap, Front				
37	2	Assembly, Foot Pad R. H.			
38	6010007-00	Dash, Lower			
39	6010005-44	Screw, Tap, 5/16-18 x 3/8 ln.			
40	1	Screw, Self-Tap, 1/4-20 x 1/2 ln.	THE STATE OF THE S		
41	1	Cover	Diversion Cons		
42		Bushing, Upper Steering			
43	6010007-59	Dash, Upper			

^(^) Order Parts Individually

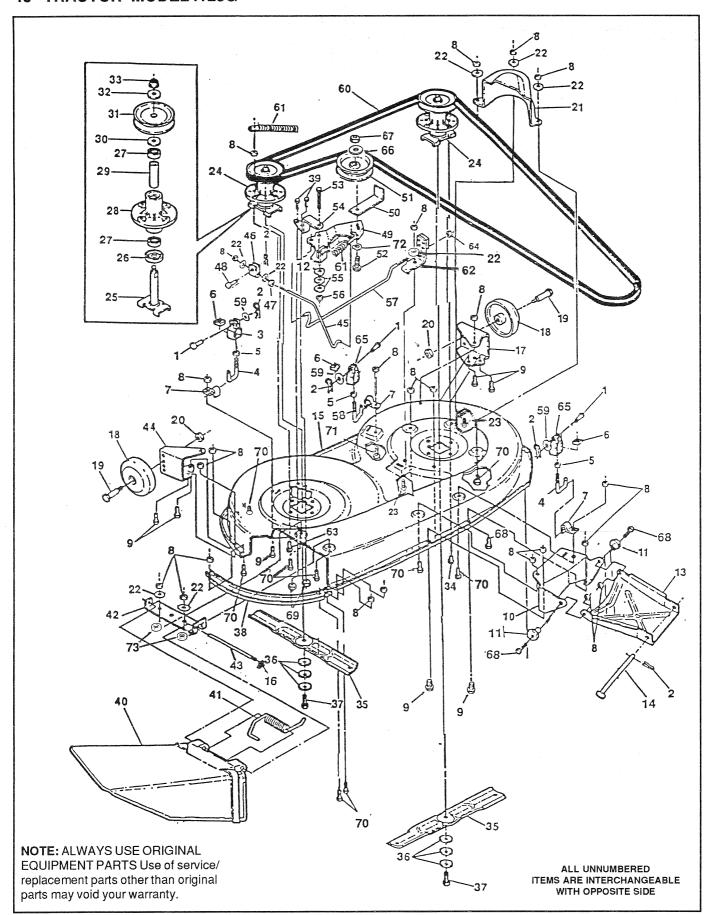


Key No.	Part No.	Description	Key No.	Part No.	Description
4	6040006.00	Tubo Accombly Chit Divet	35	6010007-74	Assembly, Clutch/Brake Arm
1	6010006-98	Tube Assembly, Shift Pivot	36	6010004-42	Bracket, Clutch/Brake Arm
2	6010001-96	Tube Assembly, Shift	37	6010002-11	Lever, Park Brake
3	6010001-65	Clip, Shift Lever	38	6010002-14	Rod, Parking Brake
4	6010005-19	Screw, Hx Hd, Wshr Tap 5/16-18 x 1/2 In.	39	6010002-19	Knob, Parking Brake
_	6010001-99	Shoulder Bolt	40	6010000-99	Shoulder Bolt, 5/16-18 Thd.
5 6	6010001-99	1	41	6010000-17	Washer, 9/16 In.
7	6010006-53	Nut, Hx, Ctrlk, 1/4-20 Thd.	42	6010000-26	Cotter Pin
/	6010006-53	Nut, Hx, Nylon, Lock 3/8-16 Thd.	43	6010002-12	Spring, Clutch
0	6010000-60		44	6010002-07	Bracket, Brake Rod
8	6010000-80	Nut, Hx, Ctrlk, 3/8-16 Thd. Screw, 3/8-16 x 1-1/4 ln.	45	6010001-03	Nut, Hx, Keps, 5/16-18 Thd.
	2	Washer	46	6010002-13	Rod, Clutch
10 11	6010003-22		47	6010001-97	Arm, Idler
12	C040000 0E	Engine 12.5 Horsepower B&S	48	6010005-74	Shoulder Bolt, 3/8-16 Thd.
13	6010000-05	Elbow, 90°, 3/8 In.	49	6010001-06	Washer, Flat, 13/32 In.
14	6010005-53 6010000-14	Gasket, Muffler	50	6010005-23	Hairpin
15	-	Washer, Split Lock	51	6010001-98	Rod, Shift-On-The-Go
	6010000-12	Nut, Hex 5/16-18 Thd.	52	6010006-27	Carriage Bolt, 3/8-16 x 2 ln.
16	6010003-89	Muffler, Round 5" Diameter	53	6010005-30	Idler Sheave, Backside
17	6010001-17	Screw, Wa Tap, 1/4-20 x 7/8 In	54	6010002-01	Belt Retainer
18	6010002-61	Shield, Muffler	55	6010002-09	Spring, Brake
19	6010007-26	Heat Shield, Engine	56	6010005-42	Nut, Flange, 3/8-16 Thd,
20	6010000-84	Screw, Hex Hd, 1/4-20 x 3-1/2	57	6010000-93	Retaining Ring
04	004000000	In.	58	6010001-29	Key, Woodruff, #606
21	6010002-60	Bolt, Shoulder, 5/16-18 x 4-1/3	59	6010001-89	Pulley
00	0040000 40	In.	60	6010003-59	Shift Link
22	6010000-18	Flatwasher, .281 ldx.63 Od	61	6010000-20	Washer, Flat, 13/32 In.
23	6010002-93	Pulley, Engine	62	6010001-66	Shift Lever, Transaxle
24	6010006-13	Washer, Pilot	63	6010006-06	Screw, Hx Hd, 1/4-28 X 3/4 In
25	6010000-16	Washer, Split, Lock 7/8 In.	64	6010000-13	Nut, 3/8-16 Reg Hx
26	6010005-38	Screw, Hx Hd, 7/16-20 X 5 In.	65	6010001-78	Washer, Wave
27	6010001-94	V-Belt, 90 In. Long	66	6010002-36	Handle, 3/8-16 Molded Grey
28	6010003-76	Belt Guide	67	6010006-35	Key, Square 1/4
29	6010006-22	Washer, Special	68	6010002-15	Spacer, Engine Pulley
30	6010000-59	Nut, Hex, Ctrlk, 5/16-18 Thd.			. , , , , , , , , , , , , , , , , , , ,
31	6010003-90	Spacer, Heat Shield			
32	6010005-73	Screw, Hex Hd Tap,	ŀ		
00	0040000 50	3/8-16 x 1-1/4 ln.	-		
33	6010000-56	Washer, 3/8 In.			
34	6010001-54	Pad, Clutch/Brake, Molded			



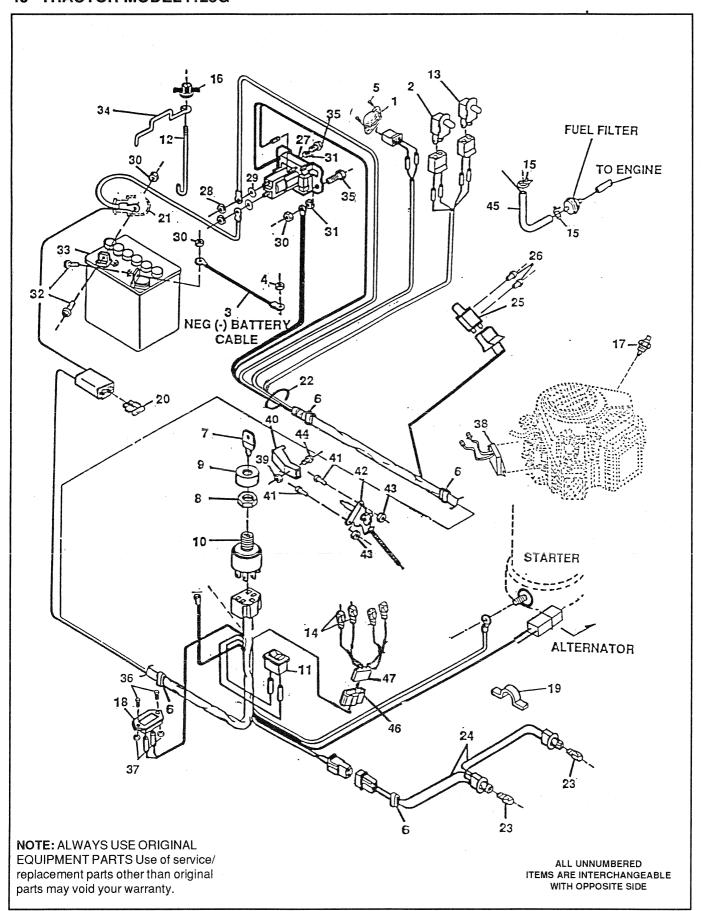
Key No.	Part No.	Description	Key No.	Part No.	Description
1	6010000-44	Screw, Hx Hd, 1/2-20 x 1/2 ln.	39	6010005-36	Screw, 5/16-24 x 1 ln.
2	6010002-91	Hubcap, 8 In.	40	6010000-41	Bolt, Shoulder, 3/8-24 Thd.
3	6010002-94	Clip, Hubcap	41	6010001-68	Rod Assembly, Rear Wheel
4	(^)	Wheel & Tire Assembly, Rear			Steer
	6010006-40	Tire, 20x10.0x8, Turf	42	6010005-41	Washer, Flat, 3/8 In.
	6010000-46	Wheel	43	6010007-79	Bracket, Transaxle Stabilizer
	6010000-96	Valve Stem	44	6010005-20	Screw, Hx Hd, Self-Tap,
5	6010007-34	Hub Assembly			5/16-18 x 3/4 ln.
6	6010007-75	U-Joint Assembly	45	6010000-60	Screw, 5/16-18x.63 Hhc Gr2
7	6010005-22	Pin, Grooved, 1/4 x 1-1/2 ln.	46	6010005-70	Screw, 5/16-18X.88 Wahhtap
8	7601000-04	Bracket Assembly, Steering	47	6010001-75	Assembly, Sector Gear
Ū		Pivot, Outer	48	6010001-76	Bushing, Sector Gear
9	6010000-43	Bearing	49	6010002-18	Screw, Hx Hd, 1/2-20 x 2-3/8 Ir
10	6010005-50	Pin, Spring, 1/4 x 1-1/2 ln.	50	6010001-07	Nut, Hx, Ctrlk, 1/2-20 Thd
11	6010000-92	Washer, Flat	51	6010007-18	Plate, 4-Wheel Steer Pivot
12	6010000-38	Bushing, Shouldered	52	6010003-34	Nut, Jam, 3/8-24 Thd.
13	6010000-42	Bushing, Shouldered	53	6010002-03	Cam Yoke Roller
14	6010000-39	Pin, Steering Hinge	54	6010001-69	Arm, Roller Swing
15	7601000-04	Bracket Assembly, Steering	55	6010002-05	Shoulder Bolt, Cam Roller
		Pivot, Inner	56	6010001-67	Shoulder Bolt, Cam Follower
16	6010000-29	Screw, Hx Hd, 5/16-18 x 1 ln.		No.	Arm Pivot
17	6010000-19	9 Washer, Flat, 11/32 In. 9 Nut, Hx, Ctrlk 5/16-18 Thd.		6010005-17	Spring, Clutch/Brake Pedal
18	6010000-59			900	Return
19	6010007-76			6010000-15	Washer, Split Lock
20	6010007-77 Screw, 5/16-18x2.50 Hhc Gr5.		59	6010005-47	Washer, Flat
21			60	6010007-80	Main Frame
22	6010007-10	Arm, Rear Wheel Steer, L. H.	61	6010005-19	Screw, 5/16-18 x 1/2 In. Taptite
23	6010007-78	Screw, 3/8-16x1.00 Wahhtap blk		THE COMPANY	
24	6010003-35	Tie Rod, L.H. (1/2"x9-1/2")			
25	6010003-33	Tie Rod End, L.H.			
26	6010005-32	Nut, Hex, Ctrlk, 3/8-24 Thd.			
27	6010000-48	Nut, Hex, Jam, 3/8-24 Thd.			
28	6010002-17	Tie Rod End, R.H.		· ·	
29	6010003-36 Tie Rod , 1/2 x 8" Long 6010007-09 Arm, Rear Wheel Steer, R. H.				·
30					
31	6010000-82	Screw, Hx Hd, 3/8-24 x 1-3/4 ln.			
0.	(*)	Transaxle			
33	6010005-40	Nut, Hx, Wd Fl, Lk 5/16-18 Thd			
34	6010002-02	Spacer			
35	6010001-00	Washer, Flat, 49/64 In.			
36	6010003-39	Steering Pivot			
	10010000000	I OTOGING I IVOL	1.1	1	1
37	6010000-81	Screw, 3/8-24 x 1-1/4 ln.			

^(^) Order Individual Parts (*) Contact Your Nearest Transaxle Dealer For Parts & Service



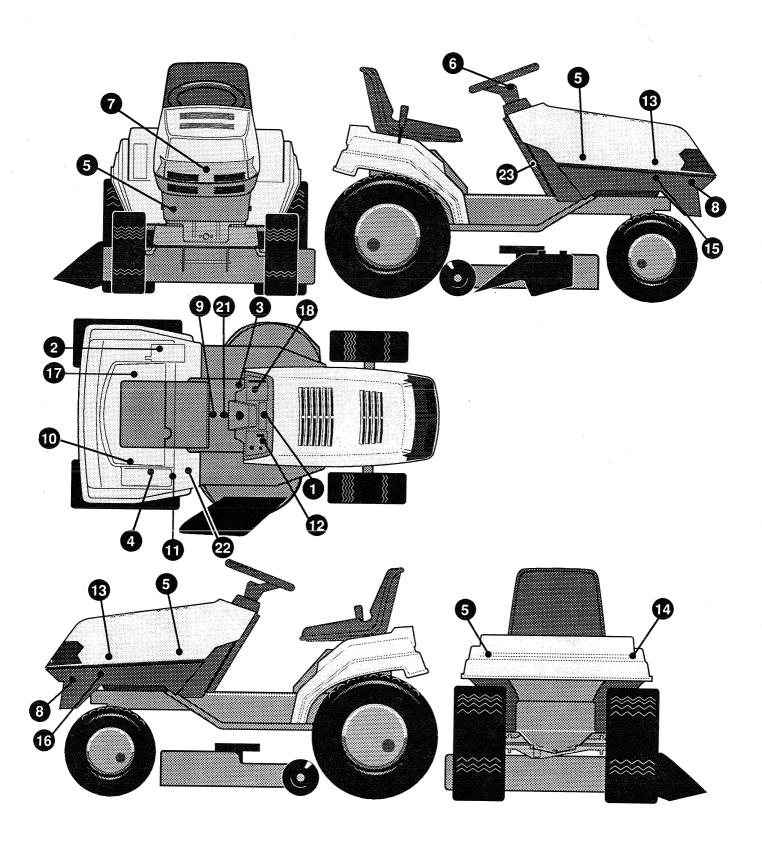
Key No.	Part No.	Description	
1	6010001-18	Pin, Clevis	- Commence
2	6010006-04	Hairpin, Cotter	
3	6010002-48	Clevis	-
4	6010003-62	Lift Rod	
5	6010000-08	Nut, Hx Jam 1/2-13 Thd.	
6	6010000-04	Nut, Sq. 1/2-13 Thd.	
7	6010001-32	Clip	Name of the last
8	6010000-59	Nut, Hx, Lock 5/16-18 Thd.	
9	6010000-72	Screw, Hx Hd, 5/16-18 x 5/8 ln.	
10	6010003-53	Bracket, Front	-
11	6010006-39	Nut, Adjusting	ALC: NAME OF TAXABLE PARTY.
12	6010006-69	Washer .391 x 1.00 x .209	DOMODO AND A
13	6010004-02	Channel, Draw Bar	DIA COLOR
14	6010001-83	Rod, Drawbar	100
15	6010007-81	Mower Deck	
16	6010005-16	Push Nut	200000000000000000000000000000000000000
17	6010002-25	Wheel Bracket, L. H.	NI CONTRACTOR
18	6010001-70	Wheel	9130000010
19	6010000-95	Shoulder Bolt, 3/8-16 Thd.	
20	6010000-60	Nut, Hex, Ctrlk, 3/8-16 Thd.	Name of the last
21	6010001-73	Belt Cover, Left Pulley	O COLUMN TO THE
22	6010000-18	Flatwasher, 11/32 In.	
23	6010000-06	Screw, Hx Hd, 5/16-18 x 5/8 ln.	apanaman a
24	6010006-11	Quill Assembly (Incl Nos. 25-33)	T. COOL
25 26	6010006-12 6010005-69	Saddle & Shaft Assembly Dust Shield	
27	6010005-69		
28	6010000-30	Bearing Quill Housing	
29	6010007-82	Spacer Tube	o constant
30	6010003-72	Spacer	
31	6010007-83	Pulley	
32	6010007-04	Washer	-
33	6010000-53	Nut, Wd Fl, Lk 7/16-20 Thd.	
34	6010005-70	Screw, Wshr Hd, 5/16-18 x 7/8"	
35	6010001-87	Blade, 20.32 Hi-Lift	-
36	6010001-98	Washer, Spring	
37	6010005-27	Screw, Hx Hd, 3/8-24 x 1 ln.	
38	6010002-00	Toe Guard	
39	6010002-00	Screw, Hx Hd, 5/16-18 x 3/4 ln.	
40	6010002-23	Chute Deflector	
	33.0002.20	5	

Key No.	Part No.	Description
	Part No. 6010004-66 6010001-58 6010002-24 6010002-10 6010001-88 6010002-49 6010005-63 6010007-85 6010000-54 6010003-91 6010006-27 6010005-42 6010001-57 6010005-42 6010001-72 6010005-42 6010001-72 6010005-58 6010005-17 6010005-17 6010005-17 6010005-40 6010005-40 6010005-40 6010005-40 6010005-40 6010005-40 6010005-41 6010005-41	Spring Bracket, Chute Mount Rod, Chute Wheel Bracket, R. H. Clutch Rod Clevis Nut 5/16-18 Clevis, Pin Idler Assembly Belt Retainer Idler Pulley Carriage Bolt, 3/8-16 x 2 ln. Shoulder Bolt, 3/8-16 x 3/4 ln. Idler Brace Washer, Flat .391 x 1.00 x .125 Nut, Hx, Wd Fl, 3/8-16 Thd. Brake Rod Lift Rod Flatwasher Belt, 83 ln. Long Spring Brake Blade Screw, Tap, 5/16-18 x 1-3/8 ln. Nut 1/4-20 Clevis Washer, Split, Lock 3/8 ln. Nut, Hx, 3/8-16 Thd. Screw, 5/16-18 x 1 ln. Nut, 5/16-18 Thd. Bolt, Carriage 5/16-18x.63 Gr5 Bolt, Carriage 5/16-18x.63 Gr2 Washer, 3/8x7/8x.082 Flatwasher, .469x.92x.065



	40 THACTON MODEL4123G (601 10 00-04)					
***************************************	Key No.	Part No.	Description			
-	1	6010006-29	Seat Switch			
out the same	2	6010003-21	Switch, Snap Mnt No140 Blue			
-	3	6010005-96	Cable, Battery, Negative			
OTHER DESIGNATION AND ADDRESS OF THE PERSON AD	4	6010001-30	Nut, Hx, Keps, 5/16-18 Thd.			
OTTO A DESCRIPTION	5	6010000-65	Screw, 1/4-20 x .38			
	6	6010006-28	Tie Cable			
0.0000000000000000000000000000000000000	7	6010001-23	Key, Ignition Switch			
DOG ADDUCTED	8	6010001-11	Nut, Switch			
- Constitution	9	6010001-12	Boot, Switch			
0.0000000000000000000000000000000000000	10	6010002-70	Switch, Ignition			
TO SHAREST CO.	11	6010001-20	Switch, Light			
romercompi	12	6010006-30	Rod, Battery Hold-Down			
one designation of	13	6010000-51	Switch, Snap Mnt No140 Wh.			
-	14	6010006-33	Bulb,Indicator			
-	15	6010005-61	Clamp, Gas Line			
-	16	6010003-71	Wingnut			
CHECKETON	17	6010004-62	Oil Sensor			
STATE STATE	18	6010002-40	Minature Hour Meter			
TO SHOW THE PERSON	19	6010005-34	Press Clip			
-	20	6010001-27	Fuse, 15A-32V, Spade Type			
SOUND STORES	21	6010003-23	Boot, Rubber (Battery Cable)			
NU DAMESTICA CO.	22	6010007-88	Wire Harness			
DANCHASON	23	6010005-89	Bulb Headlamp			
COMPANY	24	6010001-86	Assembly, Light Wire			
NAME OF TAXABLE PARTY.	25	6010006-91	Switch			
	26	6010006-26	Screw, Pn Hd, Tap #12 x 1/2 ln.			
	27	6010005-92	Solenoid			
and the same of	28	6010000-09	Nut, Hx 5/16-24 Thd.			
A DESCRIPTION OF THE PERSON OF	29	6010000-55	Washer, Lock 5/16 In.			

	I/a		
	Key No.	Part No.	Description
	30	6010001-02	Nut, Hx, Keps, 1/4-20 Thd.
	31	6010000-62	Nut, Hx, Ctrlk, 1/4-20 Thd.
	32	6010000-24	Screw, 1/4-20 x 5/8 ln.
	33	6010001-36	Battery
	34	6010001-82	Bracket, Battery Hold-Down
	35	6010000-83	Screw, 1/4-20 x 3/4 ln.
	36	6010007-89	Screw, #6-32 x .50
	37	6010001-05	Nut, Hx Keps 6-32
	38	6010003-06	Regulator, Sen. Volt BS with Sensor
	39	6010000-22	Nut, Hex. #8-32 Thd.
	40	6010002-26	Knob, Throttle Control
	41	6010007-90	Screw #10-24 x 5/8
	42	6010004-81	Throttle Control
	43	6010003-37	Nut, Hex, Nylon Lock #8-32 x
			3/8 ln.
	44	6010000-63	Screw,Ph, Pn, #8-32 x 3/8 In.
	45	6010005-55	Gas Line
	46	6010007-91	Low Fuel Wire
	47	6010002-69	4-Pin Lamp Holder
-			
	·		
		·	
- 1			



Key#	Part#	Description	Qty.
1.	6010007-92	DECAL, DASH CHG, BLK, FUEL, ALL SY	1
2.	6010003-14	DECAL, GEAR SHIFT 6 SPEED ERO	1
3.	6010006-74	DECAL, GEAR SHIFT NEUTRAL ERO	1
4.	6010007-93	DECAL, BLADE CLUT/DECK HGTH ERO	1
5.	6010007-94	DECAL, INSTR FRENCH (CAN) ERO LT	1
6.	6010007-95	DECAL, SHIFT INDICATOR EXPORT	1
7.	6010004-10	DECAL, FENDER REAR, HOOD HUSQ.	4
8.	6010004-11	DECAL, GUNSIGHT CENT. STEER	1
9.	6010004-12	DECAL, GUNSIGHT CLEAR BACK	1
10.	6010004-13	DECAL, WHEEL 4 STEER HUSQ.	2
11.	6010007-96	DECAL, INSTRUC CONSOLE TOP	1
12.	6010004-38	DECAL, 4WS PATENT NO. 5048853	1
13.	6010004-47	DECAL, DEPRESS CL/BRAKE	1
14.	6010007-97	DECAL, DASH RH ISO HR,LG,SW	1
15.	6010004-89	DECAL, SHIFT-N-GO (HUSQ)	2
16.	6010007-98	DECAL, MODEL #4125G	2
17.	6010004-92	DECAL, PIN STRIPE RH	1
18.	6010004-93	DECAL, PIN STRIPE LH	1
19.	6010007-99	DECAL, DASH LEFT ENGLISH/ISO	1
20.		REFERENCEONLY	
21.		REFERENCEONLY	
22.	6010008-01	DECAL, OPER. INSTR. ERO TOP FRAME	1
23.	6010008-02	DECAL, DANGER FR/ENG	1
24.	6010008-03	DECAL, PARK BRAKE EXP	1



Husqvarna Forest & Garden Co. a Division of WCI Outdoor Products Inc. 9006-J Perimeter Woods Drive Charlotte, NC 28216