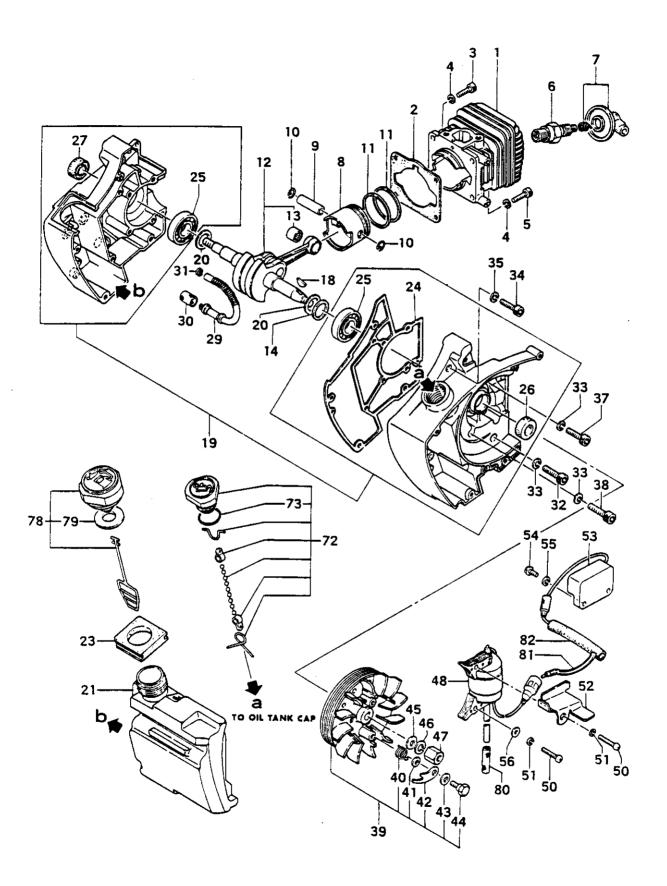


# **Parts Catalog**

## **Chain Saw**

Model: ECS-415

FIG.1 ENGINE



	///		
	RENCE INDER PRODUCTION PART INDER PRODUCTION PART PART NAME	/	NUMBER SPARE PART SPARE PART
	Les ANPE		MBE
	ENCE CTIC		NUT PARA
LE LE	MBE 200 MBE	JAN RIAL	ARENBE
REAL	RENCE INBER PROUCTON PROUMBER PROUMBER PART NAME	QUANTITY	NUMBER SPARE PART
}	FIG.1 ENGINE		
1-001	1002-04050-200 (CYLINDER	1	002 1220 3
1-002	017-04050-200 CYLINDER GASKET		017 0490 7
1-003	990-51050-153 HEX. HULE BOLT 5X15 990-51050-203 HEX. HULE BOLT 5X20	2 -D158096 2 D158097-	990 5009 Z
1-004	992-10050-012 S.WASHER 5	4	992 1012 4
1-005	990-51050-203 HEX. HULE BOLT 5X20	2 -0158096	990 5009 2
1-005	990-51050-253 HEX. HOLE BOLT 5X25	2 0158097-	990 5014 4
1-006	018-11610-200 SPARK PLUG BPM-74	1	019 0260 7
1-007	157-01800-901 SPARK PLUG CAP ASS*Y	1	157 0020 9
1-008	031-04050-200 PISTON 037-01400-200 PISTON PIN		031 0630 5
1-010	039-00000-201 PISTON PIN CIRCLIP	2	039 0000 2
			061 0300 4
1-011	041+04050-200 PISTON RING ED 046-04050-800 CRANK SHAFT COMP.	2	041 0300 8 046 1040 1
1-012	046-04050-810 CRANK SHAFT COMP.	1 -C231285	046 1041 0
1-012	046-04060-801 CRANK SHAFT COMP.	1 C231286-	046 1080 9
1-013	999-62091-325 NEEDLE BEARING F-910 071-02007-200 CRANK SHAFT SHIM 0-05		999 6207 2 071 0040 6
1-014	011-02001-200 CANNE SHAFT SHEH 0-03		
1-014	071-02007-210 CRANK SHAFT SHIM 0.10	V	071 0041 5
1-014	071-02007-220 CRANK SHAFT SHIM 0.15 071-02007-230 CRANK SHAFT SHIM 0.20	v	071 0042 4
1-018	664-10100-200 WOUD-RUFF KEY 3X13X4-5	1	068 0060 6
1-019	072-04050-910 CRANK CASE ASS Y	1 -0158895	072 0511 6
1-019	072-04050-920 CRANK CASE ASS *Y	1 0158896-	072 0512 5
1-020	070-02401-201 CRANK SHAFT WASHER 15x22	2 6231286-	070 0020 5
1-021	591-04050-200 FUEL TANK	1	591 1570 2
1-023	091-04050-200 TANK HULDING RUBBER 090-04050-201 CRANK CASE GASKET		601 0140 4 070 0690 8
1-025	797-61620-200 BALL BEARING #6202	2	999 6139 8
1-026	799-66122-200 UIL SEAL TB12227	1	999 6609 2
1-027	797-66152-500 UIL SEAL 15257		999 6622 3
1-029	505-32350-203 OIL PIPE B	ī	505 0062 0
1-030	510-32350-200 FILTER NET	L	510 0120 5
1-031	680-00803-202 CLIP 970-51050-253 Hex. Hule Bult 5x25	5	680 0091 2 990 5014 4
1-033	992-10050-012 S-WASHER 5	9	772 1012 4
1-034	990-51050-203 HEX. HULE BOLT 5X20 992-10050-012 S.WASHER 5		790 5009 2 992 1012 4
1-037	770-51050-353 HEX. HULE BOLT 5X35	1	970 5017 1
1-038	990-51050-303 HEX. HULE BOLT 5X30	3 C231286-	990 5016 2
1-039	155-21704-911 MAGNETO ROTOR ASS*Y 790-01800-200 STARTER PAWL SPRING	1 2	155 0781 7 790 0040 2
	and a set of a set of the set of the		
1-041	786-00601-200 STARTER PAWL WASHER	2	786 0000 3
1-042	799-00601-203 STARTER PAWL 822-00601-200 STARTER PAWL SHIM 0.6T	2	788 0010 4 822 0000 8
1-044	793-10200-201 STEP BULT	2	773 0030 6
1-045	065-00000-200 FLYWHEEL WASHER	1	065 0000 3
1-046	992-10070-012 S.WASHER 7	1	392 1024 9
1-047	056-01800-200 FLYWHEEL NUT	1	066 0050 5
1-048	167-20763-800 IGNITION COIL COMP.	1	167 0770 8
1-050	970-11040-181 SCREW 4X18 992-10040-012 S-WASHER 4	2	990 1042 1 992 1007 2
1-052	178-01800-230 CURD CLAMP	l	198 0165 4
1-053	159-21401-871 IGNITOR TTI-1E	≠ I	159 0372 5
L	L	<u> </u>	

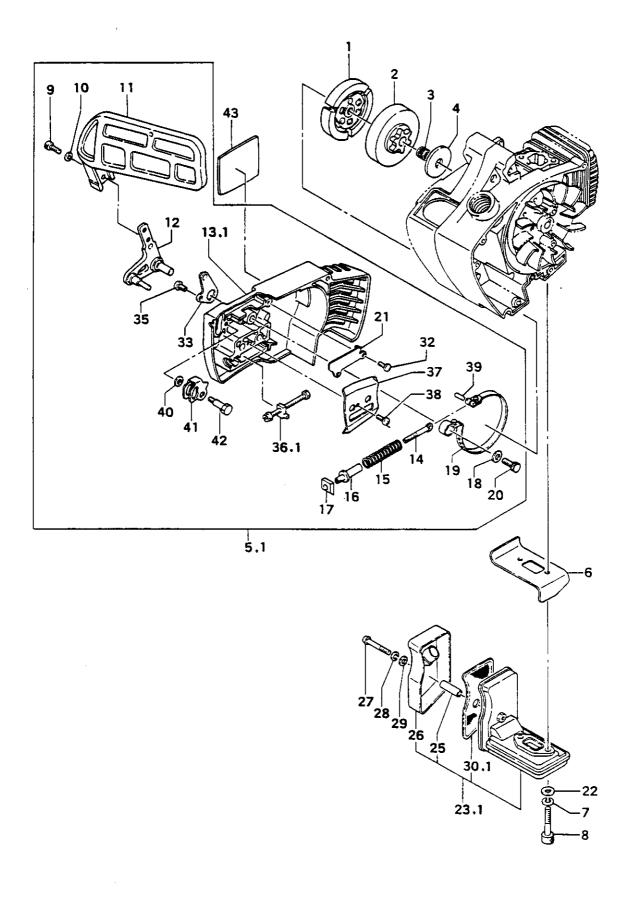
.

.....

REFERENCE PRODUCTION PART REFERENCE PRODUCTION PART PART NAME	QUANTITY	ERAL NUMBER SPARE PART
FIG.1 ENGINE   1-054 770-11040-161 SCREW 4X16   1-055 772-10040-012 S.WASHER 4   1-056 772-00040-011 SMALL WASHER 4   1-072 624-32550-901 UIL TANK CAP ASS'Y   1-078 635-32550-900 TANK CAP ASS'Y   1-080 755-32050-200 CORD INSULATOR TUBE   1-081 173-04050-800 PRIMARY CORD COMP.   1-082 203-01800-200 CORD GROMMET   1-073 999-67022-000 U-RING P22   1-079 642-04050-200 TANK CAP GASKET	2 2 1 1 1 1 1 1 1 1 1 1	990 1040 3 992 1007 2 992 0008 2 624 0090 3 635 0120 7 755 0000 7 173 0430 6 203 0040 1 999 6723 5 642 0080 8

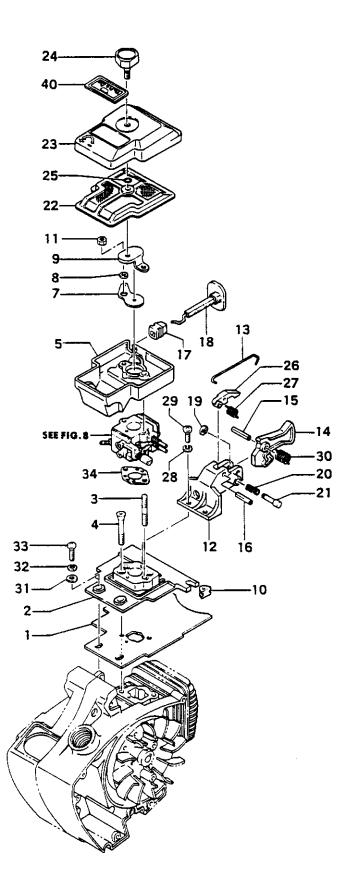
· ·

### FIG.2 CLUTCH & BRAKE



	CE ER PROUCTON P PROUCTON P	7		
		at /	QUANTITY SERIAL N	
	/. /.९	A.		ER
REFERENCE		PARTNAME		UNBE SPARE PART
SE C	24 / SZ4	NAM	NTX N	ona
LETAB			QUANTITY SERIAL N	at bet
at NUT	OR NUN	DAM	NAL SER.	PAIUME
	· · ·		/ 4/ 3	5. R.
FIC	G.2 CLUTC	CH & BRAKE		
			ł I	
2-001 29	97-01801-800	CLUTCH COMP.	11	287 0010 2
2-002 31		CLUTCH HOUSING COMP. 0.325	¢ 1	310 0301 4
2-003 94	59-62101-301	NEEDLE BEARING 101310	II I	999 6210 6
2-004 3-	0 33550 000	CLUTCH WASHER SIDE CASE ASS"Y	11	358 0080 0
2-006 73	10-32 350- 700	MUFFLER GASKET	11	040 0670 9
	51-04050-200	MUFFLER GASKEI	1	737 0370 3
2-007 97	72-10060-012	C. HACHED 4		
2-008 99	20-51040-343	HEX. HOLE BOLT 6X35	2	7 6101 266
2-004 99		HEX. HULE BULT 5X10	2	990 5025 0
2-010 99	72-10050-012	TEAN TULE OULI SXLU	2	990 5003 8
	10-32600-012	URAKE HANDLE COMP.	2	992 1012 4
2-012 36	51-32550-003	BRAKE LEVER COMP.		380 0070 6
.		UNANG LEVEK LUAP.	1	361 0130 2
2-013-1 04	•0-32550-201	STDE CASE	1.	
2-014 37	2-32550-200	100 LASE		040 0460 6
2-014 37		BRAKE SPRING	1	372 0160 3
2-016 39	7-32550-200	BRAKE SPRING	11 1	374 0250 3
2-010 37	7-32550-200	BRAKE AD JUST BOLT	1	387 0050 1
2-018 36		BPAKE LOCK PLATE Brake Shaft Washer	1	377 0110 3
5-019 30	10-32031-200	UKAKE SHAFT WASHER	1	368 0120 4
2-019 37	4-32550-801	BRAKE BAND COMP.	.	
2-020 29	0-51050-103	HEX. HULE BOLT 5X10		378 0120 7
2-021 38	19-32550-201	BRAKE SPRING HOLDER		990 5003 8
2-022 79	2-01060-011	WASHER A		389 0070 9
2-023-1 70	5-04052-900	MUFFLER ASS*Y	2	792 0040 8
2-025 74	0-01802-200	MUFFLER COLLAR		705 0970 8
' '		TOTILER CULLAR	1	740 0080 5
2-076 71	7-01800-820	MUFFLER BUDY B COMP.	<b>1</b>	717 0333 6
2-027 99	0-11050-351	SCREW 5X35		717 0331 8
2-028 27	2-10050-012	SowASHER 5		790 1090 8
2-029 29	2-01050-011	WASHER 5		972 1012 4
2-030+1 73	2-01802-201	SPARK ARRESTER		972 0035 6
2-032 99	0-11040-081	SCREW 4X8	2	732 0070 9
			<b> </b> <sup>4</sup>	990 1026 3
2-033 35	7-32550-210	CENTER SPRING	1	150 0051 0
2-035 99	0-11040-081	SCREW 4X8		359 0051 5
2-036+1 11	6-32550-900	CHAIN TENSION BOLT ASSEV	l	970 1026 3
2-037 46.	2-32550-200	GUIDE PLATE B	1	116 0200 2
2-036 (22)	0-11040-051	SCREW 4X6		462 0190 2
2-039 79	3-24040-120	SPRING PIN 4X12	1 I	990 1025 4
				(*** 2015 f
2-040 97.	2-00050-011	SMALL WASHER 5	1	792 0009 1
2-041 37	3-32550-200	BRAKE ARM	1	373 0170 7
2-042 39	2-32550-200	STEP BULT A	1	382 0060 3
2-043 700	6-32551-201	NAME PLATE	1	906 2270 4
1				
	ļ			
	ļ		4 1	
	1		1	
	1			
1	f			
	]			
	1			
		•		
	ļ			
1				

#### FIG.3 CARBURETOR & CLEANER

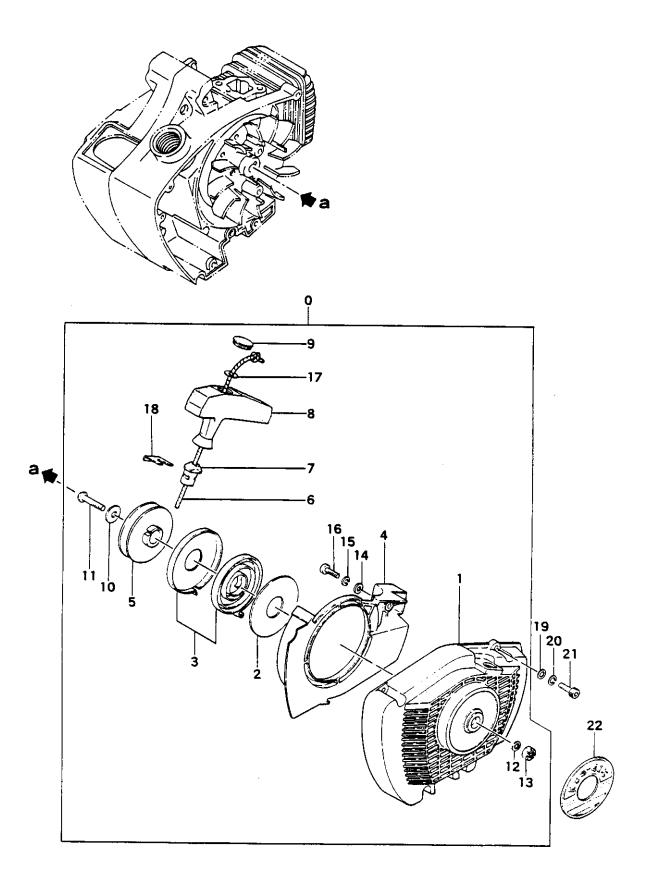


	RENCE INBER PROUCTION I INBER	R	/	1. 7
	1. A	PA.	QUANTITY SERIAL N	BER
	RENCE INBER PRODUCTION S INBER PRODUCTION S	PARTNAME		UNBE. SPARE PART
4	REGER OUGER	<b>NA</b>	ATT NOT	L QT LA
OFF	JANE OR JUNIE	ARI	QUANTITY SERVAL N	PARIMB
		<u>/ </u>	4 3	SINU
	FIG.3 CARB	URETOR & CLEANER		
3-001	1133-04050-201	HEAT SHIELD	11	133 0321 3
3-002	404-04050-800	CARBURETOR INSULATOR COMP.	1 -0158895	404 0390 4
3-002	404-04050-801	CARBURETOR INSULATOR COMP.	1 0158896-	404 0391 3
3-004		STUD BOLT 5X53 F.H.SCREW 5X25	2	100 0211 3
3-004	970-12050-281	F+H+SCREW 5X28	2 -0158895 2 0158896-	990 1183 1
		•		990 1216 2
3-005		CLEANER BODY	1	423 0560 8
3-007	700-32550-210	CHOKE VALVE CHOKE VALVE SHIM	1	700 2780 2
3-009	476-04050-200	BLOW OVER CHECK BOARD		708 0150 1
3-010	203-06000-200	PRIMARY CORD GROMMET		476 0200 3
3-011	391-74050-010	บทยาร	2	991 7009 7
3-012	254-12550 204			
2-013	1 490-32 550-201	THROTTLE HULDER Throttle Rod		256 0090 2
3-014		THRUTTLE LEVER		490 0191 6
3-015	793-24050-200	SPRING PIN 5X20	li l	060 0450 5 993 2022 7
3-016	773-24040-200	SPRING PIN 4X20	1	973 2021 8
3-017	107-32550-201	CHUKE ROD HOLDING RUBBER	1	70.7 0060 8
3-018	704-32550-810	CHOKE BUTTON COMP.	<b>.</b>	
3-019	793-55030-002	STUP RING 3		704 0061 6
3-020	066-32300-201	STUPPER SPRING		066 0420 6
3-021	064-32300-201		1	064 0050 1
3-022	420-04050-800	CLEANER ELEMENT COMP.	1	420 0190 6
3-023	0514323504201	CLEANER COVER	1	051 0220 Z
3-024	156-32550-800	CLEANER CAP KNUB COMP.	1	156 U240 Z
3-025	979-67003-000	U-RING P3	li l	279 6701 3
3-026	259-32350-202	THROTTLE LOCK LEVER	1	259 0100 3
3-027	797-10050-012	THROTTLE LOCK SPRING	1	261 0101 9
3-029	990-11050-141		2	792 1012 4
1			2	790 1068 9
3-030	061-32350-203	THROTTLE LEVER SPRING	1	0 0 0 0 1 0 1 0 0
3-031		SMALL WASHER 5	z	992 0009 1
3-033	772-10050-012 770-11050-181	SOWASHER 5	2	992 1012 4
3-034	402-04019-211	CARBURETOR GASKET	2	970 1073 1
3-040	912-32550-200	CLEANER COVER MARK	1	912 0270 1
	1			
				<u> </u>

•

•

## FIG.4 RECOIL STARTER

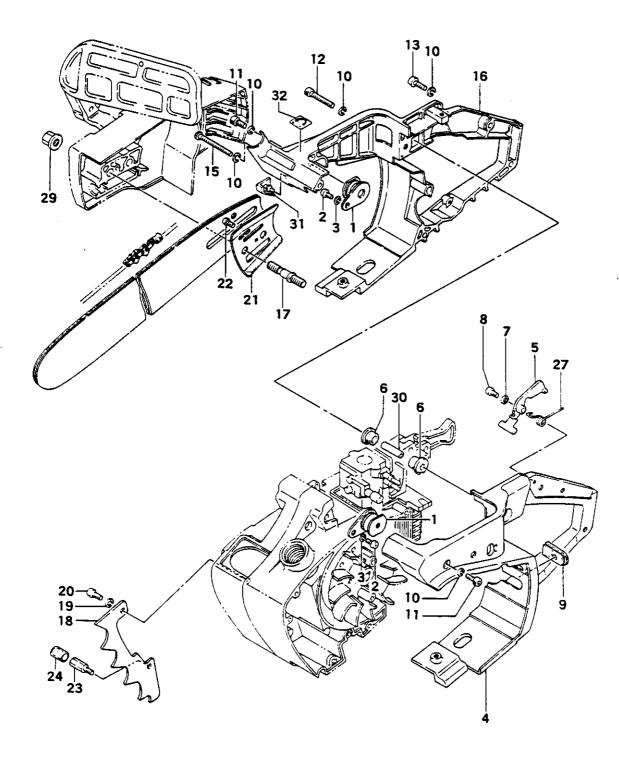


REFERENCE REFERENCE PRODUCTON PA	PART WAME	QUANTITY	UMBER SPAREPART
FIG.4   RECOIN     4-000   756-04050-901     112-04050-800   112-04050-800     4-002   927-04060-210     4-003   778-00601-900     4-004   145-01850-202     4-005   774-00601-806     4-006   793-01800-200     4-007   780-11600-201     4-008   795-11600-202     4-009   833-10207-200     4-010   972-08050-006     4-011   970-11050-251     4-012   972-20050-006     4-013   991-20050-011     4-014   992-00050-011     4-015   972-10050-012     4-016   970-11050-251     4-017   775-11600-200     4-017   775-11600-200     4-019   972-0050-011     4-019   972-0050-011	L STARTER RECOIL STARTER ASS'Y FAN CASE COMP. RECOIL SPRING CASE COVER RECOIL SPRING CASE ASS'Y COVER STARTER ROPE REEL COMP. STARTER ROPE 3.5X960 ROPE GUIDE STARTER HANDLE STARTER HANDLE CAP SPECIAL WASHER 5 S.SCREW 5X25 SCREW 5X25 SCREW 5X25 SCREW 5X25 SCREW 5X25 SCREW 5X25 SCREW 5X25 SCREW 5X24 ROPE STOPPER HANDLE GUIDE HOLDER METAL SMALL WASHER 5 S.WASHER 5 S.	1 1 1 1 1 1 1 1 1 1 1 1 1 1	756 0780 7   112 1610 2   927 0071 1   778 0120 1   145 0000 8   774 0031 6   783 0070 1   780 0120 9   785 0140 7   633 0000 8   992 0068 4   994 3015 3   990 1082 9   992 2004 4   991 2001 0   992 0009 1   792 1012 4   970 1068 9   775 0050 4   781 0000 8   792 1012 4   970 5006 5   715 0360 8

,

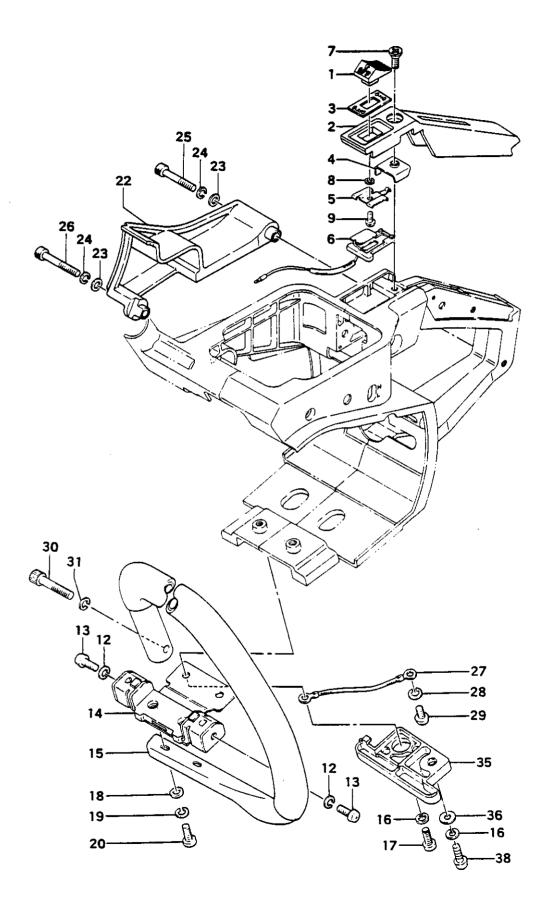
•

#### FIG.5 REAR HANDLE



				<u> </u>	
	INDER PROUCTON	ART		QUANTITY SERVAL	
	RENCE UNBER PROUGER	PARTNAME			MBEI
	RETER JULER	NAME		QUANTITY SERIAL P	UNBE SPARE PART
LEE	UND ROUND	ART		IAM' ERIAL	ARENBE
_ A+ 4	4 P. M.	pr.		au 50	SP'NU.
	FIG.5 RAER	HANDLE			
5-001		SIDE DAMPER COMP.	2		222 0050 7
5-002	790-11050-121		2		990 1065 2
5-003	972-10050-012		2		992 1012 4
5-004		HANDLE/REAR A	L		010 0590 1
5-005	257-32050-202		1	1	257 0020 0
5-006	270-32550-200	SAFETY DAMPER	2		250 0070 6
5-007	772-01030-011	WASHER 3	1		992 0028 6
5-008	990-11030-081		i		990 1014 8
5-009	202-01800-201	SECONDARY CORD GROMMET	ī		202 0051 0
5-010	972-10050-012		5	[	972 1012 4
5-011	970-51050-153	HEX. HOLE BOLT 5X15	2		990 5006 5
5-012	990-51050-353	HEX. HOLE BOLT SX35	1		990 5017 1
5-013	990-11050-161	SCREW STA			
5-015	990-11050-451		1		970 1070 4
5-016		HANDLE/REAR B	L		970 1098 0
5-017		CHAIN BAR STUD BULT	1		011 0220 0
5-018	460-32350-210	SPIKE	2		101 0130 2
5-019	992-10050-012		li		460 0132 4 992 1012 4
5-020	000 11000 111				
5-020	990-11050-121		1		990 1065 2
5-022		GUIDE PLATE A	1		461 0240 3
5-023	990-11040-061		1		990 1025 4
5-024		CHAIN CATCHER	1		125 0022 4
5-027	700-01012-018		1		700 0270 2
	200-52050-200	SAFETY SPRING	1	[	258 0090 6
5-027	121-32530-200	CHAIN BAR CLAMP NUT	2		121 0140 5
5-030	251-32350-200	SAFETY DAMPER COLLER	1 i		251 0210 7
5-031	240-32550-200		li	C193853-	240 0070 3
5-032		OIL ADJUSTING MARK	lī	L193853-	722 0010 6
	1		ľ		
1					
ł					
1			ł		
1					
1			1	1	
l l	1			1	
ł			Ì		
-				L	1 1

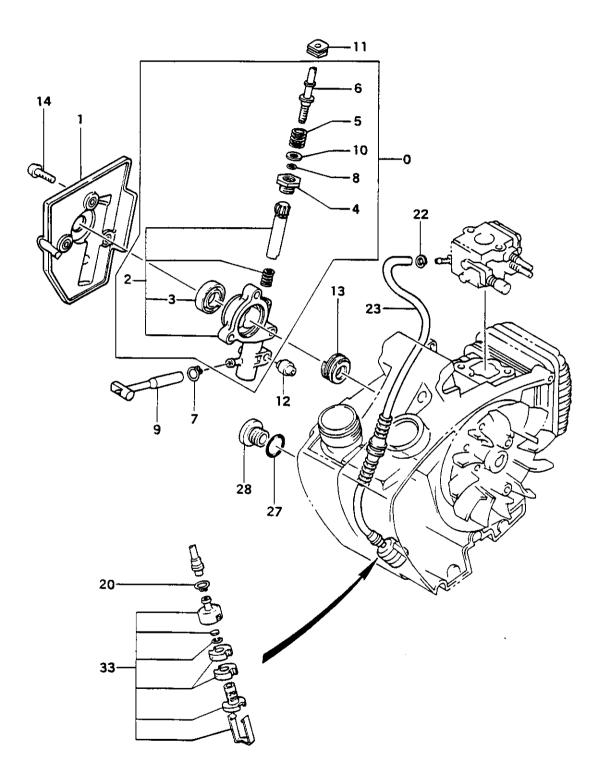
#### FIG.6 HANDLE & STOP SWITCH



REFE	RENCE INBER PRODUCTION P	ART PART WAME	QUANTIT	SERIAL NUMBER SPARER
		LE & STOP SWITCH		
6-001	258-04015-202	STOP BUTTON	1	258 0001 2
6-002	226-32050-200	HANDLE GRIP B	1 I	226 0060 2
6-003	925-32350-200	ON-OFF MARK	1	925 0040 8
6-004	272-04015-204	GROUND TERMINAL	1	272 0001 6
6-005	261-01800-201	STOP BUTTON TERMINAL	1	261 0010 4
6-006	178-01800-804	STUP CURD COMP.	1	178 0311 3
6-007	990-12050-151	F.H. SCREW 5X15	1	990 1181 3
5-008	972-00040-011	SMALL WASHER 4	l l l	992 0008 2
6-009	990-11040-061		i	970 1025 4
5-01Z	992-10050-012		2	992 1012 4
6-013	990-11050-121		z	990 1065 2
5-014		DAMPER FRONT COMP.	ī	219 0140 9
5-015	209-32550-001	FRONT HANDLE COMP.		209 0120 2
5-016	972-10050-012		z	972 1012 4
6-017	990-11050-121		i l	970 1065 2
6-018	992-01050-011		2	992 0035 6
6-017	992-10050-012		z	992 1012 4
6-020	990-11050-161		ž	990 1070 4
5-072	800-12350-802	REAR HAND GUARD	1	800 0081 3
6-023		SHALL WASHER 5	2	992 0009 1
5-0Z4	992-10050-012		2	992 1012 4
5-025		HEX. HULE BOLT 5x30		970 5016 2
6-026		HEX. HOLE BOLT 5X40		990 5018 0
-027		GROUND CORD COMP.	i	274 0000 1
6-029	972-10050-012	S.WASHER 5	1	992 1012 4
5-029	970-11050-101		li l	990 1062 5
5-030		HEX. HULE BOLT 6X30	li l	990 5023 2
5-031	792-10060-012		i i	992 1019 7
5-035		EARTH CURD COVER	1i	777 0020 7
5-036	992-01050-011		i	972 0035 6
-03a	990-11050-161	SCREW 5X16	1	970 1070 4

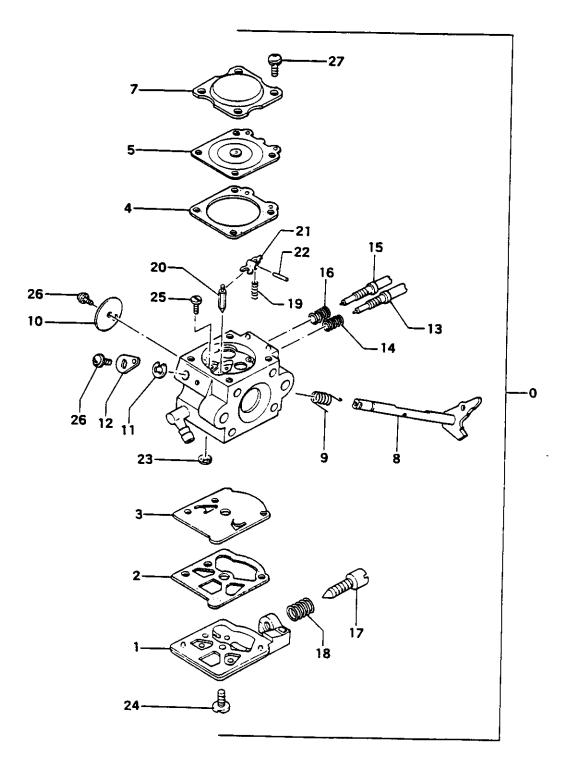
•

FIG.7 OIL PUMP



	RENCE NUMBER PRODUCTION P	PARTNAME	QUANTI	SERIAL NUMBER SPARER
	FIG.7 OIL P			
7-000	4	UIL PUMP CASE ASSTY	1	088 0110 0
7-001		OIL PUMP COVER COMP.	1	097 0050 1
7-002	145-32550-800		1	145 0080 4
7-003		UIL SEAL ACI3246	11	999 6618 0
7-004		OIL PUMP ADJUST CAP		503 0120 3
7-005	502-32550-200	ADJUSTER SPRING	1	502 0140 0
7-006	501-32550-200	OIL PUMP ADJUSTER	1	501 0190 8
7-007	680-03113-200	CLIP 7.5	1	680 0140 1
7-008	779-67005-000		1	779 6703 1
7-009	515-32550-200	OIL PIPE A	1	515 0060 5
7-010	792-01050-011	WASHER 5	1	992 0035 6
7-011	+88-32550-200	UIL ADJUST GROMMET	1	488 0120 1
7-012	622-00604-201	AIR PIPE	1	622 0020 0
7-013	084-32350-200	SCREW GEAR	ī	084 0020 6
7-014	790-11050-221	SCREW 5X22	3	990 1080 1
7-020	680-04017-210	CLIP 7	i i	680 0162 3
7-022	690-00731-201	CLIP	i	680 0080 6
-023	678-04050-201	RUBBER PIPE	1	678 0270 8
1-027	977-67012-500	Q-RING P12+5		999 6715 6
7-G2.5	525-32350-201			525 0070 5
7-033		PUMP FILTER BODY ASS Y		675 0210 5

## FIG.8 CARBURETOR



	RENCE UNBER PROUCTION F	ART		TY NUMBER SPARE PART
	RENCE INDER PROUCTION F	PART NAME		WBER
	at the state	NAME	QUANTI	TY SERIAL NUMBER SPAREPART
LE GE	INP 200 NBL	ART	IANY	RIAL
Phr M	5 P. M.	pr	( QU.	SE SPAU
		URETOR		
		-		
8-000		CARBURETOR ASS Y	1	455 2340 9
9-001	575-25010-200		1	575 0150 7
8-0C2	577-25007-200	PUMP GASKET	11	577 0090 8
8-003	576-25006-200	PUMP DIAPHRAGH	1	576 0070 7
	475-25001-200	DIAPHRAGH GASKET	1 ]	475 0080 6
8-005	414-22001-800	METERING DIAPHRAGM COMP.	1	474 0070 2
6-007	476-25006-200	DIAPHRAGH COVER		676 0130 1
8-008	464-25016-800	THROTTLE SHAFT COMP.	i i	476 0130 1
8-009	496-25007-200	THROTTLE SPRING	li l	464 0140 1 486 0060 2
8-010	488-25012-200	THROTTLE VALVE	li l	488 0100 7
8-011	449-25007-200		li l	489 0050 6
8-012	491-25007-200	THROTTLE LEVER	i l	491 0040 6
			-	
8-013	460-25016-200	HIGH ADJUST SCREW	11	460 0260 0
8-014	485-25003-200	HIGH ADJUST SPRING	11	485 0070 2
8-015	461-25016-200	LOW ADJUST SCREW	1	461 0250 0
8-016	623-25001-200	HIGH/LUW ADJUST SPRING	1	623 0170 5
8-017	462-25016-200	IDLE ADJUST SCREW	L	462 0200 2
8-010	463-25006-200	IDLE ADJUST SPRING	1	463 0070 2
8-017	477-25007-200	VALVE SPRING		
8-020	603-25001-200			477 0080 0
8-021	473-25001-200	IVALVE MINGE		603 0290 6
8-022	605-25001-200			473 0060 8
8-023	578-25006-200			605 0230 8
8-024	514-25001-200			578 0030 3
				514 0010 3
8-025	546-25001-200	HINGE PIN SET SCREW	1	546 0030 0
8-026	467-25003-200	SHUTTER SCREW	z	467 0010 8
8-027	548-25014-200	SET SCREW	4	548 0040 1
1				
1				
	1			
1				
1				
]				
J				
L	L	L	1 1	

......

.....

------

------

.....

