# Service Manual Flashlight

Model No. EY3740

USA EUROPE OCEANIA

#### A WARNING

This service information is designed for experienced repair technicians only and is not designed for use by the general public. It does not contain warnings or cautions to advise non-technical individuals of potential dangers in attempting to service a product. Products powered by electricity should be serviced or repaired only by experienced professional technicians. Any attempt to service or repair the product or products dealt with in this service information by anyone else could result in serious injury or death.

#### IMPORTANT SAFETY NOTICE =

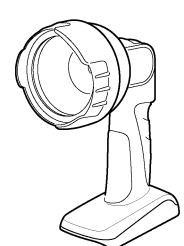
There are special components used in this equipment which are important for safety. These parts are marked by  $\triangle$  in the Schematic Diagrams, Circuit Board Diagrams, Exploded Views and Replacement Parts List. It is essential that these critical parts should be replaced with manufacturer's specified parts to prevent shock, fire or other hazards. Do not modify the original design without permission of manufacturer.

### TABLE OF CONTENTS

	PAGE
1 Warning	2
2 Specifications	2
3 Schematic Diagram	2
4 Exploded View and Replacement Parts List	3



© 2007 Matsushita Electric Works, Ltd. All rights reserved. Unauthorized copying and distribution is a violation of law.



PAGE

## 1 Warning

Caution:

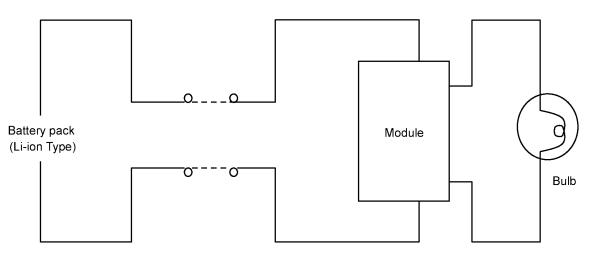
- Pb free solder has a higher melting point that standard solder; Typicall the melting point is 50 70°F (30 40°C) higher. Please use a soldering iron with temperature control and adjust it to 750 ± 20°F (400 ± 10°C). In case of using high temperature soldering iron, please be careful not to heat too long.
- Pb free solder will tend to splash when heated too high (about 1100°F / 600°C).

## 2 Specifications

#### MAIN UNIT

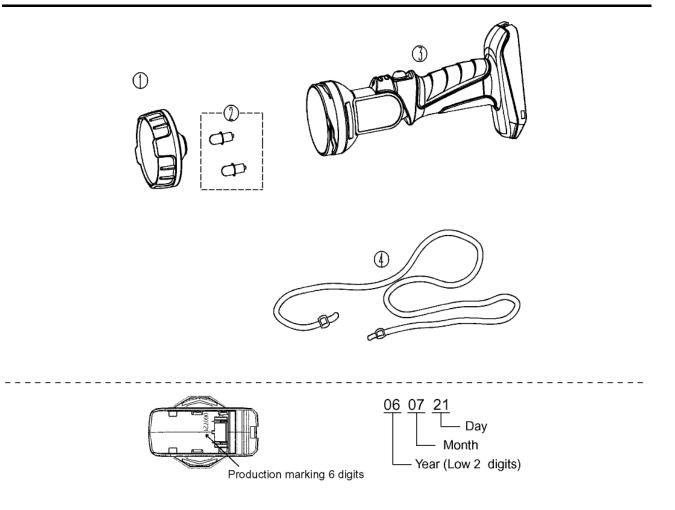
Bulb type	14.4V Xenon 0.55A
Size	279 × 124 × 90 mm (10-63/64" × 4-7/8" × 3-35/64")
Weight (with battery pack)	310 g (0.68 lbs)

## 3 Schematic Diagram



## 4 Exploded View and Replacement Parts List

Model No. : EY3740 Exploded View



Safety	Ref. No.	Part No.	Part Name & Description	Q'ty	Remarks
	1	WEY3740H0547	HEAD LAMP COVER	1	
	2	WEY3740X7778	BULB	2	(14.4V 0.55A), (2PCS/PK)
	3	WEY3740K3038	BODY BLOCK	1	
	4	WEY3794K0277	SHOULDER STRAP	1	
	-	WEY3740K8008	INDIVIDUAL BOX	1	
	-	WEY3740K8108	OPERATING INSTRUCTIONS	1	

#### Model No. : EY3740 Parts List