

Illustrated Parts 1994-04 List 532141349

# **GTH 200**

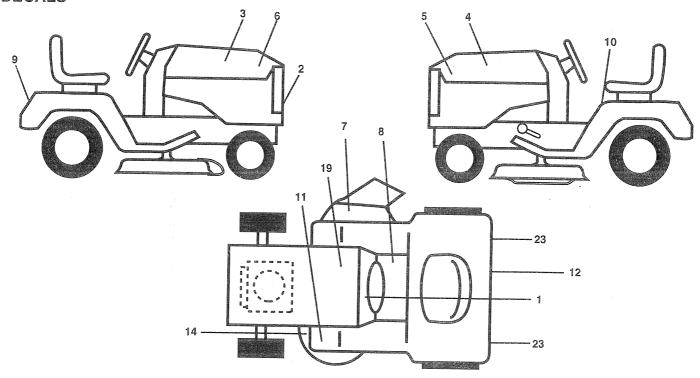
9540000682



**Repair Parts Manual** 

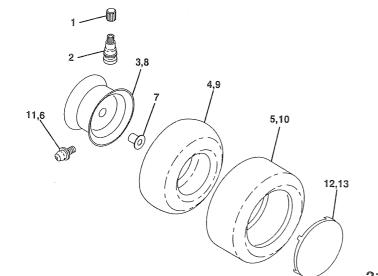
**Ride Mower** 

20 HP 50" TRACTOR - MODEL NO. GTH200 (HN20H50A), PRODUCT NO. 954 00 06-82 DECALS



KEY NO.	PART NO.	DESCRIPTION	KEY NO.	PART NO.	DESCRIPTION
1 2 3 4 5 6 7 8 9 10 11 12	532138956 532125989 532140728 532140729 532140869 532137259 532140837 532131582 532133795 532101892 532142342	Decal, Operating Instruction Decal, Grille Husqvarna "H" Logo Decal, Hood, RH Decal, Hood, LH Decal, Inst Hood LH GTH200 Hydro Decal, Insrt Hood RH GTH200 Hydro Decal, Warning Multi-Language Decal, Brake Parking Saddle Decal, Fender Decal, Caution Decal, Clutch/Brake Decal, D-Bar Ctrl. Mvt Hyd YT/GT		532139346 532121549 532106202 532138311 532141349 532141350 ssories not incl SH10 TA128 TS20 TA321 TR72 TR30	Decal, V-Belt Schematic Decal, Battery Reflector, Taillight Decal, Handle Lft Height Adjust (Lift Handle) Manual, Owner's (English) Manual, Owner's (French) uded with tractor: Sleeve Hitch Tire Chains 8HP Tiller #55 Wheel Weights 48" Dozer Blade 10" Plow

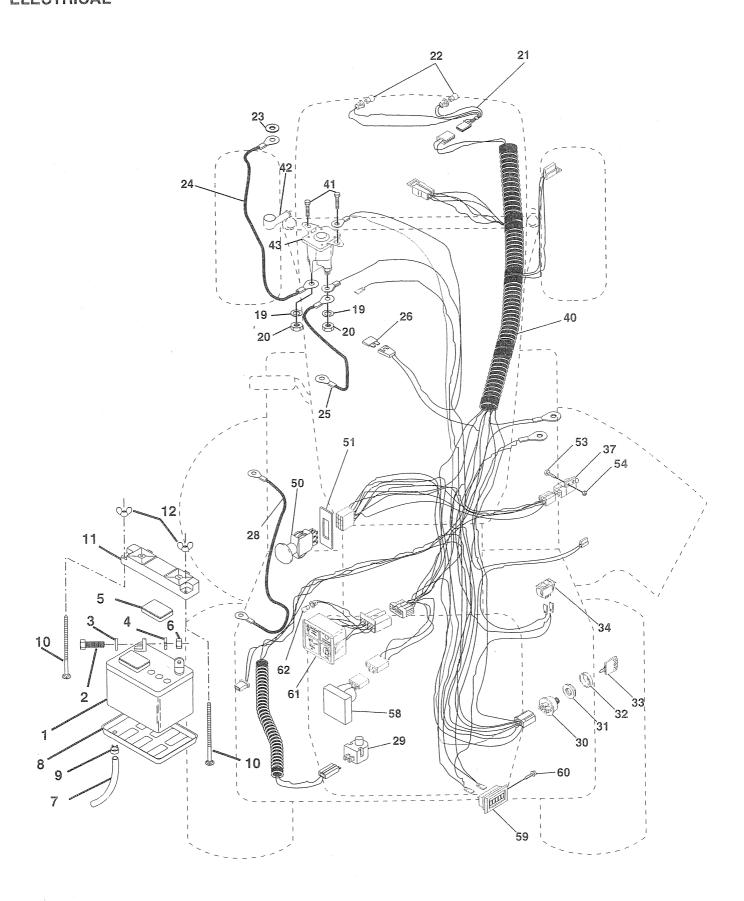
#### WHEELS & TIRES



KEY NO.	PART NO.	DESCRIPTION
7 8 9 10	532059192 532065139 532141624 532008134 532106230 532000278 532124959 532141625 532007154 532105588 532124860 532124578 532124579	Cap, Valve, Tire Stem, Valve Rim Assembly, Front Tube, Front (Service Item Only) Tire, Front Fitting, Grease Bearing, Flange (Front Wheel Only) Rim Assembly, Rear Tube, Rear (Service Item Only) Tire, Rear Fitting, Grease Cover Wheel 8" White Cover, Wheel 12" White

**NOTE:** All component dimensions given in U.S. inches 1 inch = 25.4 mm

20 HP 50" TRACTOR - MODEL NO. GTH200 (HN20H50A), PRODUCT NO. 954 00 06-82 ELECTRICAL

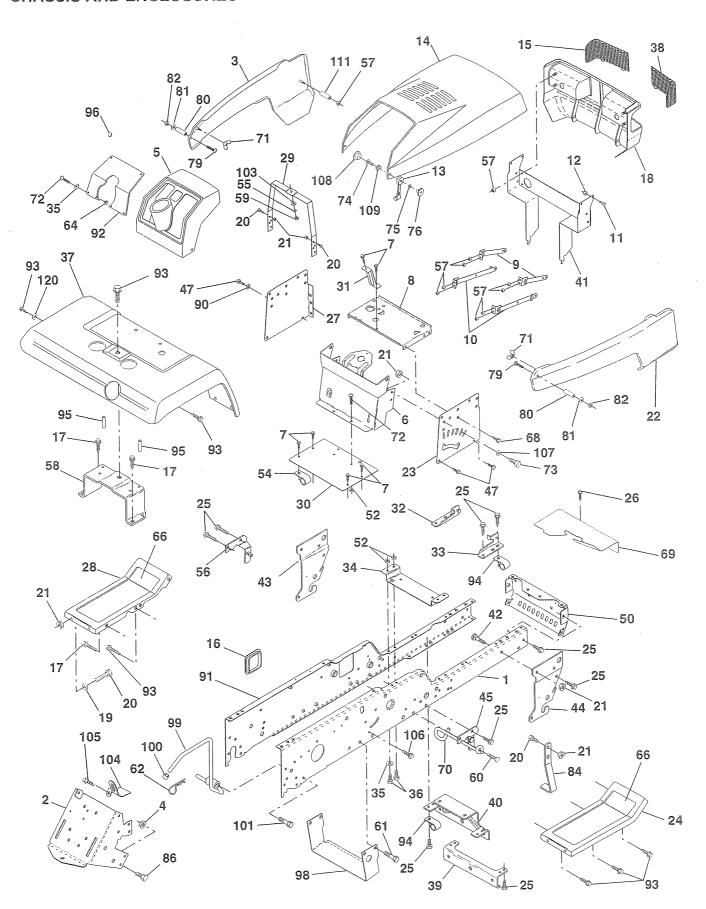


20 HP 50" TRACTOR - MODEL NO. GTH200 (HN20H50A), PRODUCT NO. 954 00 06-82 ELECTRICAL

KEY NO.		DESCRIPTION
123456789 1112921223425689 1112921223425689 31333470 412355555 5062	873350400 532127441 532004152 811150400 532124780 532124770 532108824 532124773 532121305 532140399 532140400 532141226 532140401 532110712 532109553 532140430 817720408 532131563 532138406 532131563 532138406 532140404 532140405 871031008 873951000 532127385	Battery Bolt Hex Head 1/4-20 x 3/4 Washer, Lock 1/4 Washer 9/32 x 5/8 x 16 Ga Caps, Battery Nut Fin Hex 1/4-20 Tube Plastic Tray, Battery Clamp, Hose Bolt, Carriage 1/4-20 x 7-1/2 Guard Terminal Nut, Wing 1/4-20 Washer, Lock 1/4 Nut, Jam Hex 1/4-20 Harness Socket Light Bulb Light Washer, Lock Int. Tooth 1/4 Cable, Starter Cable, Battery Fuse Cable, Ground Switch, Plunger Switch, Ign Nut, Ignition Switch Cover Switch Key Key Switch, Light Intlk Switch Harness Ign. Screw 1/4-20 x 1/2 Cover, Terminal Red Solenoid Switch, PTO Ring Retainer PTO Screw Hex Washer Hd #10-32 x 1 Nut Keps #10-32 Sensor Lo-Volt Meter Hour Screw #10-24 x 1/2 Light Pkg Asm Bullb, Light Pkg.

**NOTE:** All component dimensions given in U.S. inches 1 inch = 25.4 mm

20 HP 50" TRACTOR - MODEL NO. GTH200 (HN20H50A), PRODUCT NO. 954 00 06-82 CHASSIS AND ENCLOSURES



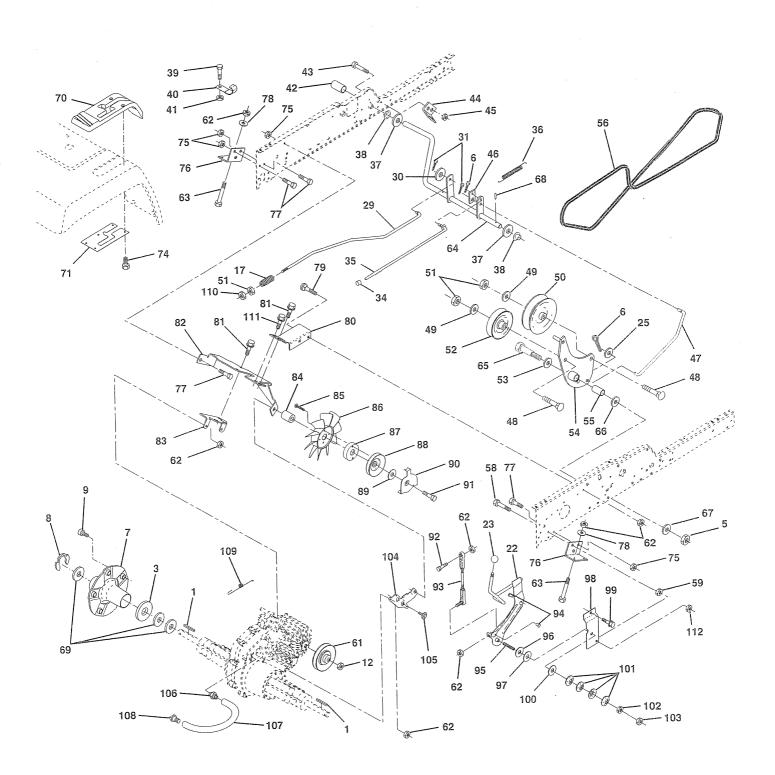
# 20 HP 50" TRACTOR - MODEL NO. GTH200 (HN20H50A), PRODUCT NO. 954 00 06-82 CHASSIS AND ENCLOSURES

KEY NO.		DESCRIPTION	KE\		
IVO.	140.	DESCRIPTION	NO.	NO.	DESCRIPTION
1	532140505	Rail, Frame RH	54	532126470	Clip, Insulated
2	532140506	Drawbar, Gt		819091216	Washer 9/32 x 3/4 x 16 Ga.
3	532143364	Panel Asm., Side LH	56	532138461	Bracket Asm., Susp Chassis Lh
4	873800700	Nut, Lock Hex 7/16 Unc	57	873510400	Nut Keps Hex 1/4-20
5	532140452	Dash, Plastic Black	58	532137113	Bracket Asm., Fender
4 5 6	532140638	Dash Asm., Lower	59	873220400	Nut Fin Hex 1/4-20
7	817720408	Screw, Thd Cut 1/4-20 x 1/2	59	873220400	Nut, Fin Hex 1/4-20
8	532140229	Support, Battery	60	817490620	Screw Thdrol 3/8-16 x 1-1/4
9	532104618	Strap, Asm. Hinge Front	61	817490612	Screw Thdrol. 3/8-16 x 3/4
10	532106784	Strap, Asm. Hinge Rear	62	532124788	Retainer Spring
11	532123481	Bolt Shoulder 1/4-20	64	873510500	Nut 5/16-18
12	873800400	Nut Crownlock 1/4-20	66	532108256	Pad, Footrest
13	532109808	Latch, Chute Blk	68	817490508	Screw, Thdrol 5/16-18 x 1/2
14	532125007	Hood Asm., Pnt	69	532140022	Shield, Heat
15	532124251	Lens, Headlight RH	70	532137159	
16	532121794	Cover, Access	71	532123198	Guide, Belt Mid Span
17	817490612	Screw, Thdrol 3/8-16 x 3/4	72		Nut, Plastic Locking Wing 1/4-20 Screw, Mach Trhd 5/16-18 x 3/4
18	532127320	Grille	73	874780616	Bolt, Fin Hex 3/8-16 x 1 Gr. 5
19	819131312	Washer 13/32 x 13/16 x 12 Ga.	74 74	874191008	Screw, Machine #10-24
20	874760616	Bolt, Fin Hex 3/8-16 x 1	75	810071000	Washer, Lock #10
21	873800600	Nut, Lock Hex W/Wsh 3/8-16 Unc	76	532125004	Nut, Weld #10-24
22	532143365	Panel Asm., Side RH	79	874981020	Screw, Machine #10-24 x 1/4
23	532121045	Panel, Dash Side RH	80	532007206	Spacer, Split
24	532124914	Footrest, RH	81	819070818	Washer 7/32 x 1/2 x 18 Ga.
25	817490612	Screw, Thdrol 3/8-16 x 3/4	82	873731000	Nut #10-24
26	817490512	Screw, Thdrol 5/16-18 x 3/4	84	532138952	Stop, Over Center Mower
27	532121046	Panel, Dash Side LH	86	874760716	Bolt, Fin Hex 7/16-14 Unc x 1
28	532124899	Footrest, LH	90	811050600	Washer, Lock External Tooth 3/8
29	532124130	Bracket, Support Dash	91	532140504	Rail, Frame Lh
30	532140493	Saddle	92	532141626	Plate, Silkscreen Dash
31	532137556	Brace, Support Steering	93	817490608	Screw, Thdrol 3/8-16 x 1/2
32	532141315	Bracket Asm., Frame Pivot Lh	94	532100207	Clip, Fuel Line
33	532141314	Bracket Asm., Frame Pivot Rh		532105531	Push Nut, Nylon
34	532136963	Bracket, Engine Support Rear	96	532125085	Plug, Hole
35	819111116	Washer 11/32 x 11/16 x 16 Ga.	98	532140503	Bracket Chassis Skid
36	874780512	Bolt, Fin Hex 5/16-18 x 3/4	99	532140871	Rod Asm. Bypass
37	532141449	Fender, Pnt.		532124236	Cap Brake Parking Red
	532124250	Lens Headlight LH	101	817490628	Screw Thdrol. 3/8-16 x 1-3/4
39	532136961	Bracket, Axle Front		810040400	Washer, Lock 1/4
40	532136962	Bracket, Support Axle/Engine		532142273	Bracket Lock Bypass
41	532140625	Support Asm. Grille		817490508	Screw Thdrol. 5/16-18 x 1/2
42	872140608	Bolt, Carriage 3/8-16 x 1	106	817580520	Screw Thdrol. 5/16-18 x 1.25
43	532136939	Bracket, Spnsn Front Lh		874780616	Washer 13/32 x 1 x 14 Ga.
44	532136940	Bracket, Spnsn Front Rh		532110356	Cap, Snap Black
45	532138460	Bracket Asm., Susp Chassis Rh		532110357	Cap, Washer Snap
47	817490608	Screw Thdrol 3/8-16 x 1/2	111	532001260	Spacer
50	532136575	Bracket, Chassis Front			•
52	873800500	Locknut, Hex W/Ins 5/16-18 Unc	NOT	E: All compo	nent dimensions given in U.S. inches
				, oompo	

**NOTE:** All component dimensions given in U.S. inches 1 inch = 25.4 mm

**REPAIR PARTS** 

20 HP 50" TRACTOR - MODEL NO. GTH200 (HN20H50A), PRODUCT NO. 954 00 06-82 GROUND DRIVE

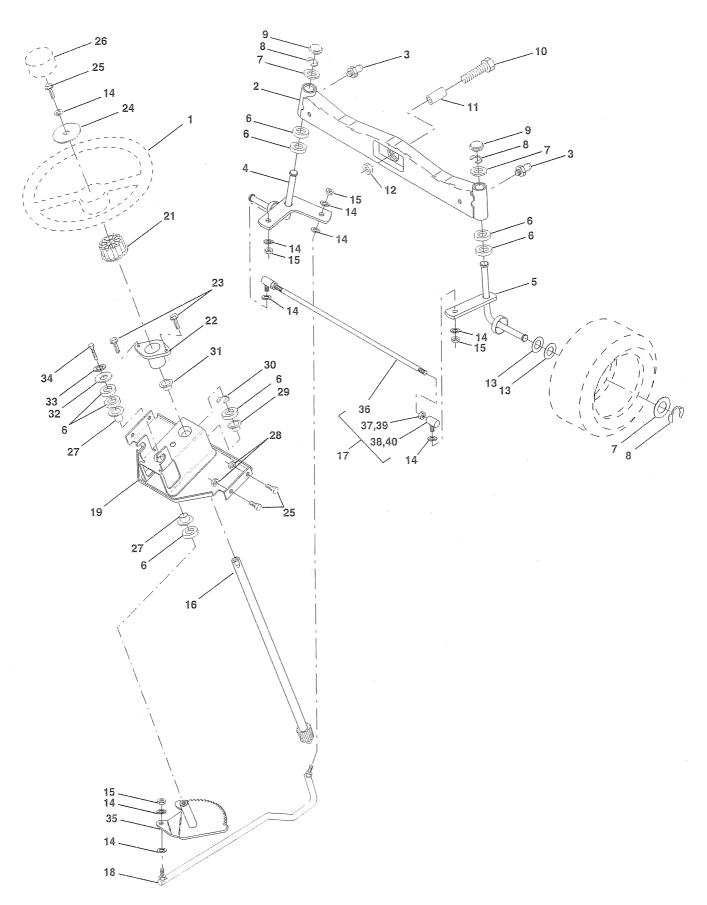


#### 20 HP 50" TRACTOR - MODEL NO. GTH200 (HN20H50A), PRODUCT NO. 954 00 06-82 **GROUND DRIVE**

	PART IO.	DESCRIPTION	KE\ NO.		PART NO.	DESCRIPTION
3 532 5 873 6 876 7 532 8 812 9 532 12 873 17 532 23 532 25 819 29 532 25 819 29 532 30 819 31 876 34 532 36 532 37 532 38 532 40 532 41 873 40 532 41 873 42 532 43 8747 44 532 45 532 47 532 48 873 49 8191 50 532 51 873 874 49 8191 50 532 51 873 61 532 53 532 61 532 62 873 63 8747 64 532 65 532 66 532 66 532 66 532 66 532	300400 121358 38228 10614 31413 31494 300600 39123 00207 38390 05706 40218 60724 20700 40488 00500 80548 37649 67609 40296	Key 1/4 x 2.5 Washer Thrust Axle Harden Nut Crownlock 3/8-16 Pin Cotter 1/8 x 3/4 Wheel Hub Asm. Ring E Bolt Hub Nut Hex Jam Toplock 1/2-20 Spring Rod Brake Shaft Arm Asm Knob Washer 13/32 x 13/16 x 16 Ga. Brake Rod Washer 13/32 x 3/4 Cap Plunger Rod Parking Brake Spring Extension Washer 25/32 x 1-1/4 x 16 Ga. Nyliner Screw Fin #10-24 x 1 Actuator Interlock Switch Nut Lock #10-24 Cover Pedal Bolt Hex Head 1/4-20 x 3/4 Bracket Interlock Nut Lock W/Insert 1/4-20 Retainer Spring Clutch Rod Bolt Carriage 3/8-16 x 1-3/4 Gr. 5 Washer 13/32 x 7/8 x 13 Ga Pulley Idler Flat Nut Lock Hex 3/8-16 Pulley Idler Grooved Washer Hartdened Clutch Arm Asm Bearing, Idler V-Belt Bolt Fin Hex 7/16-14 x 1-1/2 Nut Hex 7/16-14 Pullery Transaxle Locknut Hex W/Washer Insert Bolt Fin Hex 5/16-18 x 3 Shaft Asm Brake Parking Clutch Bolt Shoulder Washer Hardened	96 97 98 99 100 101 102 103 104 105 106 107 108 110 111 112	5 5 5 8 5 5 5 8 5 5 5 5 8 5 5 5 5 8 5 5 5 5 5 8	32140343	Pin Roll Washer Console Hydro Fender Plate Console Shift Screw, Hex Wsh Hi-Lo 1/4-1/2 Nut Lock Hex 7/16 Bracket Transaxle Bolt Fin Hex 7/16-14 x 1 Washer 11/32 x 3/4 x 12 Ga. Bolt Carriage 5/16-18 x 5/8 Bracket Torque RH Screw Thdrol 3/8-16 x 3/4 Bracket Mount Torque/Fan Strap Torque Mid Spacer Screw #10-24 x 1-1/4 Fan 7" Hydro Adapter Fan Pulley Idler Washer 13/32 x 13/16 x 12 Ga. Keeper Belt Screw Thdrol 3/8-16 x 2-3/4 Bolt Fin Hex 5/16-18 x 1.75 Link Shift Asm Fastner Christmas Tree Screw Set 5/16-18 x 1.75 Washer Nickel Plated Bearing Trust Bracket Shift Screw Thdrol 3/8-16 x 1-1/2 Washer Compression Washer Bellville Nut Hex Jam 5/16-18 Bracket Idler Screw Tap 1/4-20 x 1/2 Fitting Vent Hose Vent Hose Cap Vent Spring Return Brake Nut, Hex Jam 3/8-16 Screw, Hinge Nut, Crownlock 7/16-14 Transaxle Hydro
67 81913	31312	Washer 13/32 x 13/16 x 12 Ga		100m 19	1 inch = 25.4	nt dimensions given in U.S. inches

**NOTE:** All component dimensions given in U.S. inches 1 inch = 25.4 mm

20 HP 50" TRACTOR - MODEL NO. GTH200 (HN20H50A), PRODUCT NO. 954 00 06-82 STEERING ASSEMBLY

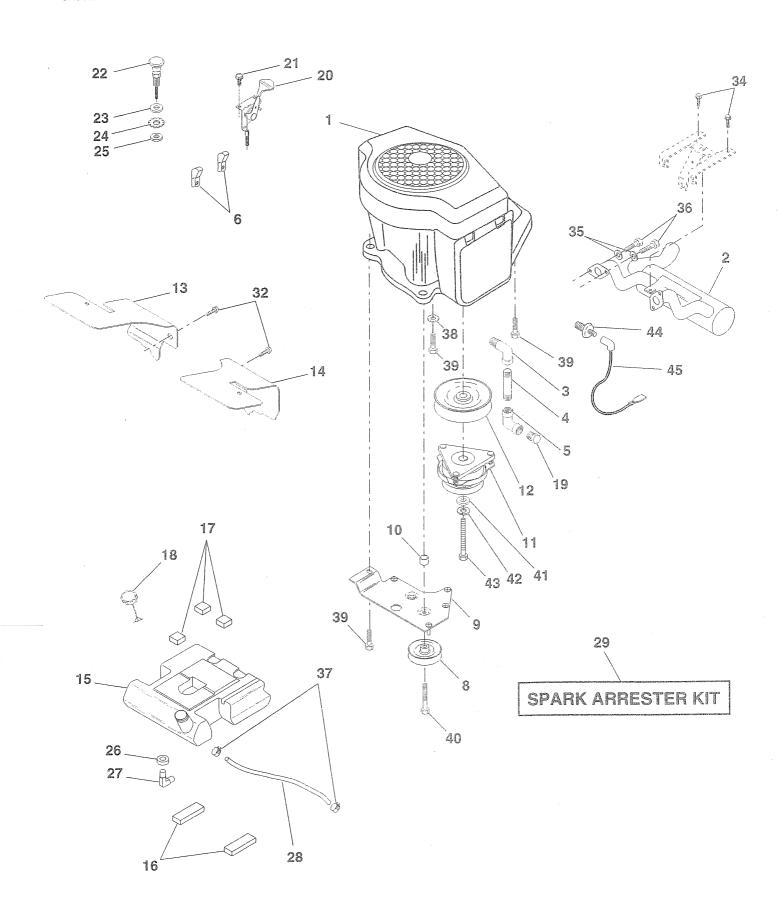


20 HP 50" TRACTOR - MODEL NO. GTH200 (HN20H50A), PRODUCT NO. 954 00 06-82 STEERING ASSEMBLY

1 500104445	KE NO
1 532124415 2 532137094 3 532124836 5 532136960 5 532136959 6 532124956 7 532121748 8 812000029 9 532121232 10 874781044 11 532136518 12 873901000 13 532121749 14 810040600 15 873610600 16 532104591 7 532137347 18 532137347 18 532137347 19 532138053 21 532100711 22 5321244720 23 817431008 24 819133808 25 874780616 26 5321244937 28 873800600 29 532104239 30 812000034 31 532138136 32 819111610 33 810040500 34 874760512 35 532138059 36 532137156 37 873360600 34 874760512 35 532138059 36 532137156 37 8733700600 40 532109851  Mheel, Steering Axle Asm., Front Fitting, Grease Spindle Asm, LH Bearing, Race Thrust Harden Washer 25/32 x 1-5/8 x 16 Ga. Ring, Klip #T5304-75 Cap, Spindle Bolt, Fin Hex 5/8-11 x 2-3/4 Spacer, Brg. Axle Front Nut, Lock Flange 5/8-11 Unc Washer 25/32 x 1-1/4 x 16 Ga. Washer, Lock Hvy Hlcl Spr 3/8 Nut, Fin Hex 3/8-24 Unf Shaft Asm., Steering Rod Asm., Tie Ball J Ball Vgt (Inc. Key No. 36-40) Draglink, Ball Joint Solid Vgt Support Asm., Steering Vgt Adapter, Wheel Steering Bushing, Strg. Blk Screw, Slftp #10-16 x 1/2 Ty-b Washer 13/32 x 2-3/8 x 8 Ga. Bolt, Fin Hex 3/8-16 x 1/2 Ty-b Washer 13/32 x 2-3/8 x 8 Ga. Bolt, Fin Hex 3/8-16 x 1/2 Ty-b Washer 13/32 x 2-3/8 x 8 Ga. Bolt, Fin Hex 3/8-16 x 1/2 Ty-b Washer 13/32 x 1-1/4 x 10 Ga. Washer, Lock Hex W/Wsh 3/8-16 Unc Bearing, Clo. Strg. Nut, Lock Hex W/Wsh 3/8-16 Unc Bearing, Flange Ring, Klip Truarc #5304-75 Bushing, Nyliner Snap Washer 11/32 x 1 x 10 Ga. Washer, Lock Hex W/Wsh 3/8-16 Unc Bearing, Clo. Strg. Nut, Lock Hex W/Wsh 3/8-16 Unc Bearing, Col. Strg. Nut, Lock Hex W/Wsh 3/8-16 Unc Bearing, Col. Strg. Nut, Lock Hex W/Wsh 3/8-16 Unc Bearing, Col. Strg. Nut, Lock Hex W/Wsh 3/8-16 Unc Bearing, Col. Strg. Nut, Lock Hex W/Wsh 3/8-16 Unc Bearing, Flange Bolt, Fin Hex 3/8-24 Unf Shaft Asm., Steering Bushing, Strg. Blk Screw, Slftp #10-16 x 1/2 Ty-b Washer 13/32 x 2-3/8 x 8 Ga. Bolt, Fin Hex 3/8-16 x 1/2 Ty-b Washer 13/32 x 2-3/8 x 8 Ga. Bolt, Fin Hex 3/8-16 x 1/2 Ty-b Washer 13/32 x 2-3/8 x 8 Ga. Bolt, Fin Hex 3/8-16 x 1/2 Ty-b Washer 13/32 x 2-3/8	4 5 6 7 8 9 10 11 12 13 14 15 16 17 18 19 12 23 24 25 6 27 8 9 30 1 32 33 34 35 36 37 38 39 40

**NOTE:** All component dimensions given in U.S. inches 1 inch = 25.4 mm

**20 HP 50" TRACTOR - MODEL** NO. GTH200 (HN20H50A), PRODUCT NO. 954 00 06-82 ENGINE

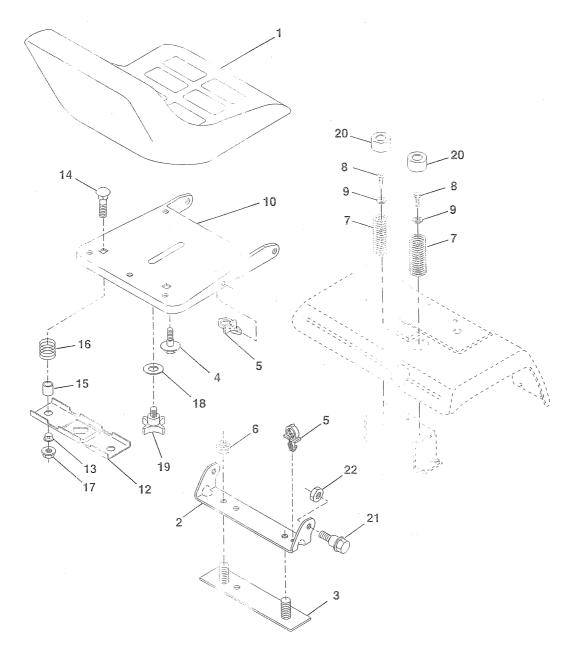


20 HP 50" TRACTOR - MODEL NO. GTH200 (HN20H50A), PRODUCT NO. 954 00 06-82 ENGINE

KE NC		DESCRIPTION
1 2		Engine Kohler, Model No. MV20S Muffler Asm Kohler VGT
345689 1011 1213 1415 1617 1819	813280328 813200300 532138129 532121361 532138559 532105432 532137140 532136907 532138486 532138487 532141070 532109227	(Inc. Key No. 34) Elbow Street 3/8 NPT Nipple Pipe 3/8NPT X 3 - 1/2 Elbow STD 90 Degree 3/8 - 18 NPT Clamp Tube Double Engine Pulley V-Idler Stop Keeper Asm VGT Bushing Clutch Electric Pulley Engine VGT Elect Clutch Baffle Air LH Koh VGT Baffle Air RH Koh VGT Tank Fuel W/Sym Vented Pad Spacer Pad Spacer Cap Asm Fuel W/Sym Vented Plug Oil Drain
20 21 22 23 24 25 26 27 28 29 32 33 33 33 43 43 44 44 45	532142168 817720410 532138672 819131316 811050600 873610600 532124952 532139277 532124703 532132920 817490508 817720408 810040500 874570512 532123487 811050600 817490652 532126197 810040700 871170768 532142320 532142321	(Order From Engine Manufacturer) Control Throttle Screw Hex Thd Cut 1/4 - 20 X 5/8 Control Choke Washer 13/32 X 13/16 x 16 Ga Washer Ext Tooth 3/8 Nut Fin Hex 3/8 - 24 UNF. Bushing Stem Tank Fuel Fuel Line Spark Arrester Kit Screw Thdrol 5/16 - 18 X 1/2 Screw Thd Cut 1.4 - 20 x 1/2 Washer Lock 5/16 Screw Hex 5/16 - 16 UNC X 3/4 Clamp Hose Lockwasher Ext Tooth 3/8 Screw Thdrol 3/8 - 16 X 1 - 1/2 TT Screw Thdrol 3/8 - 16 X 3 - 1/4 Washer 1-1/2 OD X 15/32 ID X .250 Washer Lock 7/16 Bolt Hex 7/16-20 X 4-1/4 Ga 5 Switch Oil Sentry Kohler Wire Lead Sentry Kohler

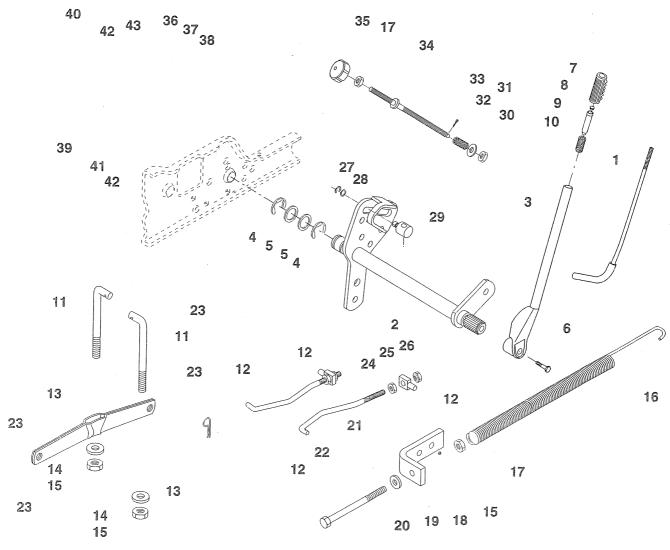
**NOTE:** All component dimensions given in U.S. inches 1 inch = 25.4 mm

20 HP 50" TRACTOR - MODEL NO. GTH200 (HN20H50A), PRODUCT NO. 954 00 06-82 SEAT ASSEMBLY



KEY NO.	PART NO.	DESCRIPTION	KEY NO.	7	PART NO.	DESCRIPTION
1 2 3 4 5 6 7 8 9 10 13	532141525 532140551 532140675 532127018 532140407 873800600 532124181 817490508 819131614 532140552 532121246 532121248	Seat Bracket, Pivot Seat Strap, Fender Bolt, Shoulder 5/16-18 X .62 Clip, Push In Loicknut 3/8-16 Unc Spring, Seat Cprsn Screw, Thdrol 5/16-18 X 1/2 Washer 13/32 X 1 X 14 Ga. Pan, Seat Bracket, Mounting Switch Bushing, Snap	14 15 16 17 18 19 20 21 22 <b>NO</b> T	55585558	72050411 32121249 32123740 32123976 19171912 32120068 32124238 32139888 73680500 : All compo 1 inch = 25	Bolt, Carriage 1/4-20 X 1-3/8 Spacer, Split Spring, Cprsn Nut, Lock 1/4 Lge Flg Gr. 5 Washer 17/32 X 1-3/16 X 12 Ga. Knob, Seat 1/2-13 Unc Cap, Spring Seat Bolt, Shoulder 5/16-18 Unc Nut, Crownlock 5/16-18 Unc ment dimensions given in U.S. inches

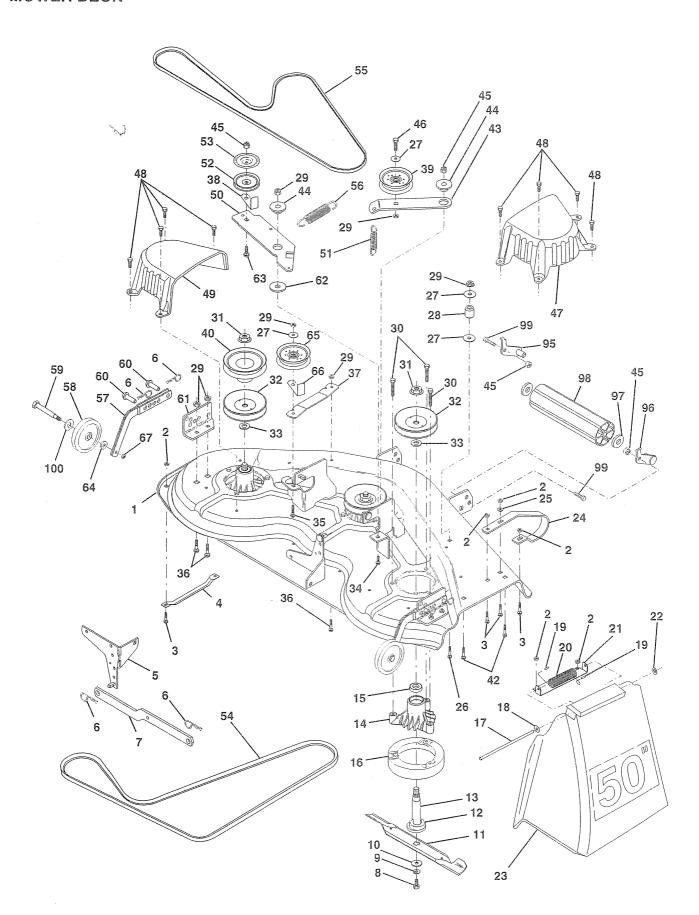
20 HP 50" TRACTOR - MODEL NO. GTH200 (HN20H50A), PRODUCT NO. 954 00 06-82 LIFT ASSEMBLY



KEY PART NO. NO.	DESCRIPTION	KEY PART NO. NO.	DESCRIPTION
1 53212100 2 53213729 3 53212100 4 81200002 5 81929201 6 87478062 7 53212563 8 53212452 9 53212236 10 53212487 11 53214236 12 53212466 13 53213986 14 53214030 15 87380060 16 53212468 17 87335060 18 53214336 19 81913131 20 53200532 21 87476061 22 53212721 23 53212467	Shaft Asm., Lift Vgt Lever Asm., Lift Rh E-Ring Truarc #5133-87 Washer 29/32 x 1-1/4 x 16 Ga. Bolt, Fin Hex 3/8-16 x 1-1/2 Grip, Handle Fluted Button, Plunger Plunger, Lever Lift Spring 2-1/8" Link Lift Retainer, Spring Arm, Suspension Vgt Bearing Nut, Lock Hex W/Wsh 3/8-16 Unc Spring Asm., Assist Lift Nut, Hex Jam 3/8-16 Unc Bracket, Spring Assist Washer 13/32 x 13/16 x 16 Ga. Bolt, Adjust Spring Assist Bolt, Fin Hex 3/8-16 x 1 Link, Front	24 873350800 25 532130171 26 873800800 27 812000037 28 819151216 29 532110810 30 532110807 31 819131016 32 532137150 33 876020308 34 532137167 35 532138057 36 817490612 37 532120529 38 532138346 39 532123935 40 874780516 41 810040500 42 819112410 43 532123934 NOTE: All compon 1 inch = 25	Nut, Jam Hex 1/2-13 Unc Trunnion Nut, Lock W/Wsh 1/2-13 Unc Ring, Klip #T5304-37 Washer 15/32 x 3/4 x 16 Ga. Trunnion, Dp Stop Dbl Thds Plt Nut, Special Washer 13/32 x 5/8 x 16 Ga. Spring, Compression Inf Hgt Pin, Cotter 3/32 x 1/2 Rod, Adj Lift Knob, Inf 3/8-16 Unc Screw, Thdrol 3/8-16 x 3/4 Washer, Nylon Pointer, Pnt Height Indicator Plug, Hole Bolt, Fin Hex 5/16-18 x 1 Washer, Lock Hvy Hlcl Spr 5/16 Washer 11/32 x 1-1/2 x 10 Ga. Scale, Indicator Height ment dimensions given in U.S. inches

A P

**20 HP 50" TRACTOR - MODEL NO. GTH200 (HN20H50A), PRODUCT NO. 954 00 06-82** MOWER DECK

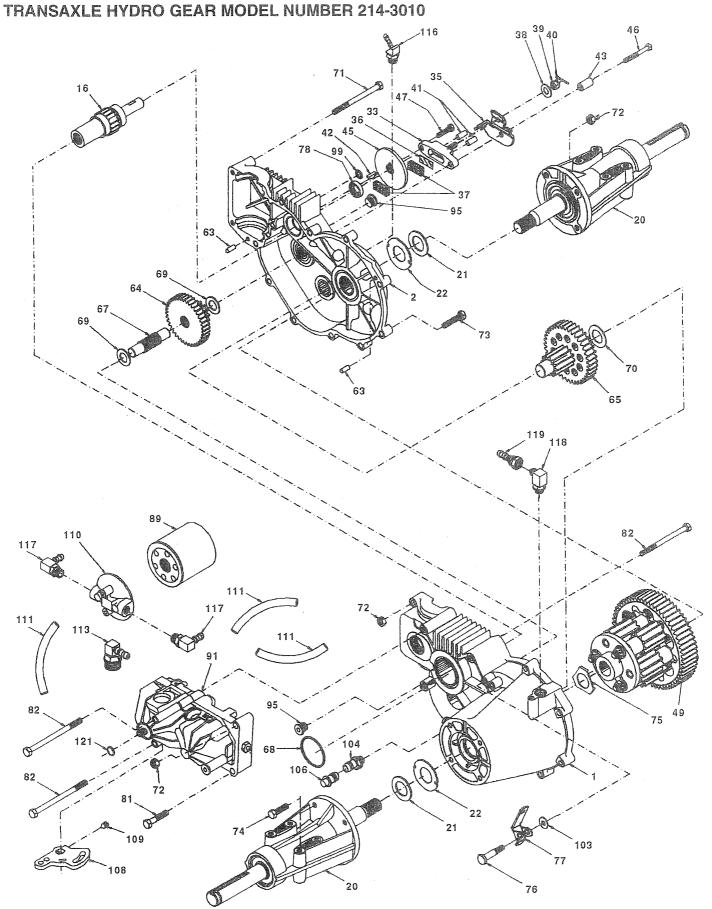


# 20 HP 50" TRACTOR - MODEL NO. GTH200 (HN20H50A), PRODUCT NO. 954 00 06-

#### MOWER DECK

KEY NO.	PART NO.	DESCRIPTION	KE NO.		PART NO.	DESCRIPTION
7 8 9 10 11 12 13 14 15 16 17 18 19 20 1 22 23 24 25 26 27 28 29 30 31 32 33 34 35 36 37 38 39 36 37 38 39 56	532136457 873800500 872110506 532125074 532138457 532130832 532850857 810030600 532140296 532137380 532137553 532137553 532137553 532137553 532136929 532106735 819111016 532105304 532123713 532137607 532110452 532110452 532110509 532136320 319111216 372110614 319131316 532132823 373800600 532138776 532137556 532137566 532137566 532137566 53213710616 53213710616 53213710618 3213710618 3213710618 3213710618 3213710618 3213710618 3213710618 3213710618 3213710618 3213710618 3213710618 3213710618 3213710618 3213710618	Deck Asm., Mower 50" Vented Locknut, Hex W/Ins 5/16-18 Unc Bolt, Carriage 5/16-18 x 3/4 Runner, Mower LH Bracket Asm., Sway Bar Retainer, Spring Arm Suspension, Rear Bolt 3/8-24 x 1.25 Gr. 8 Patched Washer, Lock Hvy 3/8 Unplated Washer, Hard Blade Mower Vented Blade (3 Required) Bearing, Ball #6204 (Mandrel) Shaft Asm., W/Lower Brg (Includes Key No. 12) Housing, Mandrel 50" Vent Bearing, Ball Mandrel Stripper, Mower Vented Rod, Hinge Washer 11/32 x 5/8 x 16 Ga. Cap, Sleeve Spring, Torsion Deflector Bracket, Deflector Mower Runner, RH Washer 11/32 x 3/4 x 16 Ga. Bolt, Carriage 3/8-16 x 1-3/4 Gr. 5 Washer 13/32 x 13/16 x 16 Ga. Spacer, Spring Stop Idler Nut, Lock Hex W/Wsh 3/8-16 Unc Screw Thdrol Hex Head Nut, Flg Top Lock Cntr 9/16 Pulley, Mandrel Washer, Spacer Mower Vented Bolt, Carriage 3/8-16 x 1-1/4 Bolt, Carriage 3/8-16 x 1 Gr. 5 Stiffener, Arm Idler Keeper, Belt Idler Pulley, Idler Flat Pulley, Driven	59 60 61 62 63 64 65 66 67 68 69 70 72 76 100 8	55885555555555555555555555555555555555	872140506 632136460 632122052 673680600 74760628 3213729 32136574 32137272 32137273 32139245 32139245 32139573 32138255 32138687 32136577 32136577 32136573 32136573 32136573 32139622 32136573 3213274 9121414 21024@3 2139622 3930600 4760616 2132273 2132274 9171512 2143651 2141051 All compon 1 inch = 25.	Bolt, Carriage 5/16-18 Unc x 3/4 Arm, Idler Secondary Spacer, Retainer Nut, Crownlock 3/8-16 Unc Bolt, Fin Hex 3/8-16 Unc x 1-3/4 Cover, Mandrel RH Screw, Thd Roll 1/4-20 x 5/8 Cover, Mandrel LH Arm, Idler Primary Spring, Secondary Pulley, Idler V Groove Shield, Idler V-Belt, Mower Primary V-Belt, Mower Secondary Spring, Primary Bar Asm., Wheel Gauge Wheel, Gauge Bolt, Shoulder Pin, Clevis Bracket, Wheel Gauge Washer Hardened Bolt Carriage 3/8-16 x 1-1/2 Washer 3/8 x 7/8 x 14 Ga. Pulley Idler Flat Mower Keeper, Belt Idler 50" Vent Nut, Center Lock 3/8-16 Bolt, Fin Hex 3/8-16 x 1 Bracket, Asm. Noseroller RH Bracket, Asm. Noseroller RH Bracket, Asm. Noseroller LH Washer 17/32 x 7/8 x 16 Ga. Roller, Nose Washer 17/32 x 15/16 x 12 Ga. Mandrel Asm (Includes Key Nos. 8-10, 12-15, 31 and 33) Mower Asm Service (Std. Deck - Order separately all Nose Roller and all Gauge Wheel components)

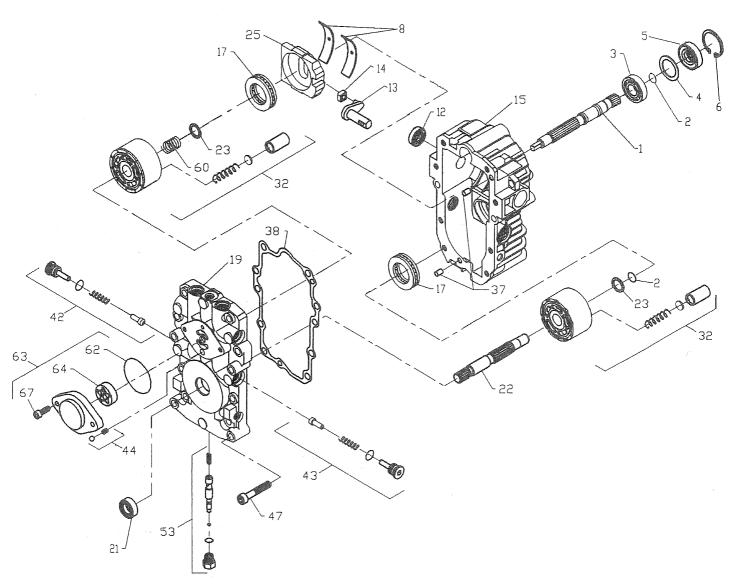
20 HP 50" TRACTOR - MODEL NO. GTH200 (HN20H50A), PRODUCT NO. 954 00 06-82



20 HP 50" TRACTOR - MODEL NO. GTH200 (HN20H50A), PRODUCT NO. 954 00 06-82 TRANSAXLE HYDRO GEAR MODEL NUMBER 214-3010

ITEM NO.	AYP PART NO.	DESCRIPTION
1 2 16 20 21 22 33 35 36 37 38 39 40 41 42 43 46 47 49 46 47 49 46 47 47 47 47 47 47 47 47 47 47 47 47 47	532142874 532142875 532142877 532142879 532142899 532142880 532142882 532142883 532142884 532142885 532142886 532142887 532142889 532142890 532142890 532142891 532142893 532142893 532142894 532142898 532142890 532142890 532142900 532142900 532142901 532142903 532142904 532142905 532142905 532142907 532142908 532142909 532142909 532142909 532142909 532142901 532142909 532142909 532142909 532142909 532142910 532142911 532142912 532142913 532142913 532142914 532142921 532142921 532142921 532142921	Assembly, Lh Housing Brake Shaft Assembly Axle Mounting Horn Ass'y Washer,1.0x1.63x.08 Washer,1.0x2.06x.09 Brake Yoke Assembly Brake Arm Puck Plate Brake Puck Washer,7/8odx7/16x.060 Castle Nut, 5/16-24 Cotter Pin Brake Actuating Pin Hi Pro Key Spacer Brake Disc Bolt, 1/4-20 X 1-1/2 Bolt, 1/4-20 X 1 Differential Assembly Dowel Pin 14t-38t Reduction Gear Final Drive Pinion Ass'y Jack Shaft O Ring Washer,5/8 X 1-5/32 Washer,7/8 X 1-1/2 Bolt, Hex 5/16-18 X 3.5 Hex Lock Nut, 5/16-18 X 1 Washer, Differential Shoulder Bolt Freewheel Actuating Arm Oil Seal, .625 X 1.0 X .25 Bolt, Hex 5/16-18 X 1-3/4 Bolt, 5/16-18 X 4-1/2 Spin On Filter Bdu-10l-118 Straight Thread Plug Washer, 11/32 X 9/16 Washer Cap-Vent Assembly Fitting-O Ring Assembly Control Arm Set Screw Filter Head Hose, 5/16 X 12" Long 90° 7/8 Sae Fitting 90° Sae #6 Flare Female Fitting Wire Retaining Ring

20 HP 50" TRACTOR - MODEL NO. GTH200 (HN20H50A), PRODUCT NO. 954 00 06-82 TRANSAXLE PUMP- - MODEL NUMBER BDU-10L-118



KEY NO.	PART NO.	DESCRIPTION	KEY NO.	PART NO.	DESCRIPTION
1 2 3 4 5 6 8 12 13 14 15 17 19 21 22 23	144569 122716X 122745X 122715X 122700X 122699X 122767X 122717X 122748X 122749X 144571 122770X 144572 122722X 144573 144574	Shaft, Pump Ring, Retaining Bearing, Ball Spacer Seal, Lip Ring, Retaining Bearing, Cradle Seal, Lip Arm, Trunnion Guide, Slot Housing Kit, Transmission Bearing, Thrust, Ball Center Section Kit Seal, Lip Shaft, Motor Washer, Block Thrust	25 32 37 38 42 43 44 47 53 60 62 63 64 67	127148X 144577 122786X 122718X 144578 144579 122752X 127153X 144580 144581 144582 144583 144584	Swashplate, Variable Block Assembly Pin, Stainless, Headless Gasket, Center Section Check Valve Kit Check Valve Kit Charge Relief Kit Screw, Socket Head, Cap Bypass Valve Kit Block Spring O-Ring Charge Pump Kit Gerotor Assembly Screw, Socket Head, Cap