




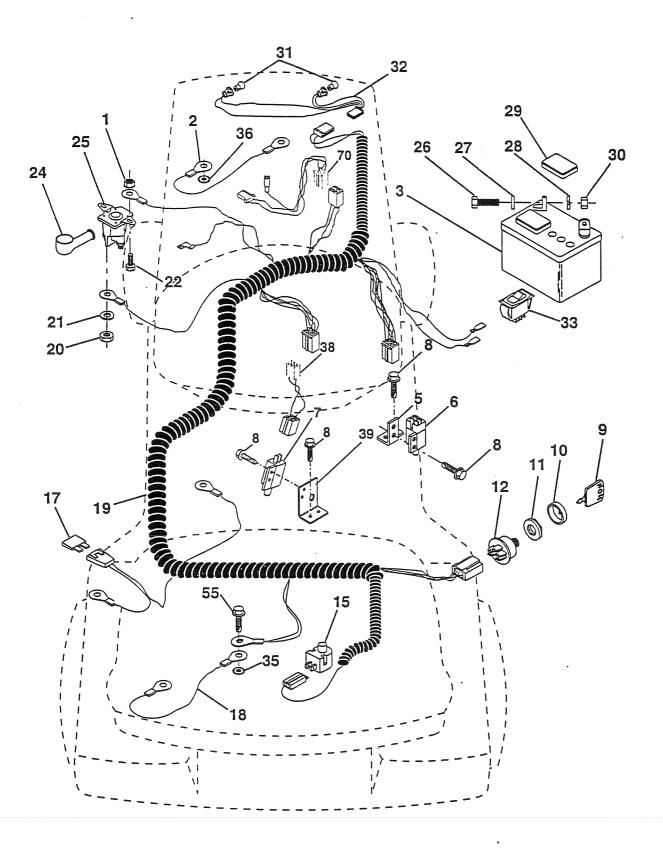
HNS1136B



1.1994 Spare parts

Operator's Manual 532 14 42-48

11 HP 36" TRACTOR - MODEL NO. LR111 (HNS1136B), PRODUCT NO. 954 00 06-32 ELECTRICAL



11 HP 36" TRACTOR - MODEL NO. LR111 (HNS1136B), PRODUCT NO. 954 00 06-32 ELECTRICAL

.

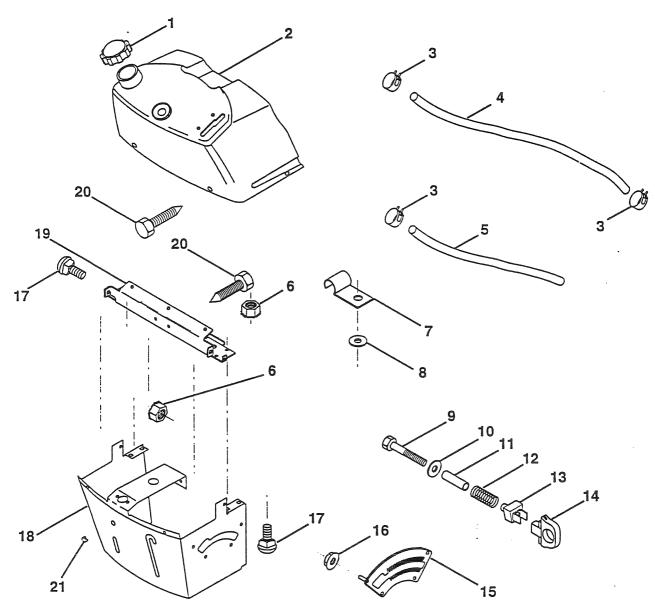
KEY NO.	PART NO.	DESCRIPTION
10 11 12 15 16 17 18 19 20	532128353 532143132 873350400 810090400	Nut, Hex Keps 1/4-20 Assembly, Cable Battery Bracket, Switch Switch, Interlock (4-terminal) Switch, Interlock (2-terminal) Screw, Hex Hd. Tap #10-24 x 1/2 Key, Steel Delta Cover, Key Ignition Nut, Ignition Switch, Ignition Switch, Plunger Nut, Hex, Keps 5/16-18 Fuse Assembly, Cable Harness, Ignition Nut, Hex Jam 1/4-20 Washer, Lock 1/4 Bolt, Fin. Hex 1/4-20 UNC x 1/2 Gr. 5
25 26 27 28 29 30	810040400 532121264 873220400	Cover, Terminal Solenoid Bolt, Hex Hd. 1/4-20 UNC x 3/4 Washer 9/32 x 5/8 x 16 Washer, Lock 1/4 Cap, Battery Nut, Fin. Hex 1/4-20 UNC
31 32 33 35 36 38	532004152 532131078 532110712	Bulb, Light Harness, Headlight Switch, Light Washer Lock Ext. Tooth 5/16 Washer Lock Inter. Tooth 1/4 Adapter Harness Screw Thdrol 5/16-18 x 1/2 Harness Engine

NOTE: All component dimensions given in U.S. inches. 1 inch = 25.4 mm

HARDWARE SHOWN LARGER FOR EASIER IDENTIFICATION

.

11 HP 36" TRACTOR - MODEL NO. LR111 (HNS1136B), PRODUCT NO. 954 00 06-32 DASH

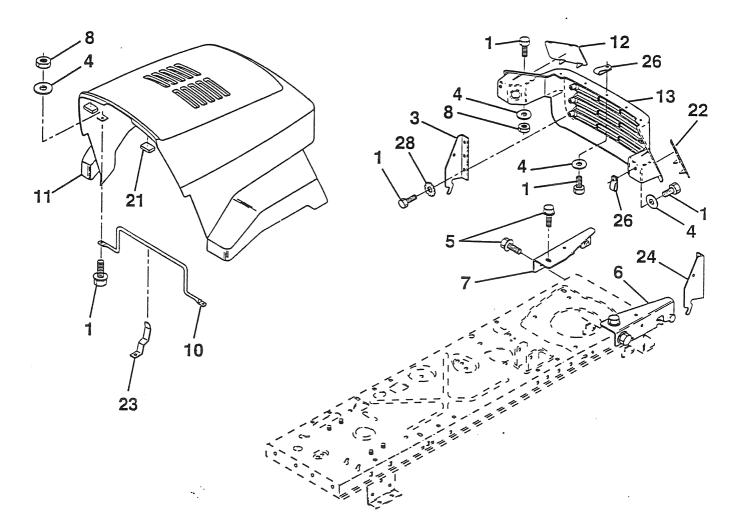


KEY NO.	PART NO.	DESCRIPTION	KEY NO.	PART NO.	DESCRIPTION
1	532132735	Cap, Fuel	12	532003720	Spring
2	532138395	Assembly, Dash & Fuel Tank	13	532126450	Clip, Height Adjustment
3	532123487	Clamp, Hose	14	532126115	Knob, Height Stop
4	532008544	Line, Fuel	15	532122023	Adjustment, Quadrant Height
5	532008548	Line, Fuel	16	532124346	Nut, Self-Threading 3/16-18
6	873510400	Nut, Hex, Keps 1/4-20	17	872110404	Bolt, Carriage 1/4-20 x 1/2 Gr. 5
7	532124996	Clip, Fuel Line	18	532130745	Support Assembly, Dash
8	819091216	Washer 9/32 x 3/4 x 16 Ga.	19	532134744	Brace, Cross
9	874760428	Bolt, Hex, Fin 1/4-20 x 1-3/4	20	817060408	Screw, Self-Tapping 1/4-20 x 1/2
10	819091413	Washer 11/32 x 11/16 x 16 Ga.	21	532134014	Plug Dome Black
11	532121249	Spacer, Split			

NEFAIN FARIS

۰,

11 HP 36" TRACTOR - MODEL NO. LR111 (HNS1136B), PRODUCT NO. 954 00 06-32 HOOD

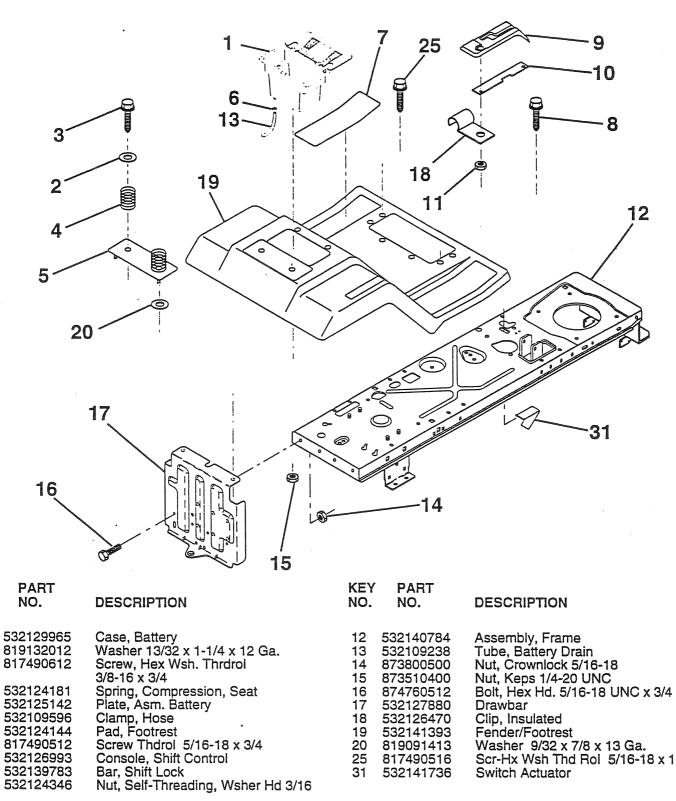


KEY NO.	PART NO.	DESCRIPTION	KEY NO.	PART NO.	DESCRIPTION
1 3 4 5 6 7 8 10	874780410 532128445 819091016 817490512 532140051 532140050 873220400 532130850	Bolt Fin Hex 1/4-20 x 5/8 Bracket Pivot Hood LH Washer, Flat 1/4 Screw Thdrol 5/16-28 x 3/4 Bracket Asm. Pivot Hood RH Bracket Asm. Pivot Hood LH Nut Fin Hex 1/4-20 Brace Hood	11 12 13 21 23 24 28 28	532140142 532130986 532130984 532126938 532130985 532139969 532128446 532052921 811050400	Hood Lens LH Grille Bumper Hood Lens RH Latch Hood Bracket Pivot Hood RH Clip Tinnerman Washer Lock Ext. Tooth

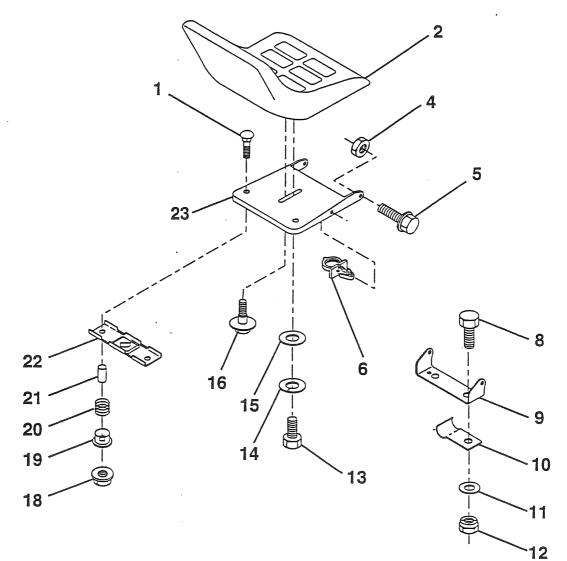
KEY

NO.

11 HP 36" TRACTOR - MODEL NO. LR111 (HNS1136B), PRODUCT NO. 954 00 06-32 FENDER / CHASSIS

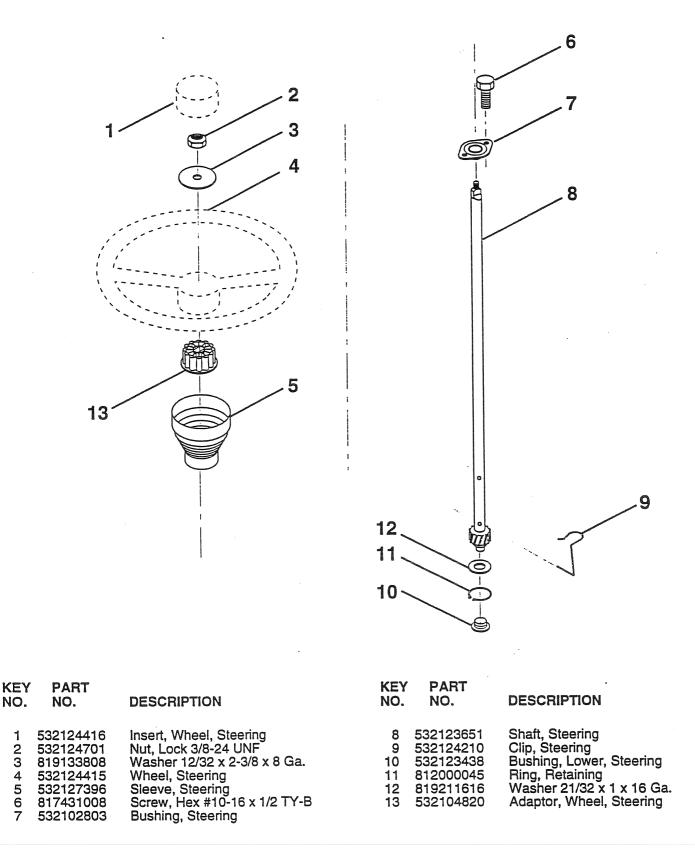


11 HP 36" TRACTOR - MODEL NO. LR111 (HNS1136B), PRODUCT NO. 954 00 06-32 SEAT

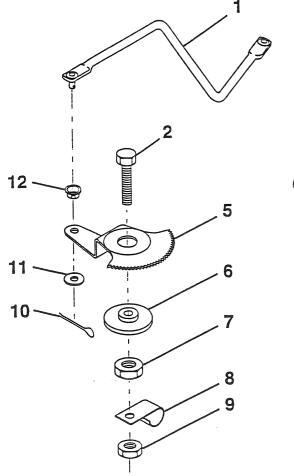


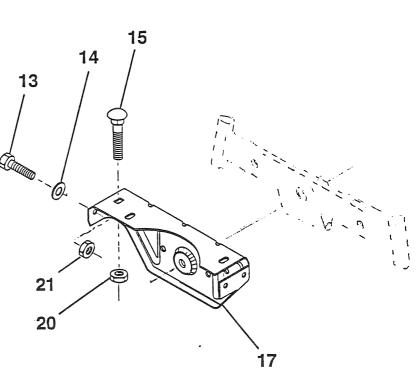
KEY NO.	PART NO.	DESCRIPTION	KEY NO.	PART NO.	DESCRIPTION
12456890 1112	872050411 532130875 873800500 532139888 532140407 874760612 532140551 532126471 819133210 873800600	Bolt, Carriage 1/4-20 x 1-3/8 Seat Locknut, Hex w/Ins 5/16-18 Bolt, Shoulder 5/16-18 UNC Clip, Insulated Bolt, Fin Hex 3/8-16 UNC x 3/4 Bracket, Pivot Seat Clip, Insulated Washer 12/32 x 2 x 10 Ga. Nut, Lock Hex w/Wsh 3/8-16	13 14 15 16 18 19 20 21 22 23	874780814 810040800 819171912 532127018 532123976 532121248 532121250 532134300 532121246 532140552	Bolt Hex 1/2-13 x 7/8 Washer Lock Hvy. Hlicl Spring 1/2 Washer, 17/32 x 1-3/16 x 12 Ga. Bolt, Shoulder Nut, Hex Large Flange Lock Bushing, Snap Spring, Compression Spacer, Split 28 Id. x .88 Lg. Bracket, Switch, Mounting Pan, Seat

11 HP 36" TRACTOR - MODEL NO. LR111 (HNS1136B), PRODUCT NO. 954 00 06-32 STEERING WHEEL



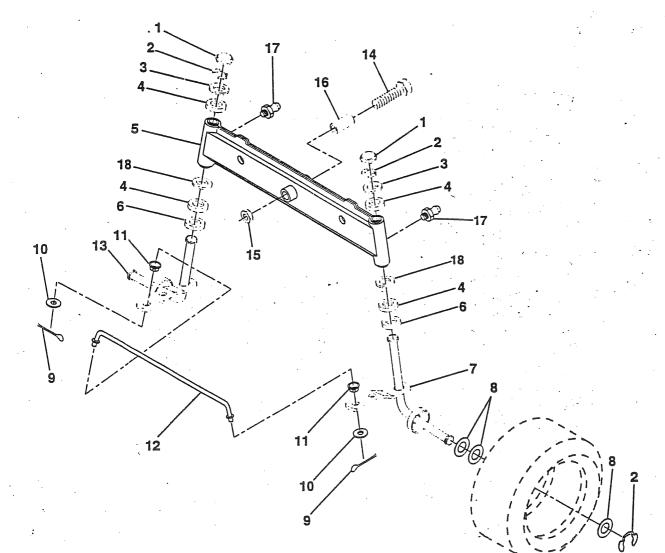
11 HP 36" TRACTOR - MODEL NO. LR111 (HNS1136B), PRODUCT NO. 954 00 06-32 SECTOR GEAR / AXLE SUPPORT





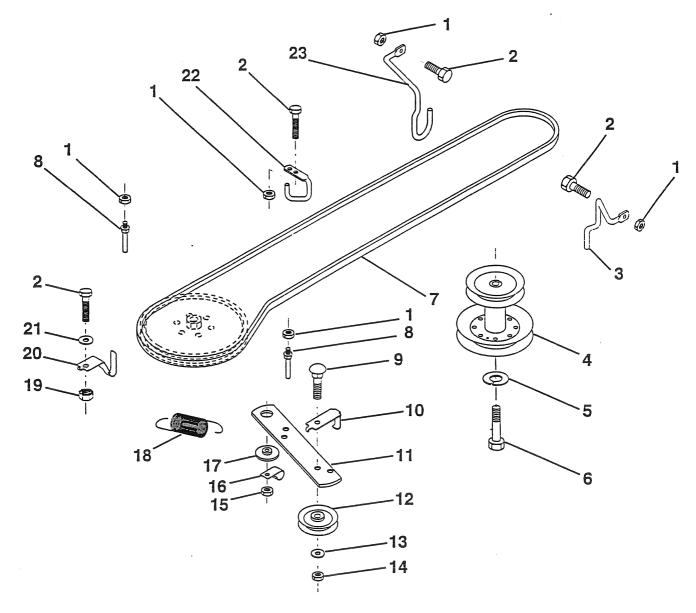
KEY NO.	PART NO.	DESCRIPTION	KEY NO.	PART NO.	DESCRIPTION
1	532132566	Link, Drag	11	819131316	Washer, 13/32 x 13/16 x 16 Ga.
2	874780828	Bolt, Fin Hex 1/2-13 x 1-3/4	12	532126847	Bushing
5	532121926	Gear, Sector	13	874760512	Bolt, Hex Hd. 5/16-18 UNC x 3/4
6	532121927	Bushing	14	819111416	Washer 11/32 x 7/8 x 16 Ga.
7	873030800	Nut, Heavy Hex Top Lock 1/2-13 UNC	15	872110606	Bolt, Carriage 3/8-16 UNC x 3/4
8	532126472	Clip, Insulated	17	532137096	Support, Front Axle
9	873680800	Nut, Crownlock 3/8-16	20	873800600	Nut, Crownlock 3/8-16 UNC
0	876020412	Pin, Cotter 1/8 x 3/4	21	873800500	Nut, Crownlock 5/16-18

1 HP 36" TRACTOR - MODEL NO. LR111 (HNS1136B), PRODUCT NO. 954 00 06-32 RONT AXLE



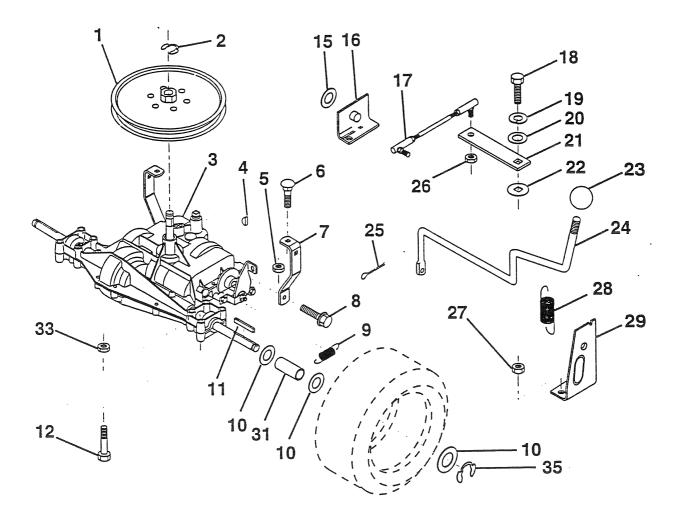
(EY 10.	PART NO.	DESCRIPTION	KEY NO.	PART NO.	DESCRIPTION
123456789	532121232 812000029 532121748 532124937 532133988 532124931 532137062 532121749 876020412	Cap, Spindle Ring, Clip Washer 25/32 x 1-5/8 x 16 Ga. Nyliner Axle, Front Bearing, Thrust Spindle, R.H. Asm. Washer 25/32 x 1-1/4 x 16 Ga. Pin, Cotter 1/8 x 3/4	10 11 12 13 14 15 16 17 18	819131316 532126847 532130465 532137061 874011056 873901000 532110438 532124836 819272016	Washer $13/32 \times 13/16 \times 16$ Ga. Bushing Rod, Tie Spindle, L.H. Asm. Bolt Hex $5/1-11 \times 3-1/2$ Nut, Lock Flange $5/8-11$ Spacer, Bearing Axle Fitting, Grease Washer $27/32 \times 1-1/4 \times 16$ Ga.

11 HP 36" TRACTOR - MODEL NO. LR111 (HNS1136B), PRODUCT NO. 954 00 06-32 GROUND DRIVE



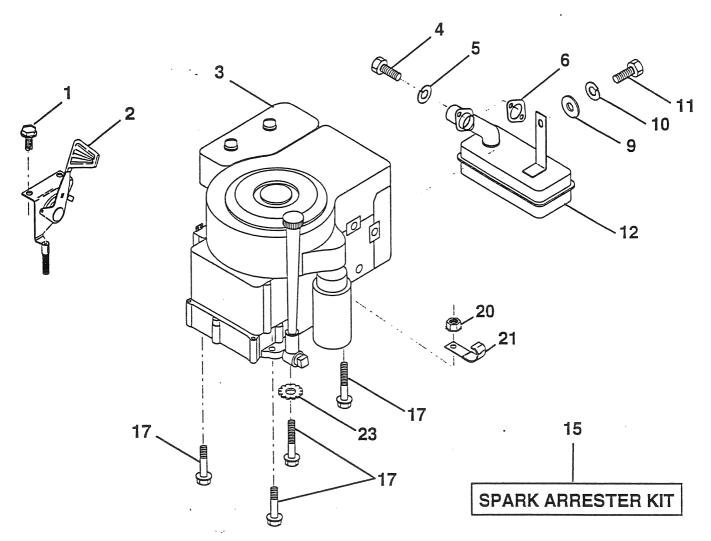
KEY NO.	PART NO.	DESCRIPTION	KEY NO.	PART NO.	DESCRIPTION
1234567890 11112	873800500 874760512 532141342 532138029 810040700 871170744 532124525 532123405 872140612 532123396 532123395 532123674	Locknut, Hex w/Ins 5/16-18 Bolt, Hex Hd 5/16-18 UNC x 3/4 Keeper,Mower Drive, R. H. Pulley, Engine Washer, Lock 7/16 Bolt Hex 7/16-20 Gr. 5 Traction, V-Belt Drive Keeper, T/A Ground Drive Belt Bolt, Carr. 3/8-16 UNC x 1-1/2 Keeper, Belt Ground Drive Idler Arm, Ground Drive Clutch Idler, Flat	13 14 15 16 17 18 20 21 22 23	819131316 873930600 873800600 532126471 532122052 532131459 873510500 532139919 819111016 532123404 532140916	Washer 13/32 x 13/16 x 16 Ga. Nut, Centerlock 3/8-16 UNC Nut, Lock Hex w/Wsh 3/8-16 UNC Clip, Insulated Spacer, Retainer Spring Extension Nut, Keps 5/16-18 UNC Keeper, T/A Ground Drive Belt Washer 11/32 x 5/8 x 16 Ga. Keeper, Frame Ground Drive Belt Keeper, Mower Drive, L. H.

1 HP 36" TRACTOR - MODEL NO. LR111 (HNS1136B), PRODUCT NO. 954 00 06-32 RANSAXLE



KEY NO.	PART NO.	DESCRIPTION	KEY NO.	PART NO.	DESCRIPTION
1 2 3 4 5 6 7 8 9 0 1 1 2 5 6 7 8 9 1 1 2 5 6 7 8 9 0 1 1 1 2 5 6 7 8 9 0 1 1 1 2 5 6 7 8 9 0 1 1 1 1 1 1 1 1 1 1 1 1 1 1 1 1 1 1	532125096 873800500 872140506 532123378 817490512	Pulley Ring, Retainer Transaxle, Dana 4 Spd. Model No. 4360-77 Key, Woodruff #9 Nut, Crownlock 5/16-18 Bolt, Carriage 5/16-18 UNC x 3/4 Strap, Torque Screw 5/16-18 x 3/4 Spring, Brake Washer 25/32 x 1-1/4 x 16 Ga. Key, Square Bolt, Fin Hex 3/8-16 UNC 2-3/4 Washer 17/32 x 1 x 16 Ga. Support Handle Shift LH Link, Shift	19 20 21 22 23 24 25	871040412 810040400 819091210 532123484 532105701 532106933 532128215 876020416 873810500 873510500 532128085 532128084 532109502 873680600 812000001	Bolt, Fin Hex 1/4-28 UNF x 3/4 Gr. 8 Washer, Lock 1/4 Washer 9/32 x 3/4 x 10 Ga. Arm, Shift Washer, Shift Plate Knob, Rd 1/2-13 Rod Shift Pin, Cotter 1/8 x 1 Locknut 5/16-24 UNF Nut, Keps 5/16-18 Extension, Spring Support Handle Shift RH Spacer Axle Nut, Crownlock 3/8-16 UNC E-Ring

11 HP 36" TRACTOR - MODEL NO. LR111 (HNS1136B), PRODUCT NO. 954 00 06-32 ENGINE



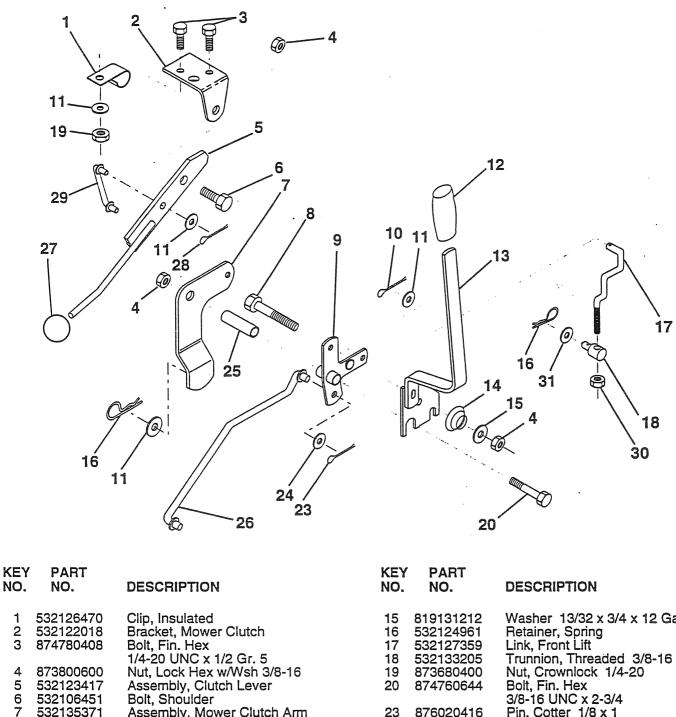
KEY NO.	PART NO.	DESCRIPTION	KEY NO.	PART NO.	DESCRIPTION
1 2	817060408 532133025	Screw, Hex Thd. Cut 1/4-20 x 1/2 Control, Throttle	11		Bolt, Hex Fin. (Order From Eng. Mfg.)
3		Engine, Briggs and Stratton Model	12	532137437	Muffler
		No. 28C707	15	532137180	Arrester, Spark (Optional
4	871070512	Screw, Hex, Cap 5/16-18 x 3/4			equipment)
5	810040500	Washer, Lock Heavy Helical Spring	17	817490624	Screw, Hex Washer Head, Thdrol.
		5/16			3/8-16 x 1-1/2
6	532125593	Gasket, Exhaust	20	873510600	Nut, Keps 3/8-16
9	819101216	Washer 5/16 x 3/4 x 16	21	532124996	Clip, Line Fuel
10	810040400	Washer, Lock Hvy Hlcl Spring 1/4	23	811050600	Washer Lock Ext. Tooth 3/8

HARDWARE SHOWN LARGER FOR EASIER IDENTIFICATION

۰.

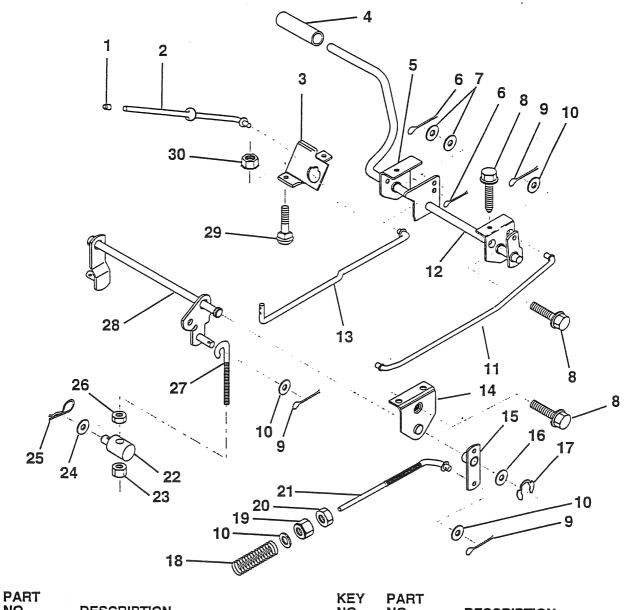
NO.

11 HP 36" TRACTOR - MODEL NO. LR111 (HNS1136B), PRODUCT NO. 954 00 06-32 MOWER LIFT LEVER



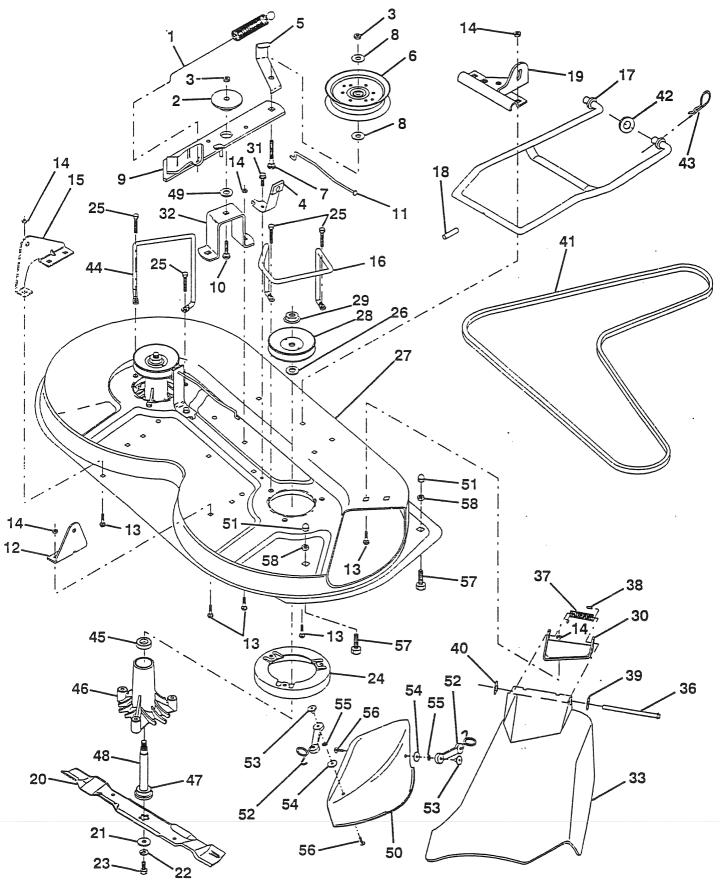
1	532126470	Clip, Insulated	15	819131212	Washer 13/32 x 3/4 x 12 Ga.
2	532122018	Bracket, Mower Clutch	16	532124961	Retainer, Spring
З	874780408	Bolt, Fin. Hex	17	532127359	Link, Front Lift
		1/4-20 UNC x 1/2 Gr. 5	18	532133205	Trunnion, Threaded 3/8-16
4	873800600	Nut, Lock Hex w/Wsh 3/8-16	19	873680400	Nut, Crownlock 1/4-20
5	532123417	Assembly, Clutch Lever	20	874760644	Bolt, Fin. Hex
6	532106451	Bolt, Shoulder			3/8-16 UNC x 2-3/4
7	532135371	Assembly, Mower Clutch Arm	23	876020416	Pin, Cotter 1/8 x 1
8	874760636	Bolt, Hex 3/8-16 UNC x 2-1/4	24	819171612	Washer 17/32 x 1 x 12 Ga.
9	532121930	Assembly, Bellcrank Lift	25	532121933	Tube, Spacer
10	876020412	Pin, Cotter 1/8 x 3/4	26	532121934	Rod, Mower Lift
11	819131316	Washer 13/32 x 13/16 x 16 Ga.	27	532106932	Knob
12	532131861	Grip, Handle	28	876020312	Pin, Cotter 3/32 x 3/4
13	532139352	Assembly, Lift Handle	29	532131655	Link, Mower Clutch
14	532123496	Spring, Compression	30	873350600	Nut Hex Jam 3/8-16 x 1.30

11 HP 36" TRACTOR - MODEL NO. LR111 (HNS1136B), PRODUCT NO. 954 00 06-32 BRAKE / REAR MOWER LIFT ASSEMBLY



Key No.	PART NO.	DESCRIPTION	KEY NO.	PART NO.	DESCRIPTION
1	532071673	Cap, Plunger	16	819251816	Washer 25/32 x 1-1/8 x 16 Ga.
2	532123436	Rod, Parking Brake	17	812000034	Ring, Klip
З	532123437	Bracket, Parking Brake	18	532106888	Spring, Brake Rod
4	532008156	Cover, Pedal	19	873350600	Nut, Hex, Jam 3/8-16 UNC
5	532122504	Bracket, Clutch/Brake Pedal, L.H.	20	873800600	Locknut, Hex w/Washer Insert
6	876020312	Pin, Cotter 3/32 x 3/4		0,000000	3/8-16 UNC
7	819131016	Washer 13/32 x 5/8 x 16 Ga.	21	532131460	Rod, Rear Brake
8	817490508	Screw, Hex, Thd. Roll.	22	532127378	Trunnion, Lift
		5/16-18 x 1/2	23	873800600	Nut, Lock Hex w/Wsh 3/8-16
9	876020412	Pin, Cotter 1/8 x 3/4	24	819132012	Washer 13/32 x 1-1/4 x 12 Ga.
10	819131316	Washer 13/32 x 13/16 x 16 Ga.	25	532124961	Spring, Retainer
11	532123543	Rod, Brake Front	26	873930600	Nut, Centerlock 3/8-16 UNC
12	532139933	Assembly, Clutch/Brake Pedal	27	532127369	Link, Threaded
13	532123394	Rod. Clutch	28	532127358	Assembly, Rear Mower Lift
14	532121978	Bracket, Lift, Shaft	29	872110506	Bolt, Carriage 5/16-18 UNC x 3/4
15	532123641	Assembly, Brake, Pivot, Arm	30	873510500	Nut, Keps 5/16-16 UNC
		g ·			

11 HP 36" TRACTOR - MODEL NO. LR111 (HNS1136B), PRODUCT NO. 954 00 06-32 MOWER DECK



11 HP 36" TRACTOR - MODEL NO. LR111 (HNS1136B), PRODUCT NO. 954 00 06-32 MOWER DECK

.

KE) NO.		DESCRIPTION	KE) NO.		DESCRIPTION
123456789012345678901234567890 1112345678901234567890	532140064 532122052 873800600 532130840 532131251 532121316 872110616 872110616 872140092 872140092 872140610 532130841 532127356 873800500 532127357 532140093 532127357 532140093 532128508 532128511 532127380 532128508 532128508 532128508 53212960 532138776 532129963 532129983 532129983 532129983 532129207 532137266 532137266 532136631	Spring, Mower Clutch Spacer, Retainer Nut, Lock Hex w/Wsh 3/8-16 Brake Asm. Guide, Belt Idler Pulley, Flat Idler Bolt, Carr. 3/8-16 x 1-3/4 Gr. 5 Washer 13/21 x 7/8 x 10 Ga. Arm Asm., Idler Mower Bolt, Carriage 3/8-16 x 1-1/4 Rod, Brake Bracket, Lift R. H. Rear Bolt, Carriage 5/16-18 x 5/8 Locknut, Hex w/Ins 5/16-18 Bracket, Lift L. H. Rear Keeper, R. H. Link, Asm. Mower Stabilizer Pin, Drive Bracket, Asm. Front Blade Mulching Washer, Hard Washer, Lock 3/8 Bolt 3/8-24 x 1-1/4 Gr. 8 Stripper Screw Thdrol Hex Hd Washer .150 Thk. Deck Assembly Pulley, Mandrel Nut, Flangelock 9/16 Bracket, Asm. Deflector	40 41 42 43 44 56 78 90 51 23 45 55 55 55 55	532123713 532105304 819111016 532110452 532131264 819171616 532124660 532140608 532110485 532128774 532129895 532137645 532133943 532140102 532133841 532130758 532125004 819061216 810071000 871161010 874930516	Screw, Hex Wsh. Thdrol. 5/16-18 x 1/2 Arm, Support Idler Mower Deflector Rod, Hinge Spring, Torsion Deflector Cap, Sleeve Washer 11/32 x 5/8 x 16 Ga. Pushnut V-Belt Washer 11/32 x 5/8 16 Ga. Retainer, Spring Keeper, L. H. Bearing Housing Mandrel Vented Bearing Shaft, Mandrel (Includes Key # 47) Washer, Hardened Mulcher Plate Acorn Nut 5/16-18 Latch Hook Nut, Weld Washer #10 Washer, Lock #10 Screw Bolt, Hex 5/16-18 x 1 Locknut 5/16-18 Mandrel Asm. (Includes Key No.'s 22-23, 26, 29 and 45-48)
					Deck, Mower Complete

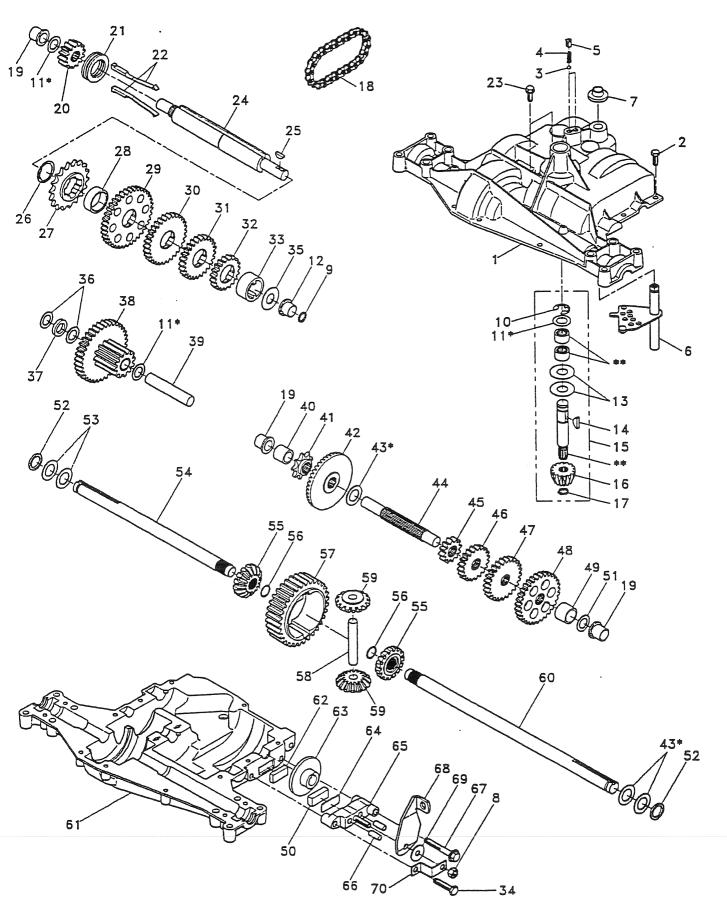
HARDWARE SHOWN LARGER FOR EASIER IDENTIFICATION

,• .

÷

...

1 HP 36" TRACTOR - MODEL NO. LR111 (HNS1136B), PRODUCT NO. 954 00 06-32 ANA TRANSAXLE MODEL NUMBER 4360-77

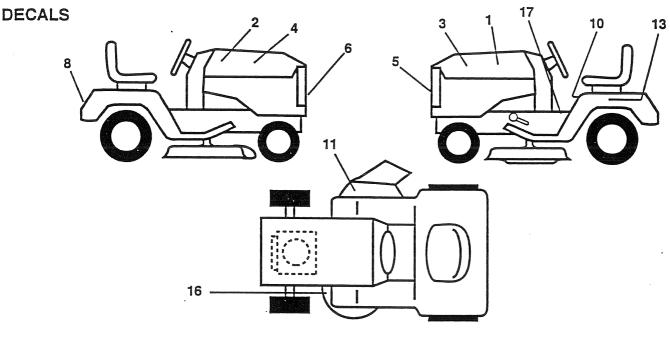


11 HP 36" TRACTOR - MODEL NO. LR111 (HNS1136B), PRODUCT NO. 954 00 06-32 DANA TRANSAXLE MODEL NUMBER 4360-77

KEY NO.	PART NO.	DESCRIPTION		PART NO.	DESCRIPTION
1 2	532142671 532002274	Housing, Upper Screw, Self-Tapping, Large 1/4-20 x .734 Ball, Detent Spring, Detent	39 40 41	532124639 532120472 532105928	Shaft, Idler Spacer .635 x .875 x .755 Sprocket, 9 Teeth
З	532134400	Ball Detent	42	532110084	Gear, Bevel, 42 Teeth
	500405004	Spring Detent	43	500404004	Assembly, Kit, Shim .750 Shaft
	532105905	Screw. Set	44	532120473	Shaft, Drive
6	532138235	Kit. Shifter Assembly	45	532142678	Gear, Spur, 12 Teeth
7	532134399	Spring, Detent Screw, Set Kit, Shifter Assembly Boot, Shifter Locknut 5/16-24 Seal, Oil Ring, Retaining Assembly, Kit, Shim .625 Shaft Bearing, Flange Washer, Plain .632 x 1.38 x .046	46	532120407	Gear, Spur, 20 Teeth
	873810500	Locknut 5/16-24	47	532106589	Gear, Spur, 25 Teeth
9	532143045	Seal, Oil	48	532105937	Gear, Spur, 31 Teeth
	532142672	Ring, Retaining	49	532120523	Spacer .781 x 1.00 x .750
11	532134793 *	Assembly, Kit, Shim .625 Shaft	50	532120951	Puck, Friction
	532143051	Bearing, Flange	51	532002226	Washer, Plain .632 x 1.00 x .060
	532120415	Washer, Plain .032 X 1.30 X .040	52	532134401	Washer, Neoprene
	532142674 532138234	Assembly Kit Input Shaft	53 54	5321002204	Washer, Plain .758 x 1.25 x .031 Axie, L.H.
	532110078	Bearing, Flange Washer, Plain .632 x 1.38 x .046 Key, Woodruff, #9 Assembly, Kit, Input Shaft Pinion, Bevel, 14 Teeth Ring, Retaining Chain, 24 Pitches Bearing, Flange Gear, Spur, 14 Teeth Collar, Clutch Assembly, Kit, Clutch Keys Screw, Self-Tapping, with Sealer	55	532110081	Gear, Miter, 15 Teeth
	532105909	Ring, Betaining	56	532105941	Ring, Retaining
	532105910	Chain, 24 Pitches	57	532110071	Gear, Spur, 32 Teeth
	532105911	Bearing, Flange	58	532120952	Shaft, Cross
20	532142675	Gear, Spur, 14 Teeth	59	532110082	Gear, Miter, 15 Teeth
21	532138246	Collar, Clutch	60	532123908	Axle, R.H.
	532138236	Assembly, Kit, Clutch Keys	61	532142680	Housing, Lower
		Screw, Self-Tapping, with Sealer	62	532120961	Puck, Friction
	532142676	Shaft, Intermediate	63	532007294 ·	Disc, Brake
25	532002244	Screw, Self-Tapping, with Sealer Shaft, Intermediate Key, Woodruff, #61 Ring, Retaining Sprocket, 18 Teeth Spacer	64	532108989	Spacer
26 27	532105916 532120470	Ring, Relaining	00	532120953	Jaw, Brake
28	532120470	Spacer	67	532120954	Pin, Dowel Screw, Self-Tapping, Large
	532142677	Gear, Spur, 37 Teeth	07	002104733	5/16-18 x 2.25
	532120405	Gear, Spur, 30 Teeth	68	532138244	Lever, Actuating
31	532108980	Gear, Spur, 25 Teeth	69	532108996	Washer, Plain .321 x 1.00 x .055
	532134796	Gear, Spur, 19 Teeth		532120956	Bracket, Anti-Rotation
33	532138239	Spacer 1.133 x 1.50 x .750	71	532120416	Grease
34	532106596	Screw, Self-Tapping, Large			
~ -		5/16-18 x 1.44	Ŕ	Use in combir	nations to maintain proper clearances
	532105925	Washer, Plain .640 x 1.37 x .061	**		1.5
	532002232	Washer, Plain .632 x 1.00 x .026	**	Order Key No	. 15
37 38	532108978	Spacer .630 x 1.00 x .169 Assembly, Gear, Combination of	NOT		ont dimonoiono divon in U.O. inches
30	532110079	12 Teeth and 35 Teeth	I'UVI	1 inch = 25	ent dimensions given in U.S. inches .4 mm

•

11 HP 36" TRACTOR - MODEL NO. LR111 (HNS1136B), PRODUCT NO. 954 00 06-32

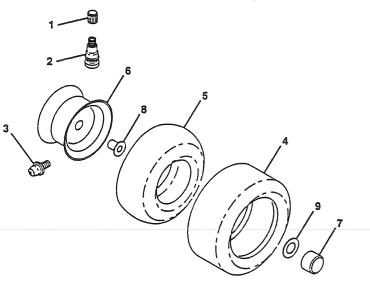


NO. NO. DESCRIPTION		PART NO.	DESCRIPTION
---------------------	--	-------------	-------------

- Decal, Hood, L. H., Husqv. Decal, Hood, R. H., Husqv. Decal, Hood, L. H. Decal, Hood, R. H. Decal, Logo, Grill Decal, Lightbox Decal, Logo, Fender

KEY NO.	PART NO.	DESCRIPTION
10	532133795	Decal Caution Fender
11	532137259	Decal, Warning, Cut Finger, (Multi-Lang)
13	532121549	Decal, Caution, Battery
16	532136830	Decal, V-Belt Sch.
17	532138269	Decal, Inst. Oper.
	532144249	Manual, Owner's (French)
	532144248	Manual, Owner's (English)
Avail	able accesorie	not included with the tractor:
	C36	Grass Catcher

WHEELS & TIRES



KEY NO.	PART NO.	DESCRIPTION
1	532059192	Cap, Valve
2	532065139	Stem, Valve
3	532124957	Fitting, Grease
4 4 5	532123410 532106230 532059904	(Front Wheels Only) Tire, Front Tire, Rear Tube, Front (Optional Service Items Only)
5	532008134	Tube, Rear (Optional Service Items Only)
6	532140298	Rim, Front
6	532140453	Rim, Rear
7	532104757	Cap Axle
8	532124959	Bearing Flange
9	532121748	Washer 25/32 x 1-5/8 x 16 Ga.