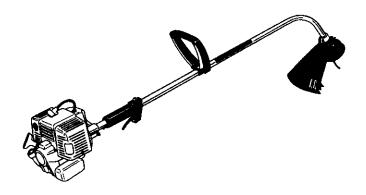
# Tanaka.

## **Parts Catalog**



## **Line Trimmer**

Model: TBC-2400

Part # 27299 10-26-97

### TBC-2400

#### **OPTIONS AND ACCESSORIES**

#### NYLON LINE



746156 .095, Box, 50 ft.

746157 .105, Box, 50 ft.

746160 .095, 1/2 lb. Box, 143 ft.

746161 .105, 1/2 lb. Box, 110 ft

746165 .095, 1 lb. Box, 285 ft.

746166 .105, 1 lb. Box, 235 ft.

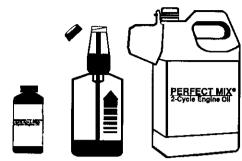
746169 .095, 3 lb. spool, 855 ft.

746170 .105, 3 lb. spool, 705 ft.

746173 .095, 5 lb. spool, 1425 ft.

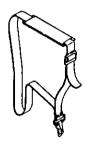
746174 .105, 5 lb. spool, 1175 ft.

### PERFECT MIX® 2-Cycle Engine Oil



700109 2.8 oz. Bottle, 1 Gallon Size (24\*) 700108 16 oz. Self-measuring Bottle (24\*) 700110 1 Gallon Jug Commercial Size (6\*) \* Case Quantity

#### SHOULDER STRAP



**PSS-175** 

#### MANUALS / CATALOGS

27299 27298 Owner's Manual Parts Catalog

#### SPECIAL TOOLS

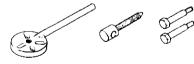
215432 Pressure Test Tool 217720 Torx Drive Set

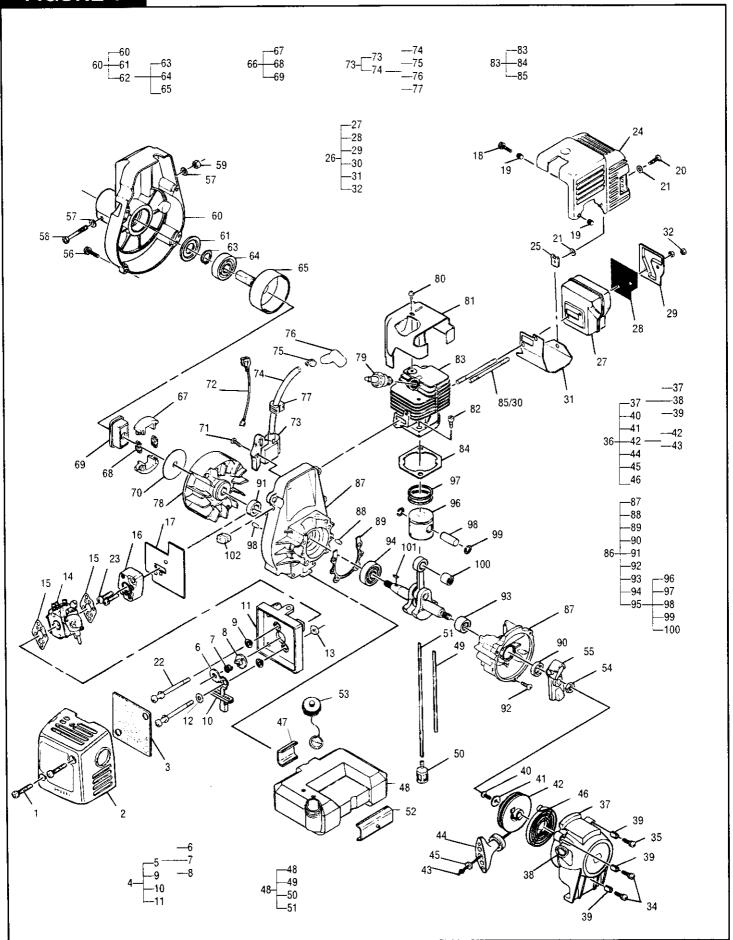
222785 T-25 Torx Drive 3.5"

009-29323-500 Piston Pin Remover

111124 T-27 Torx Drive 3.5" 323330 Ignition Tester 91424 Tachometer







REF.	PART NO.	PART DESCRIPTION				SERIAL NO	REMARKS
	216027	SCREW,M5X28.5	2	Ť	С		, LIMITE INCO
1	227694	COVER,AIR CLEANER	1		С		
3	227023	FILTER,AIR	1		С		
4	300069-01	CASE,AIR CLEANER ASS'Y	1		D		
1 '	223730	KIT,CHOKE,ASS'Y	1		D		
7	219016	SPRING,SHUTTER	1		С		
′	219010	SPRING, SHOTTEN					
8	219076-01	SHUTTER, CHOKE PLATE	1		С		
	227022	BUSHING	2		C		
1	215992	GROMMET	1		D		
1					1		
i l	216591	WASHER	1		C		
[ ,	229524	NUT	2		C		0 5 0
14	323702-04	CARBURETOR	ויו		С		See fig. 3
4,5	224149	CACKET CARRUPETOR					
<b>1</b> i	224148	GASKET, CARBURETOR	2		C		
1 1	323323-01	INSULATOR, CARBURETOR	1		C		
1	224315	GASKET,SHIELD INSULATOR	1		С		
	219508	SCREW,MUFFLER SHIELD	2				
	229121	BUSHING	4		C		
20	215874	SCREW,M4X9.5	1		D		
<b> </b>							
	68497	WASHER	2		С		
1	111064	SCREW,M5x.8x48	2		С		
	111063	SCREW,M5x.8x21.5	2	-	C		
1 1	227695	SHIELD,MUFFLER	1	-			
1 4	224350	NUT	1		C		
26	300632-01	KIT,MUFFLER	1		C		
	004000.04	·					
	301833-01	MUFFLER	11		C		
	322018	SCREEN,SPARK ARRESTOR	1		С		
1	322017	PLATE,DEFLECTOR	1		C		
1 1	323419	STUD,MUFFLER	2		C		:
	323760	SHIELD,MUFFLER	1		В		
32	235642	NUT	2		C		
_	010000	OODEWAAYO4 4					
1	216022	SCREW,M4X21.4	2	1	C		
	217669	SCREW,M4X25	1		С		
i l	301355	STARTER,ASS'Y	1		С		
	301356	HOUSING,STARTER	1		С		
1	219585	SPACER,STARTER HOUSING	3		C		
40	222800	SCREW,M4X9.5	1		D		
_	040500	WASHES THE TAX					
	216590	WASHER,FLAT M4	1				
1	301252	DRUM,ROPE,ASS'Y	1		C		
43	216093	ROPE,STARTER	1		D		
				$\perp$	$\perp$	·t	

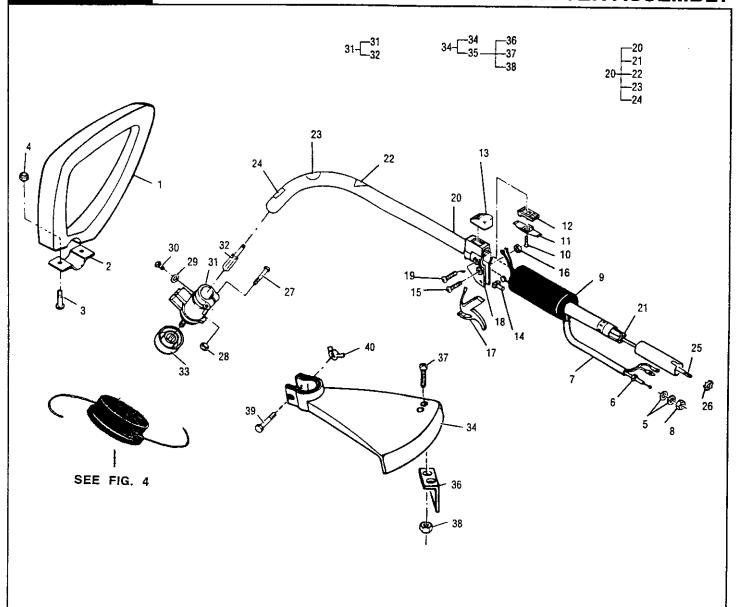
<sup>\*</sup> Indicates the part is included in a kit or assembly and is not available individually. Q=Quan. used C=Interchangeability S=Stocking code: A-Fast moving B=Med. fast C=Med. move D=Slow move E=N.L.A. F=Superceded or replaced by a new part

	· · · · · · · · · · · · · · · · · · ·	1BC-2400 P			-		
REF.	PART NO.	PART DESCRIPTION	Q	Ç	_	SERIAL NO.	REMARKS
44	216792	HANDLE,STARTER	1		D		
45	218941	WASHER,NYLON	1.		D		
46	300474	SPRING STARTER	1		C		
47	217390	CUSHION,TANK	1		C		
48	222239	TANK,FUEL,ASS'Y	1		С		Includes hoses and filter
49	217264	HOSE,FUEL	1		С		
50	300869	FILTER,FUEL	1		В		
51	222238	HOSE,FUEL RETURN	1		C		
52	217382	CUSHION,TANK	1		c		
53	301376	KIT,FUEL CAP/DECAL	1		Α		
54	216583	NUT,HEX	1		С		
55	225037	PAWL,STARTER,ASS'Y	1		C		
56	213177	SCREW	4		D		
57	216591	WASHER	2		c		
58	217158	SCREW	1		c		
59	217159	NUT,HEX	1		c		
60	222454	HOUSING,FAN	1		c		includes drum and bearing
61	215534	PLATE,THRUST	1		c		9
					1		
62	218065	DRUM,CLUTCH ASS'Y	1		cl		
63	213186	RING,RETAINING	1		cl		
64	213187	BEARING,BALL	1		Ы		
65	218063	DRUM,CLUTCH	1		cl		
66	217554	CLUTCH,ASS'Y	1		cl		
68	223770	SPRING,CLUTCH	2		c		
					- 1		·
69	215536	ROTOR,CLUTCH	1		D		
70	215539	PLATE,SIDE	1		cl		
71	216022	SCREW,M4X21.4	2		c		
72	219383	WIRE,SWITCH ASS'Y	1		cl		
73	302138	IGNITION,ASS'Y	1		cl		
74	223884	KIT,SPARK PLUG WIRE	1		cl		
75	102556	CONNECTOR	1		C		
76	95266	воот	1		С		
77	215533-01	GROMMET,H/T LEAD	1	ŀ	c		
78	222308	FLYWHEEL	1		c		
79	322208	PLUG,SPARK	1		c		
80	213178	SCREW,M5X8.5	1		D		
81	215540-01	COVER,CYLINDER	1		c		
82	217320	SCREW,M6X18	2				
83	225059-02	KIT,CYLINDER/GASKET	1	ŀ	C		
					_		

<sup>\*</sup> Indicates the part is included in a kit or assembly and is not available individually. Q=Quan. used C=Interchangeability S=Stocking code: A-Fast moving B=Med. fast C=Med. move D=Slow move E=N.L.A. F=Superceded or replaced by a new part

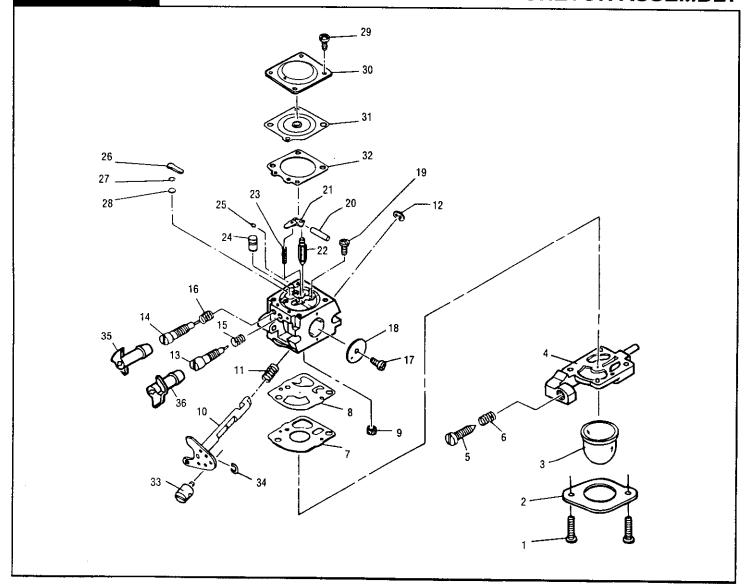
	IBC-2400 FANTS LISTING								
REF.	PART NO.	PART DESCRIPTION	Q	С	s	SERIAL NO	REMARKS		
84	323716	GASKET,CYLINDER	1		В	1			
85	323419	STUD,MUFFLER	2		<b> </b> с				
86	302150	KIT, CRANK CASE, SHAFT, PISTON	1		D				
87	302026	CRANKCASE,ASS'Y	1		c				
88	213191	PIN	4		D				
89	215545	GASKET, CRANKCASE	1		D				
90	83859	SEAL,OIL	1		c				
91	323678-00	SEAL	1		c				
92	216027	SCREW,M5X28.5	4		С				
93	213282	BEARING,ROLLER	1		Ç				
94	216143	BEARING,BALL	1		С				
95	301317-01	KIT,PISTON	1		С				
97	323678-00	RING,PISTON	2		С				
98	223589	PIN,WRIST	1	i	С				
99	111026	RING,SNAP	2		D				
100	323930	BEARING,NEEDLE	1		D				
101	102164	KEY,FLYWHEEL	1	ĺ	C				
102	215541	GROMMET	1		D				
					ľ	ľ	ľ		

<sup>\*</sup> Indicates the part is included in a kit or assembly and is not available individually. Q=Quan. used C=Interchangeability S=Stocking code: A-Fast moving B=Med. fast C=Med. move D=Slow move E=N.L.A. F=Superceded or replaced by a new part



	ī	1BC-2400 P					
REF.	PART NO.	PART DESCRIPTION	Q	С		SERIAL NO.	REMARKS
1	217444	HANDLE,DELTA	1		C		
2	217442	CLAMP,HANDLE	1		C		
3	120041	SCREW,HEX,M5X.8X22	1		ם		
4	217159	NUT,HEX	2		C		
5	216596	WASHER	2		C		
6	217159	NUT,HEX	1	i .	c		
7	215306	HARNESS, WIRE/THROTTLE WIRE	1		С		
8	217403	NUT	1		C		
9	322141	GRIP	1		C		
10	110706	SCREW	1		c		
11	215320	CONTACT,SWITCH	1		c		
12	215319	BASE,STOP SWITCH	1		С		
13	68846	BUTTON,STOP SWITCH	1		С	:	
14	215323	GUIDE	1		c		
15	216027	SCREW,M5X28.5	1		c	İ	
16	217403	NUT	1		c		
17	300361	LEVER,THROTTLE	1		C		
18	222794	HOUSING,TRIGGER	1		C		
		-					
19	223200	SCREW	1		C		
20	300421	HOUSING,ASS'Y	1		C		
21	217367	SLEEVE	1		c		
22	223407	DECAL,EYE/EAR COVER	1		D		
23	211214	DECAL,WARNING	1		D	1	
24	219030	DECAL,WARNING S/T SHAFT	1		D		
25	302180	DRIVE, ASSY W/ CLIPS	1		D		
26	223412	CLIP,SPRING EXTERNAL	2		D		
27	217937	SCREW	1		С		
28	218315	NUT	1		c		
29	217672	WASHER,FLAT,M4	1		D		
30	215874	SCREW,M4X9.5	1		D		
31	219583	HOUSING,SPINDLE ASS'Y	1		c		
32	217477	COUPLING	1		D		
33	218094	COLLAR	1		c		
34	301082	KIT,GRASS SHIELD	1		c		j
35	300626	KIT,KNIFE	1		С		
36	224497-01	CUTTER	1		С		
	1						İ
	217935	SCREW	2		С		
	216682	NUT	2		С		
1	216595	SCREW	1		С		
40	111102	NUT,WING	1		С		

<sup>\*</sup> Indicates the part is included in a kit or assembly and is not available individually. Q=Quan. used C=Interchangeability S=Stocking code: A-Fast moving B=Med. fast C=Med. move D=Slow move E=N.L.A. F=Superceded or replaced by a new part

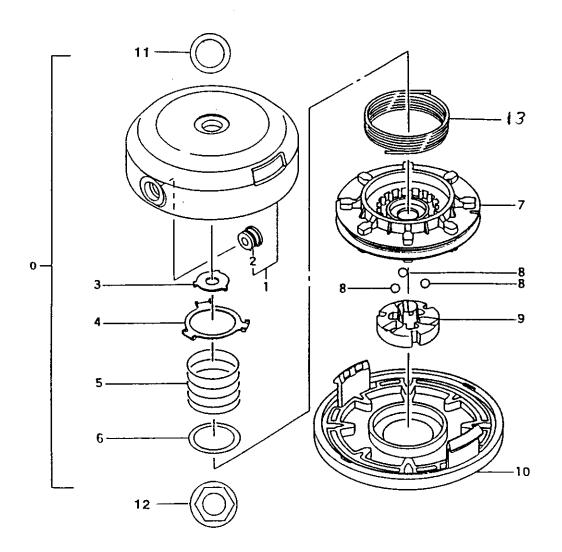


#### FIGURE 3

REF.	PART NO.	PART DESCRIPTION	Q	С	S	SERIAL NO.	REMARKS
0	323702-04	CARBURETOR, ASS'Y	1		С		
1 1	~~~	SCREW, PUMP COVER	2				
2	~~~	COVER, PRIMER PUMP	1				
3	223077	BULB, PRIMER	1		С		(1) Carb. Repair Kit
4	~~~	COVER, FUEL PUMP, ASS'Y	1		C		324013
5	~~~	SCREW, IDLE ADJ.	1				
							(2) Carb. Gasket/Diaphragm Kit
6	~~~	SPRING, IDLE SCREW	1				324009
7	~~~	(1)(2) GASKET, FUEL PUMP	1				
8	~~~	(1)(2) DIAPHRAGM, FUEL PUMP	1				(3) Swivel-Carb Kit
9	~~~	(1) SCREEN, FUEL PUMP INLET	1				224466
10	~~~	SHAFT ASS'Y, THROTTLE	1				
11	~~~	(1) SPRING, THROTTLE RETURN	1				
12	~~~	RING, SHAFT RETAINER	1				
13	~~~	(1) NEEDLE, IDLE	1				
14	~~~	(1) NEEDLE, HIGH SPEED	1				
15	~~~	(1) SPRING, IDLE NEEDLE	1				
16	~~~	(1) SPRING, HI-SPEED NEEDLE	1				
17	~~~	(1) SCREW, VALVE	1				
18	~~~	VALVE, THROTTLE	1				
19	~~~	(1) SCREW, METERING LEV. PIN	1				
20	~~~	(1) PIN, METERING LEVER	1			İ	
21	~~~	(1) LEVER, METERING	1		Ì		
22	~~~	(1) VALVE, INLET NEEDLE	1				
23	~~~	(1) SPRING, METERING LEVER	1	l	ł	1	ì
			i				
24	~~~	SEAT ASSEMBLY, CHECK VALVE	1	ĺ			
25	~~~	(1) PLUG, WELCH 5/16	1				İ
26	~~~	(1) PLUG, WELCH 1/4	1			ļ	1
27	~~~	(1) RING, SCREEN RETAINER	1	ļ	-		
28	~~~	SCREEN, CHECK VALVE	1				
29	~~~	(1) SCREW, METERING COVER	4	-			ļ
30	~~~	COVER, METERING COVER	1				
31	~~~	(1)(2) DIAPHRAGM ASS'Y, METER	1				
32	~~~	(1)(2) GASKET METERING DIAP.	1			ļ	
33	~~~	(3) SWIVEL	1				
34	~~~	(3) CLIP	1				
35	323601	CAP, LIMITER, HI	1		}	į	
36	323602	CAP, LIMITER, LO	2			İ	
					$\perp$		

<sup>(1) (2)</sup> Indicates the part is included in a kit or assembly and is not available individually. Q=Quan. used C=Interchangeability S=Stocking code: A=Fast moving B=Med. fast move C=Med. move D=slow move E=N.L.A. F=Superceded or replaced by a new part.

FIGURE 4 NYLON LINE HEAD



#### FIGURE 4

REF.	PART NO.	PART DESCRIPTION	Q	С	S	SERIAL NO.	REMARKS
0	27295	HEAD,AUTO,(TH-96RM)	1		В	·-	
1	786-33810-90	BODY,CUTTING	1		В		
2	788-33071-20	EYELET	2		Α		
3	760-33810-20	WASHER,MOUNTING	1		С		
4	785-33810-20	BASE,ADJUSTMENT	1		С		
5	793-33820-20	SPRING, REEL, SILVER	1		В		
6	792-33810-20	WASHER,ADJUSTMENT	1		Α		
7	787-33810-20	REEL	1		В		
8	673-35600-20	BALL,STEEL	3		В	İ	
9	790-33810-20	SLIDER,REEL	1		В		
10	789-33810-20	CAP,BODY	1		В		
11	27288	WASHER,ADAPTER	1		В		
12	27287	NUT,MOUNTING	1		В		
13		NYLON LINE .080			Α		
				ı			

<sup>\*</sup> Indicates the part is included in a kit or assembly and is not available individually. Q=Quan. used C=Interchangeability S=Stocking code: A-Fast moving B=Med. fast C=Med. move D=Slow move E=N.L.A. F=Superceded or replaced by a new part