Tanaka

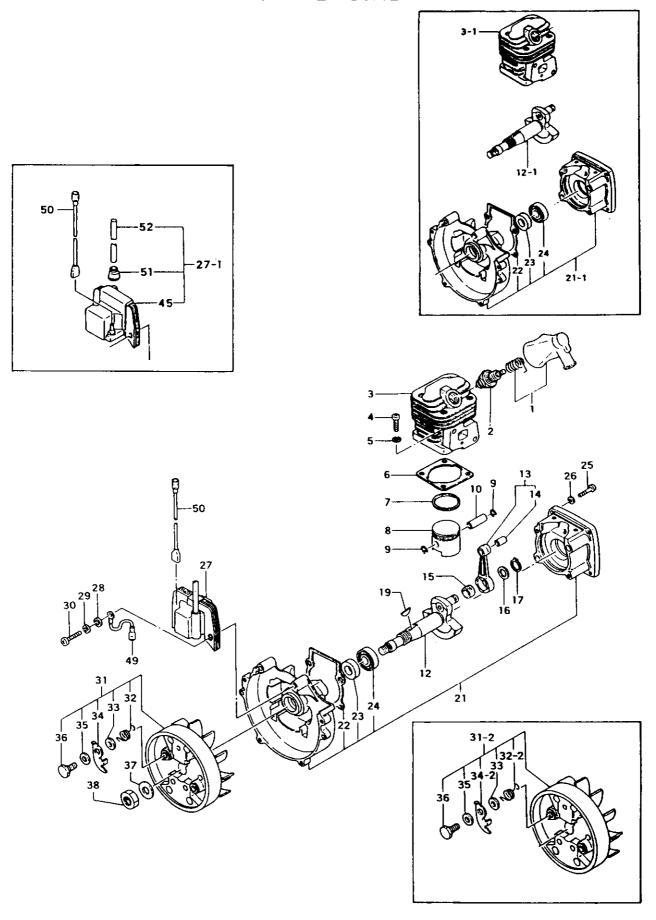
Parts Catalog

Trimmer/Brushcutter

Model: TBC-5000

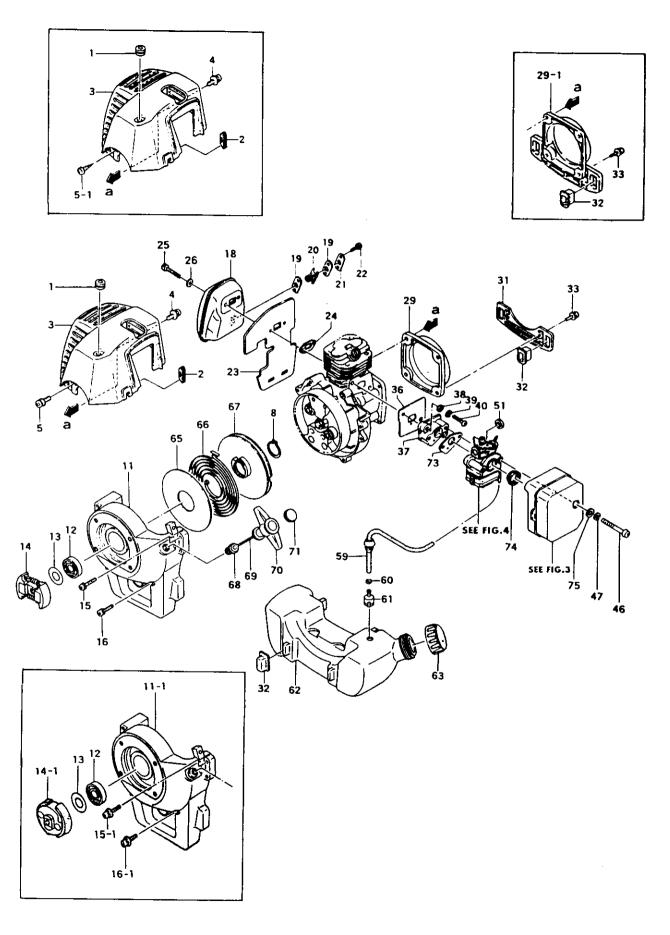
All Units Prior To Serial Number: -L019750

FIG.1 ENGINE



	HER PARTIER	at we	SERIA NER REMARKS
1-001	157-0631A-900	SPARK PLUG CAP ASS'Y	1
1-002 1-003 1-003,1 1-004 1-005	002-0634F-200	CYLINDER SCREW 5X18	1 1 1 P + 058471 1 H058472-
1-006 1-007 1-008 1-008 1-009 1-010	017-0631A-200 041-00000-210 031-0634F-800 031-0634F-201 039-06100-200 037-06097-200	PISTON PISTON CIR CLIP	1
1-012,1	059-0634F-210 059-0634F-210 046-0634F-810 061-0634F-800	CRANK SHAFT, DRIVEN SIDE CRANK SHAFT, DRIVEN SIDE CRANK SHAFT, DRIVEN SIDE CRANKSHAFT COMP. CONNECTING ROD COP. CONNECTING ROD COP.	1
1-014 1-015 1-016 1-017 1-019 1-021	999-62101-432 801-10205-202 993-50010-002 068-10100-200	NEEDLE BEARING F-79 NEEDLE BEARING 10148 PULLEY WASHER STOP RING C-10 EX WOOD-RUFF KEY 3X13X4.5 CRANK CASE ASSY	1 1 1 1 1 1 1 1 1 1 1 1 1 1 1 1 1 1 1
1-021,1 1-022 1-023 1-024 1-025 1-026	090-06097-200		1 P H058472- 1 1 1 4 4 4 4
1-027 1-027,1 1-028 1-029 1-030 1-031	167-20516-900 992-00050-011 992-10050-012 990-11050-201		1
1-031 1-031 1-031,2 1-032 1-032 1-032	155-20515-901 155-20514-901 790-0633H-210 790-0635A-200	MAGNETO ROTOR ASSY, TC-5000 MAGNETO ROTOR ASSY, TC-5000 MAGNETO ROTOR ASSY, AS-5000 STARTER PAWL SPRING STARTER PAWL SPRING STARTER PAWL SPRING	1 I
1-033	7.90-0633M-210 786-00601-200 788-0633M-201 2 788-0633M-210	STARTER PAWL SPRING STARTER PAWL SPRING STARTER PAWL WASHER STARTER PAWL STARTER PAWL STARTER PAWL STARTER PAWL SHIM 0.6T	2
1-036 1-036 1-036 1-037 1-038 1-045	991-11120-01	STEP BOLT	2 I -J065051 J065052- J133531- 1 N J147781-
1-049 1-050 1-051 1-052	178-0631A-806 560-20517-206	EARTH CORD COMP. STOP CORD COMP. RUBBER CAP HIGH TENSION CORD. 150L	1 1 1 N J147781- 1 N J147781-

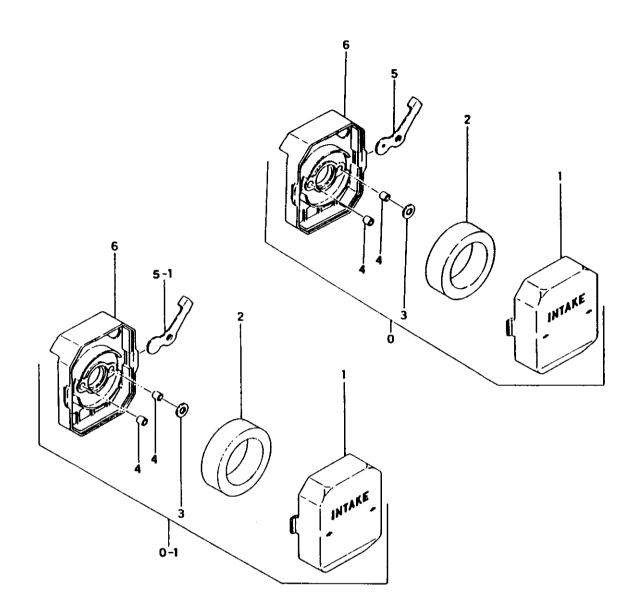
FIG.2 ENGINE COMPONENTS



MER	/	Na Jaks
REF NER PARKER	PARMANE	SERIN REA REMARKS
2-001 202-01003-201 2-002 203-0631A-200 2-003 738-0631A-201 2-004 994-15040-222	SECONDARY CORD GROWNET	1 1 1 1 1 1 P H249660 H249661- -H249660
2-008 993-50017-002 2-011 112-0635A-200 2-011.1 112-0635A-800 2-012 999-61600-001	TAPPING SCREW 4.5X16 STOP RING C-17 EX FAN CASE FANCASE COMP. VERMILION BALL BEARING #6000ZZ PROPELLER SHAFT SHIM A 0.20	2 N H249661- 1 -H249660 1 N H249661-
2-013 175-35500-200 2-014 277-0634F-900 2-014,1 277-0635H-800	SCREW 5X20/S	1 1 1 R -J194956 1 J194957- 1 -H249660 1 N H249661-
2-016,1 994-16050-402 2-016,1 994-16050-422 2-018 706-0631A-800 2-018 706-0631A-801		3 I - H249660 3 I H249661- 3 J035361- 1 I - H249660 1 H249661- 2 B - H119250
	SCREW 4X8/S SCREW 4X8/S	2 H119251- 1 1 2 N - H033200
2-025 990-51050-503 2-026 992-01050-011 2-029 218-0634F-206	NUFFLER GASKET HEX. HOLE BOLT 5X50	1 P H033201- 1 2 2 1 P -K005750 1 P K005751-
2-032 655-00940-201 2-033 994-15040-222 2-036 403-0631A-200 2-036 403-0631A-200	TANK BRACKET FUEL TANK CUSHION RUBBER SCREW 4X22/PS INLET MANIFOLD GASKET INLET MANIFOLD GASKET INLET MANIFOLD GASKET	1 D K005751- 2 1 I -J065051 1 I J065052- 1 K075477-
2-038 992-01050-013	SMALL WASHER 5 2 S.WASHER 5 SCREW 5X22	1 2 M 2 2 2 2 2 2 2 2 2 2 2 2 2 2 2 2 2
2-060 680-00731-201	B NUT 6 FUEL PIPE ASS'Y CLIP PPUMP FILTER BODY ASS'Y	
2-065 827-0635A-200 2-066 779-0635A-200 2-067 774-0635A-200 2-067 774-0635A-200	TANK CAP ASS'Y RECOIL SPRING CASE COVER RECOIL SPRING STARTER PULLEY STARTER PULLEY STARTER PULLEY	1
2-068 780-01800-200	STARTER PULLEY ROPE GUIDE STARTER ROPE 3.5X960	1 D H248661-

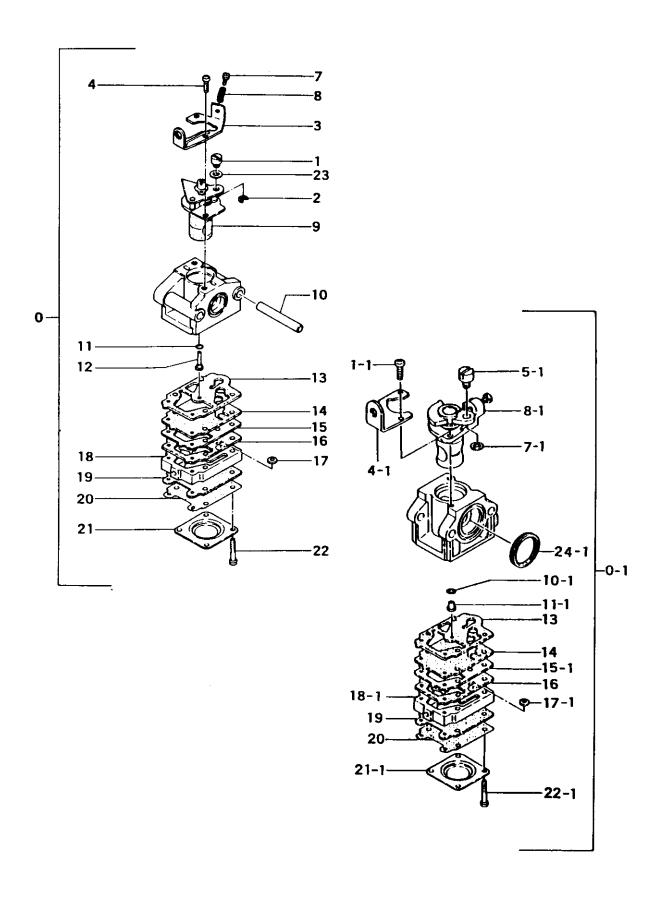
aes	NER PARTER	PARMAME	STY SERIAME	AEMARKS
2-070 2-071 2-073	785-10207-201 833-10207-200 402-0602K-200	STARTER HANDLE STARTER HANDLE CAP CARBURETOR GASKET	1 1 B -J065051	Ar .
2-073 2-074 2-075	1431-0602K-200	CARBURETOR GASKET AIR CLEANER GASKET SHALL VASHER 5	1 J065052-	
1				
		·		
	5			

FIG.3 AIR CLEANER



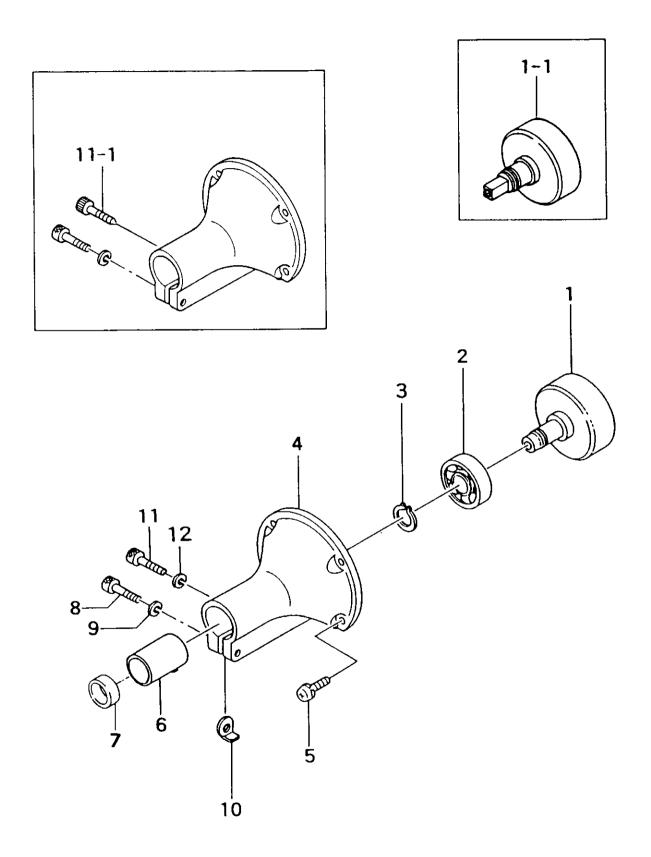
REF	NER PARTER	PARTIANE		IT SERIAMER REMARKS
3-000 3-000,1 3-001 3-002 3-003 3-004	410-0635A-900 424-0602K-201		1 1 1 1 1 2	-J035360
3-005 3-005,1 3-006	528-0602K-200 528-0635A-200 423-0602K-210		1 B 1 1	-J065051 J065052-

FIG.4 CARBURETOR



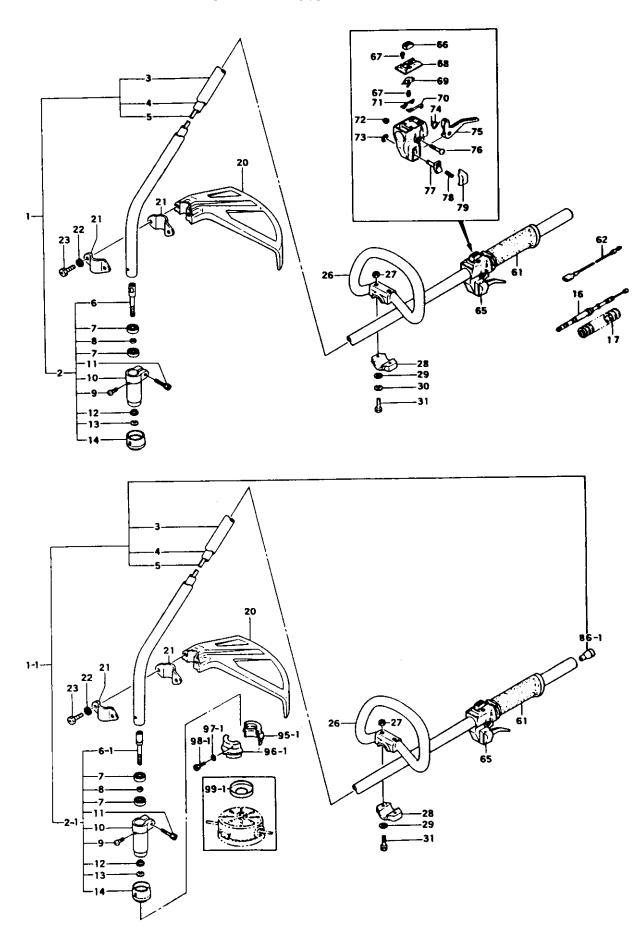
REF. NEP PARTIER PARTIANE SERVINE	R REMARKS
4-000 455-25119-900 CARBURETOR ASSY, WY 1 1 - J048790	RET
4-000,1 455-25135-900 CARBURETOR ASS'Y, WYJ-11 1 J048791- 4-001 539-25101-200 SWIVEL 1 1 1 1 1 1 1 1 1 1 1 1 1 1 1 1 1 1 1	
4-003 544-25100-200 ADJUSTER STAY 1 2 1 2	
4-007	
4-010 437-25100-200 SLEEVE 2 1 4-011 550-25100-200 O-RING 1 4-012 599-25100-440 MAIN JET #44 1	
4-013 577-25100-200 PUNP GASKET 1 1 576-25100-200 PUNP DIAPHRAGN 1	!
4-015	
4-018 575-25119-800 PUMP BODY COMP. 1 4-019 475-25001-200 DIAPHRAGN GASKET 1	
4-020 474-25001-800 NETERING DIAPHRAGN COMP. 1 1 4-021 476-25006-200 DIAPHRAGN COVER 1 4-022 548-25100-200 SET SCREW 4	
4-023 549-25100-200 THRUST WASHER 1 2	
4-004.1 544-25120-200 CABLE ADJUST STAY 1 1 1 4-005.1 539-25120-200 SWIVEL 1 1 4-007.1 489-25100-200 STOP RING 1	
4-008,1 488-25129-800 THROTTLE VALVE COMP. 1 4-010,1 550-25100-200 0-RING 1 4-011,1 599-2000W-440 MAIN JET #44	
4-013 577-25100-200 PUMP GASKET 1 1 576-25100-200 PUMP DIAPHRAGN 1	
4-015.1 523-25100-201 PUMP PLATE 1 1 4-016 522-25100-200 CIRCUIT PLATE 1 1 4-017.1 578-25007-200 INLET SCREEN 1 1	
4-018,1 575-25135-800 PUMP BODY COMP. 1 1 4-019 475-25001-200 DIAPHRAGH GASKET 1	
4-020 474-25001-800 METERING DIAPHRAGN COMP. 1 1 4-021,1 476-25004-200 DIAPHRAGN COVER 1 1 4-022,1 548-25101-200 SET SCREW 4	
4-024.1 431-0634C-200 CLEANER PACKING	

FIG.5 CLUTCH CASE



REF. NUER CARNER	CARTIANE COMP. ANNH	SERVINER REMARKS
PAR PAR PAR	CLUTCH SHAFT COMP 48MM	
5-001,1 289-00025-800	CLUTCH DRUN COMP.	1 P K259751-
5-003 993-50012-002	BALL BEARING #6201ZZ STOP RING C-12 EX	1 D K259751-
	CLUTCH CASE, VERMILION CLUTCH CASE, VERMILION	1 B -H119250 1 H119251-
	CLUTCH CASE, VERNILION	1 N H249661-
5-006 599-0635A-200	SCREV 5X16/S ANTI-VIBE RUBBER	1 H H249661-
5-007 342-37711-200 5-007 342-37711-200		1 N K259751- 1 D L019501-
5-008 990-51050-203	HEX. HOLE BOLT 5X20	1 -H249660
5-008 990-51050-253 5-009 992-10050-013	HEX. HOLE BOLT 5X25 S.VASHER 5	1 H H249661-
5-009 992-10050-062 5-010 249-0630G-201		1 1
5-011 990-51050-153	HEX. HOLE BOLT 5X15 SPECIAL BOLT	1 N H249661- 1 N K259751-
5-012 992-10050-062		1 N H249661-
5-012 992-10050-062		1 D H278441-

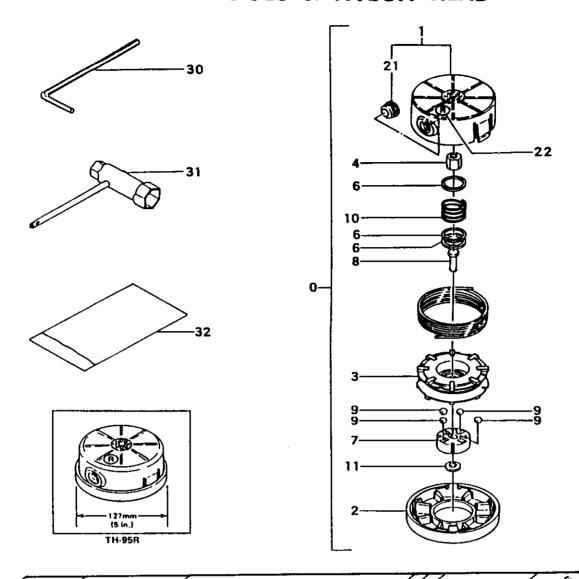
FIG.6 HANDLE



REF. NEP	PARTIER	PARTHAME	SE MANUEL	REMARKS
6-001 341- 6-001 341- 6-001 341- 6-001 341-	37651-900 37651-920 37651-920 37656-900 37651-920	DRIVE SHAFT PIPE ASSY DRIVE SHAFT PIPE ASSY	1 H 249660 1 H 249661- 1 I 1 I J655552- 1 R J072810- 1 R J148781-	
6-001,1 341- 6-002 300- 6-002 300- 300-	37651-940 37651-900 37656-900 37651-900	DRIVE SHAFT PIPE ASSY DRIVE SHAFT PIPE ASSY GEAR CASE ASSY GEAR CASE ASS'Y GEAR CASE ASSY GEAR CASE ASSY	1 K161111- 1 K270521- 1 J065551 1 J065552- 1 R J072811- 1 K161111-	
6-003 341- 6-003 341- 6-004 350-	37651-200 37651-210 37651-220 37651-200	GEAR CASE ASSY DRIVE SHAFT PIPE DRIVE SHAFT PIPE DRIVE SHAFT PIPE FLEXIBLE LINER FLEXIBLE LINER	1 P K270521- 1 R - H249660 1 H249661- 1 R - H249660 1 P249661-	
6-006 6-006 6-006,1 6-007	-37651-200 -37651-201 -37651-210	FLEXIBLE SHAFT CUTTER SHAFT CUTTER SHAFT CUTTER SHAFT BALL BEARING 608DD COLLAR	1	For spare part,Order #344-3765E-200
6-009 990- 6-009 990- 6-010 300- 6-011 994- 6-012 760-	-10050-101 -11050-101 -37651-200 -25050-301	SCREW 5X10 SCREW 5X10 GEAR CASE BOLT 5X30 PS W/PLUS SPECIAL WASHER S.WASHER 8	1 M 1 1 1 1 1 1 1 1 1 1 1 1 1 1 1 1 1 1	
6-014 310- 6-016 885- 6-017 164-	-37656-200 -37651-200 -0631A-802 -13014-010	CUTTER HOLDER CUTTER HOLDER CUTTER HOLDER THROTTLE WIRE COMP. PROTECTION TUBE 13X1401 SAFETY GUARD COMP.	1 I -J065551 1 J065552- 1 J072810- 1 I -L006290	
6-021 442 6-022 992 6-022 992 6-023 990	-37400-200 -10060-062 -10060-012 -23060-151	SAFETY GUARD COMP. GUARD BRACKET S.WASHER 6 S.WASHER 6 BOLT GX15 W/PLUS PLUS BOLT GX16	1 P L006291- 2 H 2 I -H058471 2 I H058472-	
6-027 991 6-027 991 6-028 506 6-029 992	-01060-041 -01060-011 -37651-200 -01060-011	HANDLE BRACKET A, 22MM	1 M 2 M 2 1 1 2 M	
6-031 990 6-031 990 6-061 504 6-062 178	-23060-451 -23060-431 -37400-200 -37300-801	S.WASHER 6 BOLT 6X45 BOLT 6X43 SHAFT GRIP STOP CORD COMP. THROTTLE LEVER ASS'Y	2 D H119251- 2 P H119250 1 P H119251- 1 2 1	
6-067 993 6-068 259 6-069 262 6-070 177	-42030-081 -37101-200 -37101-200 -37101-200	STOP SWITCH TAPPING SCREW 3X8 STOP SWITCH BASE STOP SWITCH SPRING EARTH TERMINAL B EARTH TERMINAL A	1 3 1 1 1 1	
		SELF-LOCK NUT 5 STOP RING 6	1 1	

BR /		/// / 15
REF. NEP PARTIER	PARTIANE	SET SERVINER REMARKS
6-074 832-37101-200 6-075 880-37101-200 6-076 994-31050-251	THROTTLE ARM	1 1 1 1
6-079 956-37101-200 6-086,1 320-37651-200 6-095,1 306-37651-200 6-095,1 306-37651-200	LOCK BUTTON SPRING LOCK BUTTON SPACER VINDING PROTECTOR COVER C WINDING PROTECTOR COVER C WINDING PROTECTOR COVER C WINDING PROTECTOR COVER C	1
6-096,1 308-37651-200 6-096,1 308-37651-201 6-097,1 992-10050-062 6-098,1 990-51050-203	WINDING PROTECTOR COVER B WINDING PROTECTOR COVER B WINDING PROTECTOR COVER B S.WASHER 5 HEX. HOLE BOLT 5X20 WINDING PROTECTOR COVER	1 H J148781- 1 I -K075476 1 K075477- 2 N J148781- 2 N J148781- 1 N J148781-
6-099,1 307-37301-201	WINDING PROTECTOR	1 P K075477-


FIG.7 TOOLS & NYLON HEAD



REF	MER PARMER	PARTMANE	<u> </u>	Ø	SERIA NER REMARKS
7-000	783-33071-900	RYLON HEAD ASS'Y (TH-95R)	1	I	-H076054
7-000	783-33071-901		1	П	H076055-
7-000		NYLON HEAD ASS'Y (TH-95R)	1	- 1	K009351-
7-001		CUTTING BODY COMP.	1	I	-H078054
7-001	786-33004-900	CUTTING BODY ASS'Y	1		H076055-
7-002	789-33004-201	BODY CAP	1	-	
7-003 7-004 7-006 7-006 7-007 7-008	792-33004-200 792-33004-200 790-33004-200	DRIVE NUT R/H SILVER REEL WASHER REEL WASHER	1 1 4 3 1		-K009350 K009351-
7-009 7-010 7-011 7-021 7-022 7-030	793-33071-200 358-02103-200 788-33071-200 926-33071-200		4 1 1 2 1	N	H076055-
7-031 7-032	829-20000-800 948-39907-200	COMBI. BOX SPANNER 13X19 .PLUS TOOL BAG	1		

FIG.8 MARKS

2





CAUTION

TO AVOID POSSIBLE INJURY, GUARD MUST BE IN PLACE DURING OPERATION. FOR SAFE USE, FOLLOW INSTRUCTIONS IN OWNER'S MANUAL EYE PROTECTION SHOULD BE WORN BY USER OF THIS UNIT.



Tanaka. PREMIER.



5

Tanaka

CAUTION

TO AVOID POSSIBLE INJURY. GUARD MUST BE IN PLACE DURING OPERATION.
FOR SAFE USE, FOLLOW INSTRUCTIONS IN CHIER'S MANUAL.
EYE PROTECTION SHOULD BE WORN BY USER OF THIS WIT.

Tanaka. PREMIER. —5-1

REF	NER PARTER	PARMAME	Ŋ	SERVINE	REMARKS
8-001 8-002	906-37701-200 919-37701-200	NAME PLATE, TBC-5000 CAUTION WARK	1 N	H278441- H278441-	
8-003 8-004		SYMBOL WARK B NAME PLATE, TBC-5000	1 N	H278441- -H278440	
8-004.1 8-005	950-37651-200 929-33006-201	PRENIER MARK A Symbol Wark	1 N 1	H278441- -H278440	
8-005,1 8-006	951-37651-200 923-33700-200	PREMIER MARK B LEVEL MARK	1 N	H278441-	