

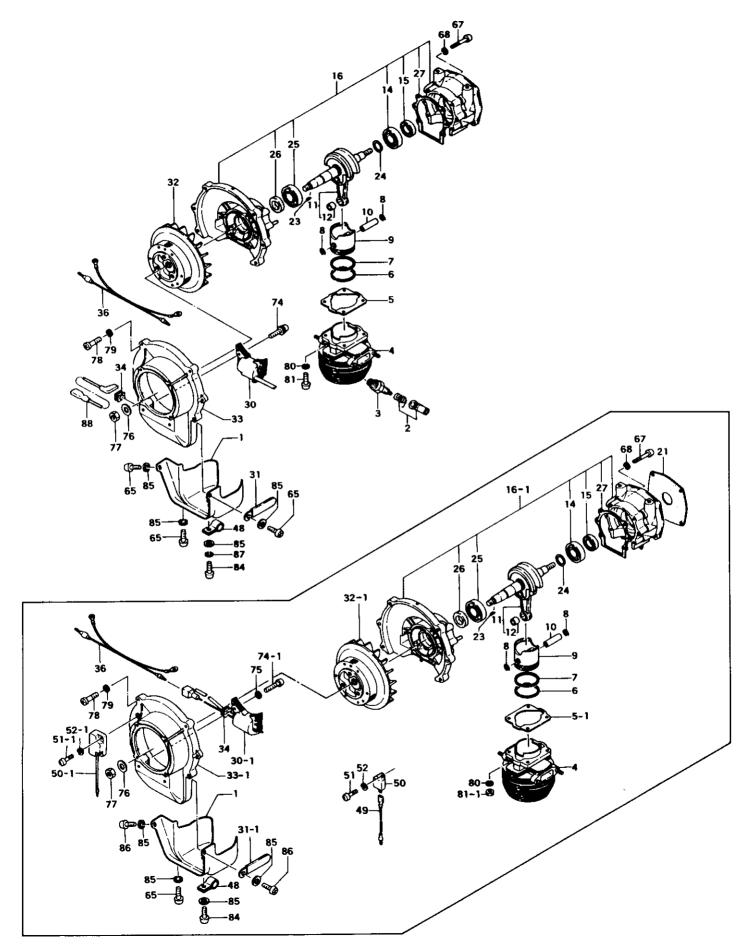
Parts Catalog

Trimmer/Brushcutter

Model: TBC-501

All Units Prior To Serial Number: -J235750



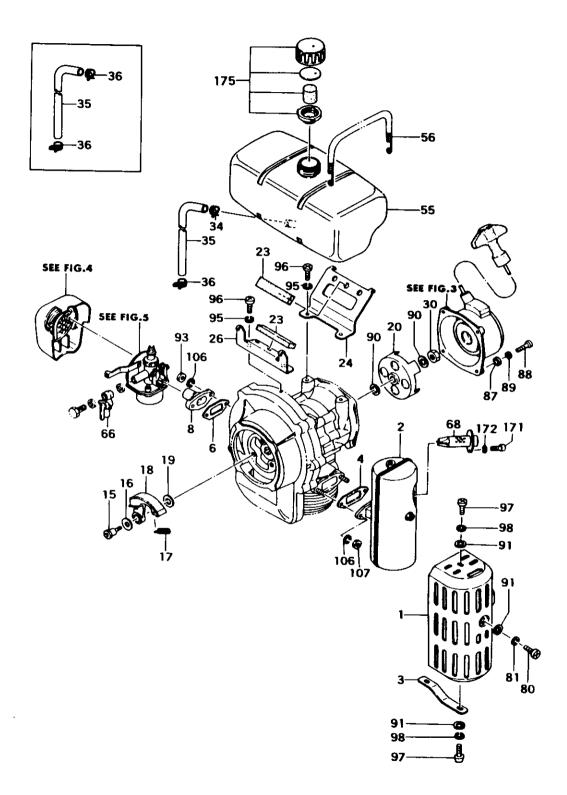


/	JER		at 3
REF	NER PARNER	PARNAME	SERVANER REMARKS
1-001 1-002 1-003 1-004 1-004 1-004	016-10205-210 157-04000-900 018-00502-200 002-10200-802 002-10239-800	CYLINDER COVER SPARK PLUG CAP ASS'Y SPARK PLUG BN6A CYLINDER CONP. CYLINDER CONP. CYLINDER CONP.	1 1 1 1 1 R -C020116 1 -J234750 1 P J234751-
1-005,1 1-005 1-006 1-007 1-008 1-009	017-10200-202 040-10100-200 041-10100-201	PISTON RING PISTON PIN CIRCLIP	1 R ~E180255 1 E180256- 1 1 2 1
1-010 1-011 1-011 1-011 1-012 1-014	046-10230-801 046-10230-802 046-10230-810 999-62101-004	PISTON PIN 10X35 CRANK SHAFT COMP. CRANK SHAFT COMP. TTI TYPE CRANK SHAFT COMP. NEEDLE BEARING F1010B BALL BEARING #6202, 35MM/0D	1 1 R -B048855 -J234750 1 N J234751- 1 1
1-016,1	072-10201-900 072-10206-900 072-10241-900 072-10242-910	OIL SEAL 15307 CRANK CASE ASS'Y CRANK CASE ASS'Y CRANK CASE ASS'Y CRANK CASE ASS'Y RECOIL STARTER GASKET	1 1 1 1 1 1 1 1 1 1 1 1 1 1
1-023 1-024 1-024 1-024 1-024 1-025	071-02007-210 071-02007-220 071-02007-230 071-02007-240	WOOD-RUFF KEY 3X13X5 CRANK SHAFT SHIN 0.10 CRANK SHAFT SHIN 0.15 CRANK SHAFT SHIN 0.20 CRANK SHAFT SHIN 0.30 BALL BEARING #6203, 40NN/OD	1 V V V V 1
	090-10200-201 090-10200-202 167-21508-800 187-20751-801	OIL SEAL 17307 CRANK CASE GASKET CRANK CASE GASKET IGNITION COIL CONP. IGNITION COIL CONP. IGNITION COIL CONP.	1 1 I -E180255 1 E180256- 1 R -C203602 1 -J234750 1 N J234751-
1-031 1-031 1-032,1	198-05015-800 155-21714-800 155-21714-801	CORD CLAMP CORD CLAMP ASS'Y CORD CLAMP COMP. NAGNETO ROTOR COMP. NAGNETO ROTOR COMP. NAGNETO ROTOR COMP.	1 R -A312360 1 I -J234750 1 J234751- 1 R -E249775 1 -J234750 1 N J234751-
1-033 1-034		FAN CASE GRONNET STOP CORD COMP. STOP CORD COMP.	1 -J234750 1 N J234751- 1 I -A312360 1 A312361- 1
1-049	173-0075G-800 159-21401-870 159-21401-871 159-21401-871 159-21401-872	IGNITOR LEAD WIRE CONP., B75N IGNITOR LEAD WIRE CONP., B75N IGNITOR CONP. TTI-1D IGNITOR CONP. TTI-1E IGNITOR CONP. TTI-1F IGNITOR CONP. TTI-1F	1 M E180258- 1 D J234751- -C203602 1 N -E180255 1 M E180256- 1 D J234751- -C203602
1-051 1-051	990-11040-141 990-11040-081 990-11040-081 992-10040-012 992-10040-012 992-10040-012	SCREV 4X8 SCREV 4X8 S.VASHER 4 S.VASHER 4	2 -E180255 1 M E180256- 1 D J234751- 2 -E180255 1 E180255 1 E180256- 1 D J234751-
1-065 1-065 1-067	990-11050-101 990-11050-101 990-11060-301	SCREW 5X10	1 M 3 4

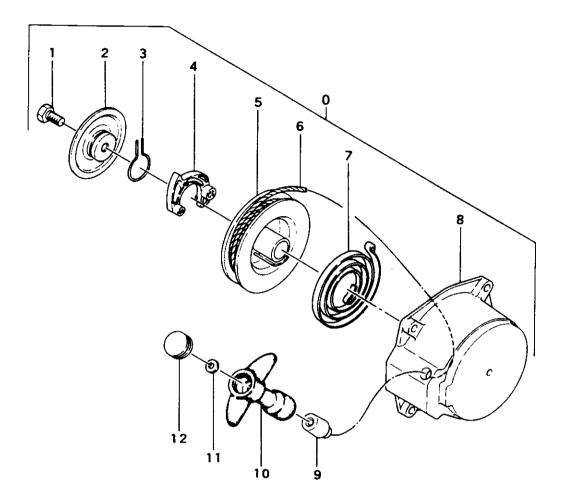
- To be cont'd -

		111 5
	THER PARNER	SERVINER REMARKS
	D-012 S. VASHER 6 D-012 S. VASHER 6 D-181 SCREV 4X18	4 H 4 2 H
1-075 992-11040 1-076 992-00100 1-076 992-01100 1-077 991-09100	9-226 SCREV 4X22/VS 9-012 S.VASHER 4 9-011 SHALL VASHER 10 9-011 WASHER 10 9-001 NUT 10 (L.H. THREAD) 9-251 SCREV 6X25	2 2 1 1 1 1 4
1-079 992-10060 1-080 992-11060 1-080 992-10080 1-081,1 991-01060	0-012 S.WASHER 6 0-012 S.WASHER 6 0-012 S.WASHER 6 0-012 S.WASHER 6 0-011 S.WASHER 6 0-011 NUT 6 0-181 SCREW 6X18	4 H 4 H 4 H 4 H 4 H 4 -J234750 4 K J234751-
1-084 990-11050 1-085 992-01050 1-086 990-11050 1-087 992-10050	9-121 SCREW 5X12 9-011 WASHER 5 9-121 SCREW 5X12 9-012 S.WASHER 5 1-800 STOP CORD CONP.	1 4 2 D J234751- 1 N J234751- 1 N J234751- 1 N J234751-

FIG.2 ENGINE COMPONENTS

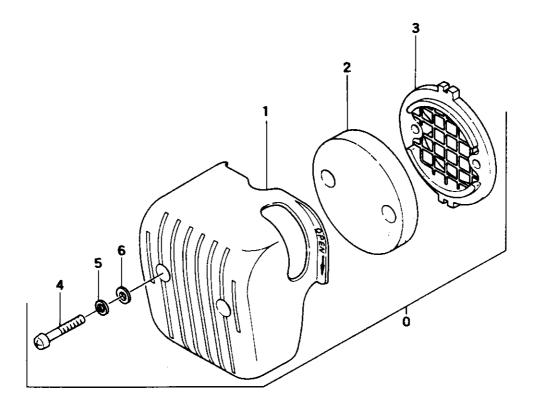


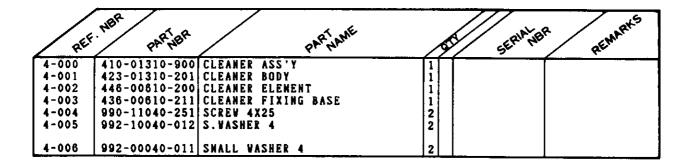
	~~~~~~~~~~~~~~~~~~~~~~~~~~~~~~~~~~~~~~~		6
OFF	NER PARTER	PARTIANE	ST SERVINER REMARKS
2-001 2-002 2-002 2-003 2-003 2-004	738-10219-200 706-10239-800 706-10239-801 733-10219-200 733-10219-201	NUFFLER PROTECTOR NUFFLER CONP. NUFFLER CONP. NUFFLER STAY	1         -C048744         QL         QL           1         P         C048745-         1         1         -C048744         1         C048745-         1         1         C048745-         1         1         C048745-         1         1         C048745-         1         1         1         1         1         1         1         1         1         1         1         1         1         1         1         1         1         1         1         1         1         1         1         1         1         1         1         1         1         1         1         1         1         1         1         1         1         1         1         1         1         1         1         1         1         1         1         1         1         1         1         1         1         1         1         1         1         1         1         1         1         1         1         1         1         1         1         1         1         1         1         1         1         1         1         1         1         1         1         1         1         1
2-006 2-008 2-015 2-015 2-016 2-016	393-04001-201 357-02110-202 357-10112-204 358-02103-200	INLET WANIFOLD GASKET INLET WANIFOLD CLUTCH STEP BOLT CLUTCH STEP BOLT VASHER CLUTCH WASHER A	1 1 3 -J234750 3 N J234751- 3 -J234750 3 N J234751- 3 J234750- 3 N J234750- 3 N J234750- 3 N J234750- 3 N J234750- 3 N J234750- 3 N J234750- 3 N J234750- 3 N J234750- 3 N J234750- 3 N J234750- 3 N J234750- 3 N J234750- 3 N J234751- 3 N J234751- 3 N J234751- 3 N J234751- 3 N J234751- 3 N J234751- 3 N J234751- 3 N J234751- 3 N J234751- 3 N J234751- 3 N J234751- 3 N J234751- 3 N J234751- 3 N J234751- 3 N J234751- 3 N J234751- 3 N J234751- 3 N J234751- 3 N J234751- 3 N J234750- 3 N J234751- 3 N J234751- 3 N J234751- 3 N J234751- 3 N J234751- 3 N J234751- 3 N J234751- 3 N J234751- 3 N J234751- A J234751- A J234751- A J234751- A J234751- A J234751- A J234751- A J234751- A J234751- A J234751- A J234751- A J234751- A J234751- A J234751- A J234751- A J234751- A J234751- A J234751- A J234751- A J234751- A J234751- A J234751- A J234751- A J234751- A J234751- A J234751- A J234751- A J234751- A J234751- A J234751- A J234751- A J234751- A J234751- A J234751- A J234751- A J234751- A J234751- A J234751- A J234751- A J234751- A J234751- A J234751- A J234751- A J234751- A J234751- A J234751- A J234751- A J234751- A J234751- A J234751- A J234751- A J234751- A J234751- A J234751- A J234751- A J234751- A J234751- A J234751- A J234751- A J234751- A J234751- A J234751- A J234751- A J234751- A J234751- A J234751- A J234751- A J234751- A J234751- A J234751- A J234751- A J234751- A J234751- A J234751- A J234751- A J234751- A J234751- A J234751- A J234751- A J234751- A J234751- A J234751- A J234751- A J234751- A J234751- A J234751- A J234751- A J234751- A J234751- A J234751- A J234751- A J234751- A J234751- A J234751- A J234751- A J234751- A J234751- A J234751- A J234751- A J234751- A J234751- A J234751-
2-017 2-017 2-018 2-018 2-018 2-018 2-019	342-10205-220 290-02110-802 290-10243-800 338-10243-800	CLUTCH SPRING CLUTCH SPRING CLUTCH ARN CONP. CLUTCH ARN CONP. CLUTCH ARN CONP. CLUTCH WASHER B	3 -J234750 J234751- -J234750 3 M 3 M J234751- -J234750 3 M J234751- -J234750
2-019 2-020 2-020 2-023 2-024 2-026	774-10205-201 798-10205-200 655-10209-201 653-10239-200	2.6 CLUTCH WASHER B STARTER PULLEY STARTER PULLEY FUEL TANK CUSHION RUBBER FUEL TANK BRACKET FUEL TANK BRACKET B	3 N J234751- 1 N 1 2 1 1
2-030 2-030 2-034 2-035 2-038 2-038	$\begin{array}{c} 991-09100-003\\ 991-11100-013\\ 680-10239-200\\ 700-08012-260\\ 680-02101-200\\ 680-02101-200\\ 680-02101-200 \end{array}$	CLIP FUEL PIPE CLIP	1 H 1 H 1 N C048745- 1 2 -C048744 1 C048745-
2-055 2-056 2-066 2-068 2-068 2-068	592-00750-900 721-10239-800	FUEL TANK BAND Pet-Cock Ass'y Tail Pipe Comp. Tail Pipe Comp.	1 2 1 1 1 1 P A312360 A312361-
2-081 2-081 2-087 2-088 2-088 2-089	992-11060-012 992-10060-012 992-01050-011 990-11050-251 990-11050-181 992-11050-012	S. WASHER 6 WASHER 5 SCREW 5X25 SCREW 5X18	1 N 1 V 4 N J234751- 4 -J234750 4 N J234751- 4 N
2-089 2-090 2-091 2-093 2-095 2-095	992-10050-012 801-10205-202 992-01060-011 991-01060-011 992-11060-012 992-10060-012	PULLEY VASHER VASHER 6 NUT 6 S.VASHER 6	4 2 3 2 4 H 4
2-096 2-096 2-097 2-098 2-098 2-106	990-11060-161 990-11060-141 990-11060-101 992-11060-012 992-10060-012 992-11060-012	SCREW 6X14 SCREW 6X10 S.WASHER 6 S.WASHER 6	4 H 4 2 2 H 2 H 2 H
2-106 2-107 2-171 2-172 2-175 2-175		NUT 6 SCREW 4X8	4 2 3 1 1 1 -A312360 1 A312361-



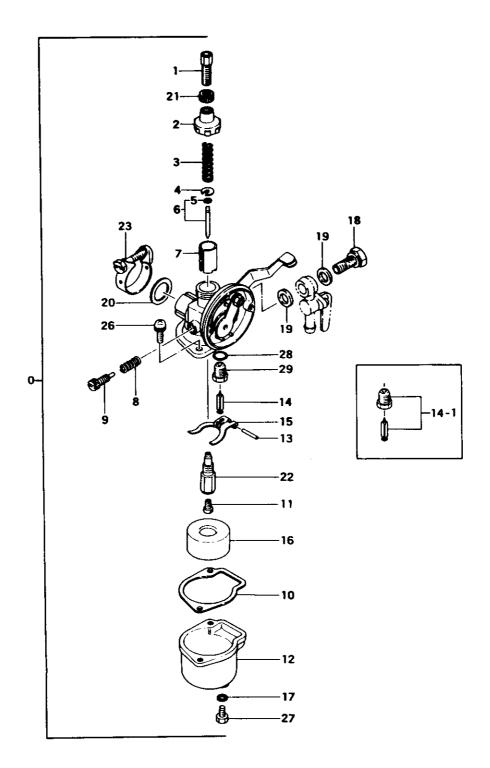
REF	NBR PARNER	PARNAME	1	SERVINER REMARKS
3-000	756-10205-900	RECUIL STARTER ASS'Y	1 1	
3-000	782-10205-900	RECOIL STARTER BODY ASS'Y	1	-J234750
3-000		RECOIL STARTER BODY ASS'Y	1 1	N J234751-
3-001	839-10205-200		1	-J234750
3-001	990-21060-121		1 N	N J234751-
3-002	837-10205-200	FRICTION PLATE	1	
2.002	838 1000F 000			
3-003 3-004		FRICTION SPRING	1	
3-004	788-10205-200			
3-005	774-10248-800	STARTER ROPE REEL CONP.		-J234750
3-005	783-10205-200	STARTER ROPE REEL CONP.	1 1	N J234751-
3-007		RECOIL SPRING		
5 001	110203-200	ACCUIL SPRING	11	
3-008	772-10205-200	RECOIL STARTER BODY	1,1	-J234750
3-008		RECOIL STARTER BODY	i n	
3-009	780-10118-200		1	-J234750
3-009	780-10108-200		1 î la	
3-010		STARTER HANDLE	- li  "	
3-011	992-01040-011		li	-J234750
				0204100
3-011	795-10243-200	ROPE STOPPER	1 1	N J234751-
3-012	839-10118-200	STARTER HANDLE CAP	i "	-J234750
3-012	835-10246-200	STARTER HANDLE CAP	lilm	N J234751-

#### FIG.4 AIR CLEANER



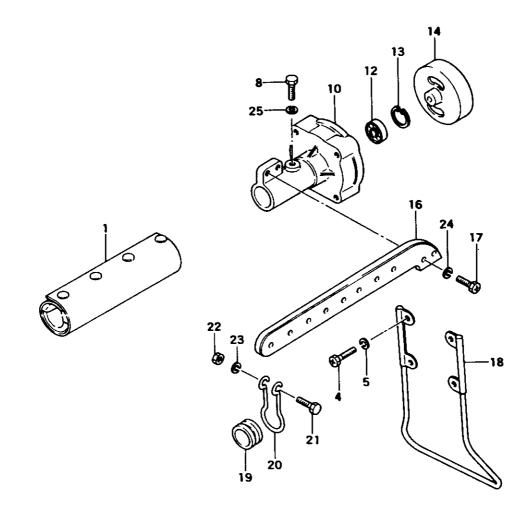


### FIG.5 CARBURETOR



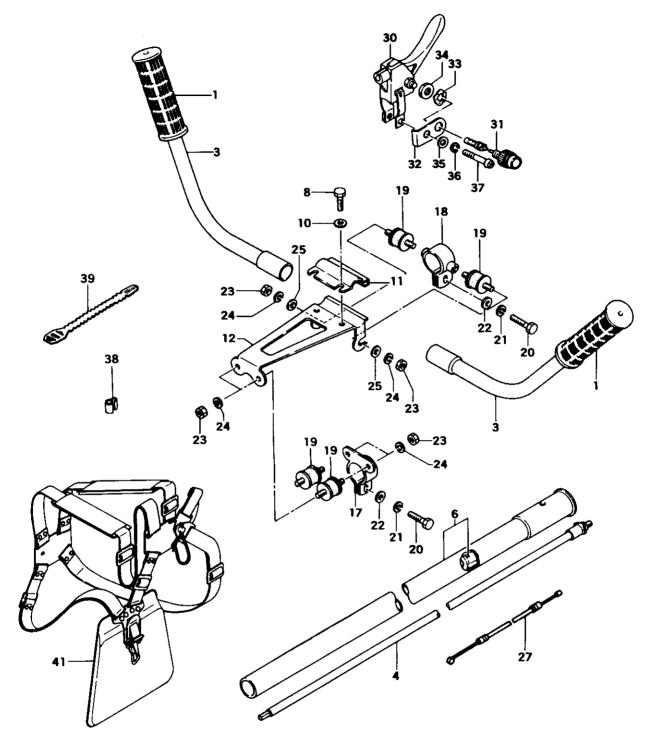
	af			ALS
QEF	NER PARNER	PARWAME	SERVANER RE	MARKS
5-000 5-001 5-001 5-002 5-002 5-002 5-003	455-20110-900 597-20400-200 597-20110-200 595-20400-200 595-20430-200	CARBURETOR ASS'Y CABLE ADJUSTER CABLE ADJUSTER BODY CAP	1 1 1 1 1 1 1 1 1 1 1	
5-003 5-004 5-004 5-005 5-006 5-006	619-20200-200 619-20110-200 593-20400-200 592-20433-900	THROTTLE VALVE SPRING THROTTLE SPRING RECEIVER THROTTLE SPRING RECEIVE JET NEEDLE CLIP JET NEEDLE ASS'Y #004 JET NEEDLE ASS'Y 004		
5-007 5-007 5-008 5-008 5-009 5-009	591-2000T-200 623-20400-200 623-20110-200 622-20400-200	THROTTLE VALVE THROTTLE VALVE 0.5X1.5 ADJUSTER SPRING ADJUSTER SPRING ADJUSTER SCREV ADJUSTER SCREV	1 H 1 1 1 N 1 N 1 H	
5-010 5-010 5-011 5-011 5-012 5-013	607-20110-200 599-20110-262 599-2001T-640 606-20400-200	FLOAT CHANBER GASKET FLOAT CHANBER GASKET NAIN JET MAIN JET #64 FLOAT CHANBER FLOAT ARM PIN	1 H 1 H 1 H 1 H 1 H	
5-013 5-014.1 5-014 5-015 5-015 5-015 5-018	803-20110-900	FLOAT ARN	1 1 1 1 1 1 1 1 1	
5-016 5-017 5-018 5-019 5-019 5-020	501-20110-200 500-20110-200 500-21700-200	FLOAT DRAIN PLUG GASKET FUEL INLET BOLT FUEL INLET GASKET FUEL INLET GASKET FLANGE GASKET	1 1 2 2 1 -E180255 2 1 E180256-	
5-021 5-022 5-022 5-023 5-026 5-026	598-20110-200 598-2004T-900 561-20400-900 994-14040-100	CABLE ADJUSTER LOCK NUT NEEDLE JET NEEDLE JET 2090 BODY BAND ASS'Y SCREV 4X10/S SCREV 4X10/S	1 1 1 1 2 2 4	
5-027 5-028 5-029	627-20200-200 550-21700-200 602-20110-200	O-RING	1 1 N E180256- 1 N E180256-	

## FIG.6 CLUTCH CASE



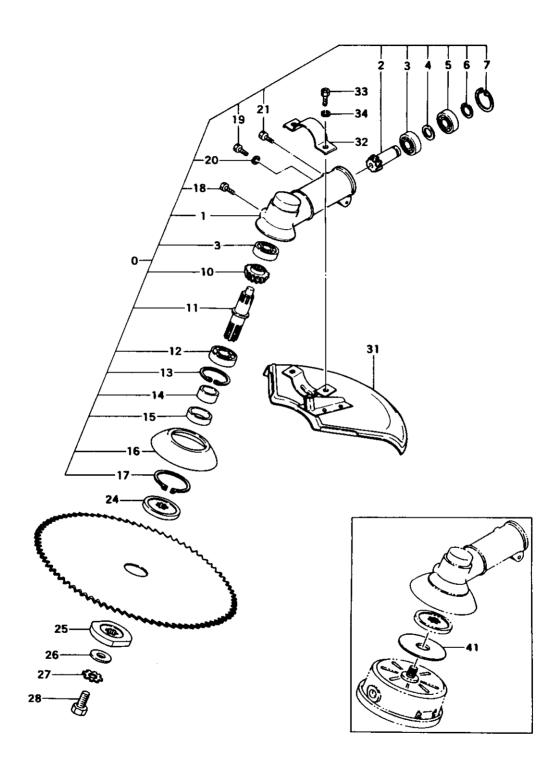
REF	NER PARIER	PARNAME		Ś	SERIANBR REMARKS
6-001	336-33800-800	CUSHION RUBBER COMP.	1	1	-C203602
6-001		CUSHION RUBBER COMP.			C203603-
6-004		PLUS BOLT 6X35	4		
6-005	992-10060-012		1		
6-008	990-21060-081	BULT DAS			
6-010	331-33800-200	LLUICH CASE	1		
6-012	000-81820-201	BALL BEARING #6202ZZ. 35NH/OD	1		
6-012	003-51035-002	STOP RING C-35 IN	1		
6-014		CLUTCH DRUN CONP.	1		
6-016		LIFTING NETAL	1		
6-017	990-21060-151	BOLT 6X15	2	I	-J234750
8-017	990-23060-151	BOLT 6X15 W/PLUS	2		J234751-
		•••••			
6-018	741-33800-800	STAND COMP.	1		
6-019		DRIVE SHAFT PROTECTOR	1		
6-020		LIPTING METAL STAY	1		
8-021	990-21080-181		1		
6-022	991-01060-011		1	1	
6-023	992-10060-012	S.WASHER B	1		
1					
8-024	992-10060-012		2	D	J234751-
6-025	992-10060-012	S. VASHER 6	1	1	l





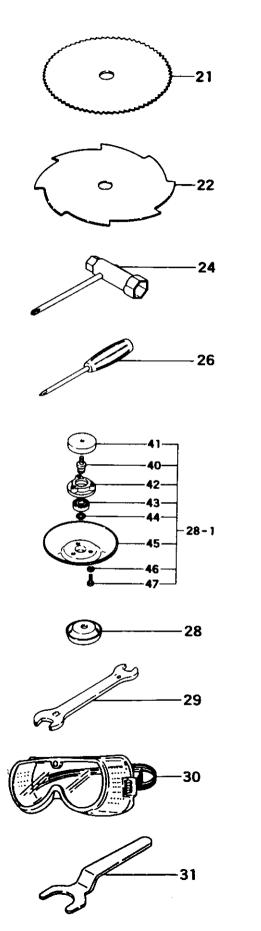
/	NER		ax5
REF	NER PARNER	PARMANE	ST SERIANS REMARKS
7-001 7-003 7-004 7-006 7-008 7-010	503-33800-200 500-33800-200 343-33800-200	HANDLE GRIP HANDLE Drive Shaft Drive Shaft Pipe Conp. Bolt 8x25	2 2 1 1 2 2 2
7-011 7-012 7-017 7-018 7-019 7-020	507-33800-800 448-33800-800 449-33800-800	HANDLE BRACKET A HANDLE BRACKET B CONP. STOPPER A COMP. STOPPER B CONP. CUSHION RUBBER COMP BOLT 8X20	1 1 1 1 4 2
7-021 7-022 7-023 7-024 7-025 7-027	991-01080-011 992-10060-012 992-01060-011	SHALL VASHER 8 NUT 6 S.VASHER 6	2 2 D J234751- 6 2 1
7-030 7-030 7-031 7-032 7-032 7-033	870-10239-910 170-01004-801 640-0062M-200 640-0062M-201	THROTTLE LEVER THROTTLE LEVER ASS'Y STOP BUTTON COMP. STOP BUTTON BRACKET STOP BUTTON BRACKET WAVE WASHER 8	1 -A312360 1 P A312361- 1 I -D107499 1 D107500-
7-034 7-035 7-038 7-038 7-038 7-037 7-038	$180 - 01004 - 200\\992 - 01050 - 011\\992 - 11050 - 012\\992 - 10050 - 012\\990 - 11050 - 251\\778 - 36100 - 200$	S.VASHER 5 S.VASHER 5 SCREV 5X25	1 N J234751- 1 N 1 N 1 3
7-039 7-041 7-041	746-33800-900	VIRE CLANP BAND Shoulder Belt Ass'y Shoulder Belt Ass'y.double V/P	2 1 R -C100830 1 C100831-

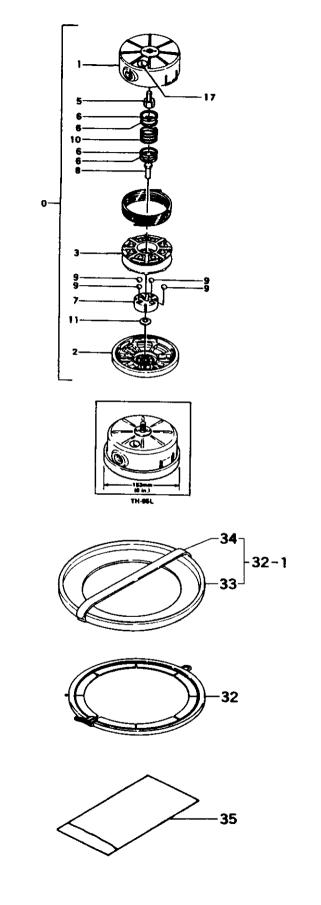
FIG.8 GEAR CASE



	NER PARNER	at we	DI SERMINER REMARKS
8-000	300-33800-900	GEAR CASE ASS'Y	
8-001 8-002 8-003	300-33800-200 302-33800-200 999-61600-000		1 1 2
8-004 8-005	320-33800-200 999-51600-002	SPACER BALL BEARING #6000Z, 26MN/0D	1 1
8-006 8-007 8-010		STOP RING C-10 EX STOP RING C-26 IN GEAP	1
8-011 8-012 8-013	304-33800-200 999-61600-200		1 1 1 1
8-014 8-015 8-015	999-66223-225	CUTTER SHAFT SPACER OIL SEAL 22327 OIL SEAL 22326	1 1 -J234750 1 P J234751-
8-016 8-017 8-018		PROTECTION COVER Stop Ring C-40 EX Bolt 8x10	
8-019 8-019 8-020	990-21060-221 990-23060-251 992-10060-012	BOLT 6X25	1 -J234750 1 N J234751-
8-021 8-021 8-024	990-21060-101 314-33800-200	1	1 D J234751- 1 -J234750 1 P J234751- 1
8-025 8-028	992-01080-011		
8-027 8-028 8-028 8-031	312-33411-200 312-37623-200	TOOTHED LOCK WASHER 8 L/H CUTTER FIXING BOLT/L.H.T. FIXING BOLT (L.H. THREAD) SAFETY COVER CONP.	1 1 K 1 1
8-032 8-033 8-034		COVER BRACKET Plus Bolt 6x20	1 2 2
8-041		SPACER. NYLON HEAD	

FIG.9 TOOLS & NYLON HEAD





REF	NER PARNER	PARNAME	ST SERVANER REMA
9-000 9-000 9-000 9-000 9-000 9-000 9-001	783-33670-900 783-33670-900 783-33670-910 783-33670-911 783-33670-912	NYLON CUTTING HEAD ASS'Y 95L NYLON CUTTING HEAD ASS'Y 95L NYLON HEAD ASS'Y (TH-95L) NYLON HEAD ASS'Y (TH-95L) NYLON HEAD ASS'Y (TH-95L) NYLON HEAD ASS'Y (TH-95L) CUTTING BODY COMP.	1 N C203803- 1 R -D151595 1 R -E064290 1 R -E275599 1 E275600- 1 R -D151595
9-001 9-001 9-001 9-002 9-002 9-002	786-33670-811	BODY CAP L	1 R -E064290 1 R -E275599 1 E275600- 1 R -D151595 1 R -E275599 1 E275600-
9-003 9-003 9-005 9-006 9-007 9-008	792-33004-200 790-33004-200	CORD REEL 8x1.25 L/H BOLT (GOLD) REEL WASHER	1 R -D151595 1 D151596- 1 4 1 1
9-009 9-010 9-010 9-011 9-017 9-021	793-33670-200 793-33910-200 358-02103-200 926-33670-200	REEL SPRING (SILVER)	4 1 -D151595 1 N D151596- 1 1 N E275600-
9-022 9-024 9-024 9-026 9-028.1 9-028	826-20000-200 829-20000-800 862-20000-200 601-33411-900	MOWING BLADE 8 TEETH 255 BOX SPANNER 17X19 COMBI. BOX SPANNER 13X19 ,PLUS PLUS DRIVER 4 FREE WHEELING DISK ASS'Y BOLT PROTECTION COVER	1 D J234751- 1 H 1 H 1 N 1 -J234750 1 N J234751-
9-029 9-030 9-031 9-032,1 9-032,1 9-032	540-33671-900 809-20000-202 615-33411-900 615-33411-900		1 D J234751- 1 N E064291- 1 N C203603- 1 N E064291- 1 I -J234750 1 J234751-
9-033 9-033 9-034 9-034 9-035 9-040	616-33411-200 948-39907-200	CUTTER COVER Cutter Cover Band Cutter Cover Band	1 N E064291- 1 D J234751- 1 N E064291- 1 D J234751- 1 D J234751- 1 I -D146125
9-040 9-040 9-041 9-042 9-042 9-042	604-33411-204 603-33411-200 602-33411-200 602-33411-201	DISK FIXING BOLT DISK FIXING BOLT FREE WHEELING DISK COVER FREE WHEELING DISK METAL FREE WHEELING DISK METAL FREE WHEELING DISK METAL	1 D146126- 1 D J234751- 1 D J234751- 1 D J234751- 1 -C182861 1 P C182862- 1 D J234751-
9-043 9-044 9-045 9-046 9-047 9-047 9-047	993-50015-002	BOLT 6X12	1 D J234751- 1 D J234751- 1 D J234751- 3 D J234751- 3 N 3 D J234751- 3 N 3 D J234751-

#### FIG.10 MARKS

