

Parts Catalog

Centrifugal Pump

Model: TCP-381

Part # 11392 06-25-96

TCP-381 OPTIONS AND ACCESSORIES

PERFECT MIX® 2-Cycle Engine Oll

700109 2.8 oz. Bottle, 1 Gallon Size (24*) 700108 16 oz. Self-measuring Bottle (24*) 700110 1 Gallon Jug Commercial Size (6*) * Case Quantity

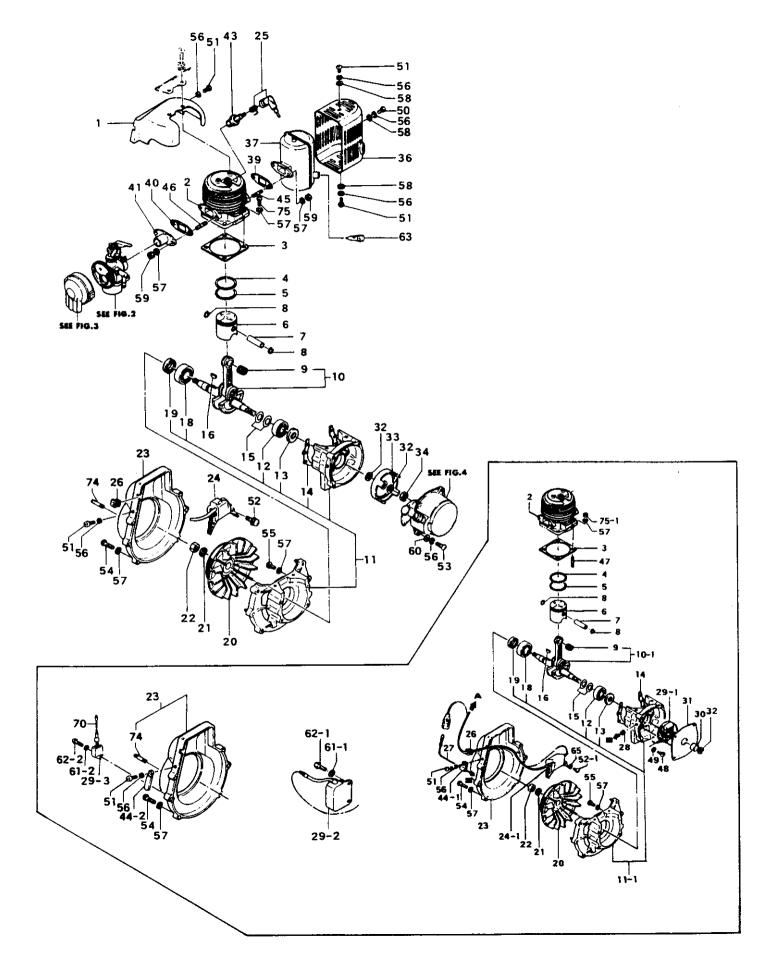
SPECIAL TOOLS



MANUALS / CATALOGS

045502	Owner's Manuai
11392	Parts Catalog

FIG. 1 ENGINE



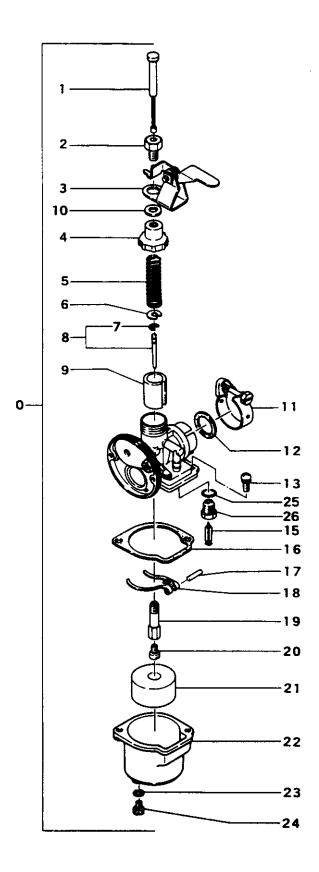
TCP-381 PARTS LISTING

REF.	PART NO.	PART DESCRIPTION		C		SERIAL NO	REMARKS
1	016-10205-210	COVER,CYLINDER	1		D		
2	002-10200-81	CYLINDER	1		D		
3	017-10200-21	GASKET,CYLINDER	1		A		
4	040-10100-200	RING, PISTON, TOP	1	ĺ	A	1	
5	041-10100-201	RING, PISTON	1		A		
6	031-10100-210	PISTON	1		A		
				ļ	· ·		
7	037-10100-200	PIN, PISTON, 10X35	1		в		
8	039-02000-201	CIRCLIP, PISTON PIN	2		A		
9	999-62101-004	BEARING, NEEDLE, F1010B	1		в		
10-1	046-10230-802	CRANKSHAFT	1				
10	046-10230-810	CRANKSHAFT	1		ם	G055341~	
11-1	072-10205-900	CRANKCASE,ASS'Y	1			~D029370	Used on points type units
	ļ				1		
11	072-10230-910	CRANKCASE,ASS'Y	1		D	D029371~	Includes bearings, seals & gasket
11	072-10230-91	CRANKCASE,ASS'Y	1			N155101~	Includes bearings, seals & gasket
12	999-61620-200	BEARING, BALL, #6202	1		в		
13	999-66153-000	SEAL,OIL,#15307	1		в		
14	090-10200-203	GASKET,CRANKCASE	1			~N155100	
14	090-10200-21	GASKET,CRANKCASE	1			N155101~	
15	071-02007-210	SHIM,15.2X20X.10	1		D		
15	071-02007-220	SHIM,15.2X20X.15	1		D		Shims are "as needed" to obtain
15	071-11600-230	SHIM,16X21X.20	1		D		correct c/s side clearance.
15	071-11600-240	SHIM,16X21X.30	1		D		· · · · · · · · · · · · · · · · · · ·
16	068-02000-200	KEY,WOODRUFF,3X13X5	1		D		
	999-61620-300	BEARING,BALL,#6203	1		С		
19	999-66173-000	SEAL,OIL,#17307	1		A		
20	155-21714-801	ROTOR, MAGNETO	1		c	~C223695	
20	155-21715-801	ROTOR, MAGNETO	1		D	C223696~	
21	992-01100-011	WASHER,10	1		в		
21	992-00100-011	WASHER,10	1		D		
22	991-15100-001	NUT,LH,10	1		c		
23	112-10231-800	CASE,FAN	1		D		
24-1	167-20751-801	COIL, IGNITION	1		С	~H124860	
24	167-21954-800	COIL, IGNITION	1		в	H124861~	
25	157-01570-900	CAP,SPARK PLUG,ASS'Y	1		c		
26	202-10200-201	GROMMET, SECONDARY CORD	1		D		
27	178-10100-800	CORD,STOP	1		D		
		GROMMET, PRIMARY CORD	1		D		
		BREAKER,CONTACT ASS'Y	1		c	~D029370	
29-2	159-21401-870	IGNITOR,TTI-ID	1		в	~E110091	

FIGURE 1 cont.

REF.	PART NO.	PART DESCRIPTION	la	С	s	SERIAL NO	REMARKS
29-3	159-21401-872	IGNITOR,TTI-1F	1			~H124860	
30	246-20701-201	CAM,MAGNETO	11		D	~D029370	
31	810-10200-200	GASKET, RECOIL STARTER	1		D		
32	801-10205-202	WASHER, PULLEY	2		c		
33	798-10205-200	PULLEY,STARTER	1	ł	D		
34	991-11100-013	NUT,10	1		lc		
36	738-03120-201	PROTECTOR, MUFFLER	1		в		
37	706-10225-800	MUFFLER	1		D		
39	737-10100-200	GASKET, MUFFLER	1		A	8	
40	403-02000-201	GASKET, INLET MANIFOLD	1		в		
41	393-02500-201	MANIFOLD,INLET	1		D		
43	018-11107-200	PLUG,SPARK	11		D		
44-1	198-01201-201	CLAMP,CORD	1		D	~E110091	
44-2	198-05015-800	CLAMP,CORD	1		Е	E110092~	
45	100-02100-200	BOLT,STUD,6X22	2		С		
	100-02000-200	BOLT,STUD 6X24	2		D		
	100-12000-200	STUD,6X26	4		D	F145502~	
48	990-11040-081	SCREW,4X8	2		С	D029371~	
	992-10040-012	WASHER,S,4	2		в	D029371~	
	990-11050-061	SCREW,5X6	1		D		
	990-11050-101	SCREW,5X10	4		В		
	990-11040-181	SCREW,4X18	2		D	~G055340	
	994-16040-226	, ,	2		D	G055341~	
53	990-11050-201	SCREW,MX20	4		D	~G055340	
	000 44050 404						
	990-11050-181		4			G055341~	
	990-11060-251		4		C		
	990-11060-301		4		D		
	992-10050-012		9	ĺ	A		
	992-10060-012		16		A		
30	992-01050-011	WASHER,5	3		A		
59	991-01060-011						
					A	COFFORT	
	992-10040-012	WASHER,5	4		I	G055341~	
	992-10040-012 992-10040-012		2		I	~E110091	
		SCREW,4X8	1		I	G055341~ ~G055340	
		ARRESTER, SPARK			- 1	~G055340 C223696~	
			'		1	~~~~~~~~~	
65	992-10040-012	WASHER.S.4	2		в	G055341~	
	173-0075G-800		1			E110092~	
		STUD,6X30	4				
		NUT,6	4			~F145501	
		SCREW,6X18	4			F145502~	

FIG.2 CARBURETOR



TCP-381 PARTS LISTING

REF.	PART NO.	PART DESCRIPTION	Q	С	s	SERIAL NO	REMARKS
0	455-21005-920	CARBURETOR, ASS'Y	1		С		
1	495-10209-800	WIRE, THROTTLE	1		D		
2	507-10209-200	BOLT, LINK MOTION	1		D		
3	490-10209-900	LEVER,LINK,ASS'Y	1		D		
4	595-21005-200	CAP,BODY	1		D		
5	594-20200-200	SPRING, THROTTLE VALVE	1		D		
6		RECEIVER, THROTTLE SPRING	1		D		
7		CLIP, JET NEEDLE	1		C	i	
		NEEDLE, JET, ASS'Y	1		С		
	1	VALVE, THROTTLE	1		D		
1	505-10209-200	WASHER, LINK MOTION	1		D		
11	561-20200-900	BAND,BODY ASS'Y	1		D		
		SEAL,MANIFOLD	1		С		
		SCREW,PS,4X10	2		D		
1	603-20400-200	· ·	1		Α		
		GASKET,FLOAT CHAMBER	1		В		
	605-20202-200	1	1		D		
18	628-20400-200	ARM,FLOAT	1	Ì	С		
10		·			_		
	598-2008T-950		1		D		
r .	599-2001T-780		1	ļ	С		
•	604-20110-200		1		С		
		CHAMBER, FLOAT	1		D		
	525-20701-200		1		D		
24	627-21700-200	SCREW, DRAIN	1		D		
25	552-22501-200	O-BING	1		С		
		SEAT,NEEDLE	1		c		
			ľ				
	· · · · · · · · · · · · · · · · · · ·	· <u>····································</u>	. 1				

FIG.3 AIR CLEANER

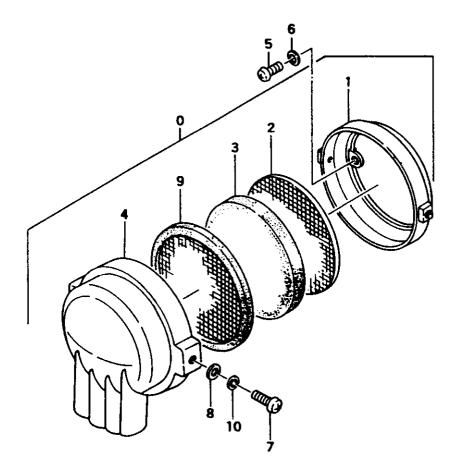


FIGURE 3

REF.	PART NO.	PART DESCRIPTION	Q	С	S	SERIAL NO.	REMARKS
0	410-00731-900	CLEANER, AIR ASS'Y	1		С		
1	423-00700-800	BODY, AIR CLEANER	1		D		
2	426-00700-210	HOLDER, CLEANER	1		D		
3	446-00700 - 220	ELEMENT, CLEANER	1		С		
4	424-00731-201	COVER, AIR CLEANER	1		С		
5	990-11040-101	SCREW,4X10	2		Α		
6	992-10040-012	WASHER,S,4	2		В		
7	990-11040-101	SCREW,4X10	2		Α		
8	992-01040-011	WASHER,4	2		С		
9	425-00700-200	HOLDER, CLEANER, A	1		D		
10	992-10040-012	WASHER,S,4	2		в		
Ĺ							

FIG.4 RECOIL STARTER

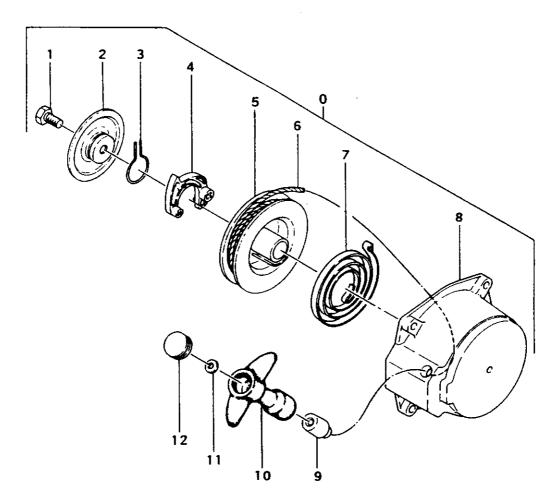
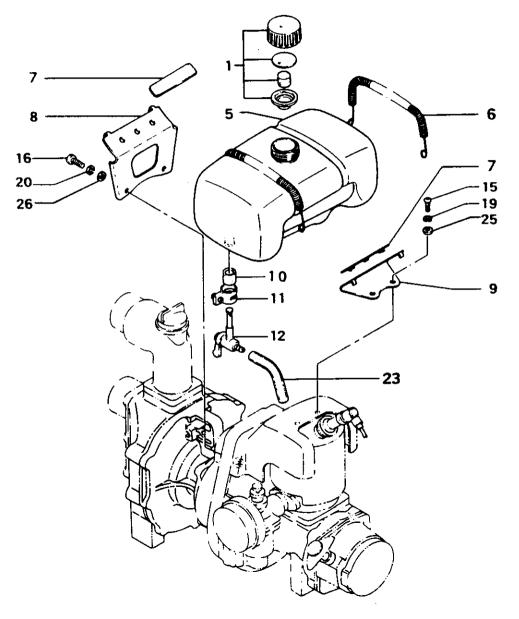


FIGURE 4

REF.	PART NO.	PART DESCRIPTION	Q	С	S	SERIAL NO.	REMARKS
0	762-10205-900	STARTER, RECOIL ASS'Y	1		D	~G055340	
0	762-10244-900	STARTER, RECOIL ASS'Y	1		D	G055341~	
1	990-21060-121	BOLT,6X12	1		С		
2	837-10205-200	PLATE, FRICTION	1		С		
3	836-10205-200	SPRING, FRICTION	1		С		
4	788-10205-200	PAWL,STARTER	1		С		
5	774-10246-800	PULLEY,STARTER	1		С		
6	783-10205-200	ROPE,STARTER	1		D		
7	779-10205-200	SPRING, RECOIL	1		В		
8	772-10205-200	BODY, RECOIL STARTER	1		D	~G055340	
8	772-10244-200	BODY, RECOIL STARTER	1		D	G055341~	
9	780-10108-200	RECEIVER, HANDLE	1		B		
10	785-10118-200	HANDLE,STARTER	1		С		
11	992-01040-011	WASHER,4	1		С	~F145501	
11	795-10243-200	STOPPER,ROPE	1		С	F145502~	
12	835-10246-200	CAP,STARTER HANDLE	1		С		

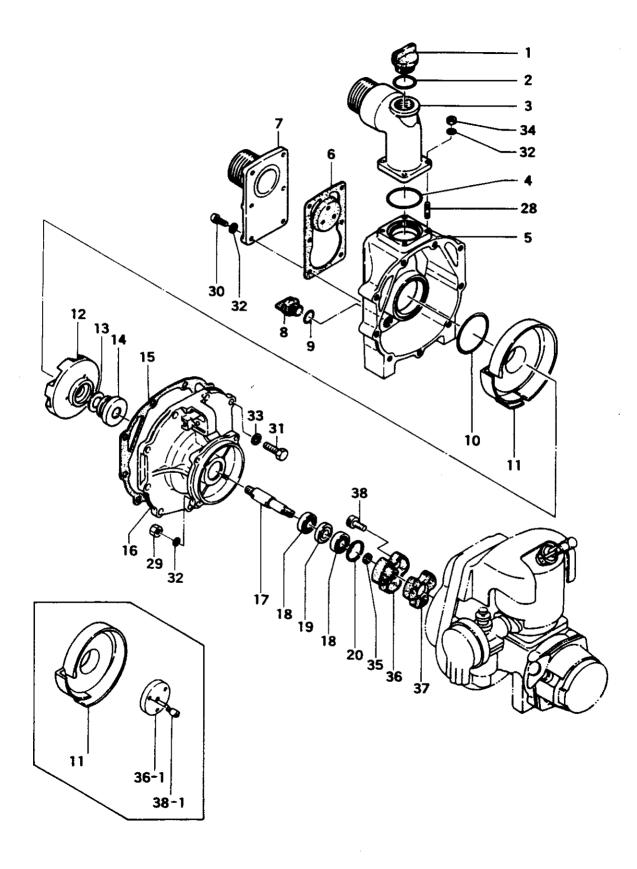
FIG.5 FUEL TANK



TCP-381 PARTS LISTING

REF.	PART NO.	PART DESCRIPTION	Q	С	S	SERIAL NO.	REMARKS
1	595-0135K-90	CAP,TANK	1		Α		
5	591-01047-200	TANK,FUEL	1		в		
6	648-01550-215	BAND, TANK HOLDING	2		C		
7	655-10209-201	RUBBER, TANK HOLDING METAL	2		D		
8	653-10209-201	BRACKET, TANK	1		D		
9	654-10209-201	METAL,HOLDING,B	1		D		
10	222-31700-200	TUBE,SEALED	1		С		
11	680-10209-200	CLIP	1		D		
12	592-10209-900	PET-COCK,ASS'Y	1		С		
15	990-11050-141	SCREW,5X14	2		D		
16	990-21060-121	BOLT,6X12	2		С		
19	992-10050-012	WASHER,S,5	2		Α		
20	992-10060-012	WASHER,S,6	2		Α		
23	700-05008-190	PIPE,FUEL,5X8X190	1		С		
25	992-01050-011	WASHER,5	2	İ	Α		
26	992-01060-011	WASHER,6	2		Α		

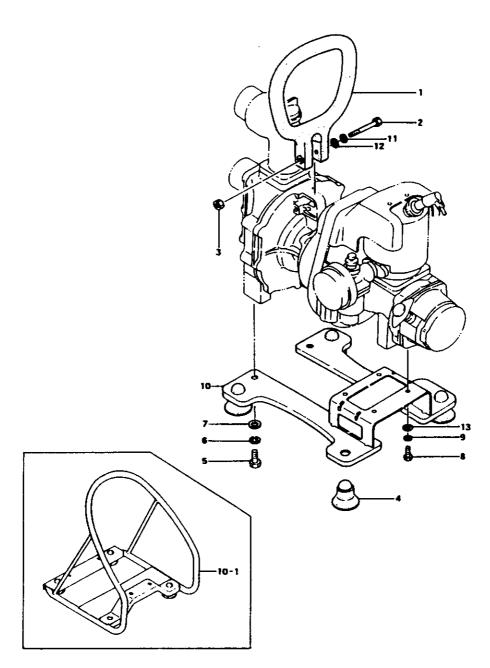




TCP-381 PARTS LISTING

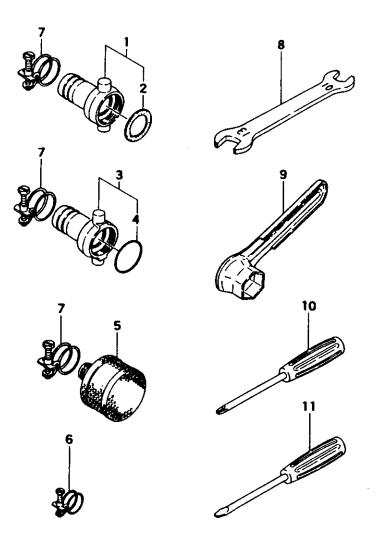
REF.	PART NO.	PART DESCRIPTION	Q	С	s	SERIAL NO	REMARKS
1	360-31200-210	PLUG,PRIMING	1	Ť	c		
2	999-67025-500	O-RING,P-25.5	1		c		
3	384-31700-212	ELBOW, DELIVERY	1		c		
4	999-67042-000	O-RING,P42	1		c		
5	330-31700-211	CASING	1		D		
6	350-31700-804	GASKET, SUCTION PLATE	1		c		
7		PLATE, SUCTION	1		D		
8		PLUG,DRAIN	1		C		
	999-67015-000	O-RING,P15	1		C		
		O-RING,P49	1		C		
	310-31700-211	CHAMBER, VOLUTE	1		С		
12	031-31700-211	IMPELLER	1		С		
		SHIM,10.2X15X.20	1		С		
		SHIM,10.2X15X.30	1		C		
		SHIM,10.2X15X.50	1		C		
		SEAL,MECHANICAL,ASS'Y	1		C		
		GASKET,CASING	1		В		
16	300-31700-212	PLATE,END	1		D		
	000 01700 000						
		SHAFT,IMPELLER	1		D		
		BEARING,BALL,#6001DD	2		В		
			1		С		
		RING,STOP,IN,C-28	1		С		
		BOLT,STUD 6X24	4		D		
29	991-01060-011	NUT,6	4		Α		
30	990-11060-201	SCREWIEVOO					
	990-21080-251		6		D		
	992-10060-012		9 14		D A		
	992-10080-012		14 9		B		
1		NUT,6	9				
		WASHER, PULLEY			A	C223696~	
			'		~	~~~~	
36-1	402-31700-201	COUPLING			ח	~C223695	
		COUPLING				C223696~	
		RUBBER,COUPLING				~C223695	
		RUBBER,COUPLING				C223696~	
		PIN,COUPLING	3			~C223695	
38		BOLT, HEX. HOLE, 8X14	3		1	C223696~	
		· · ·		Ì			

FIG.7 HANDLE & BASE



TCP-381 PARTS LISTING

REF.	PART NO.	PART DESCRIPTION	Q	С	S	SERIAL NO	REMARKS
1	500-31710-203	HANDLE	1		D		
2	990-21060-501	BOLT,6X50	1		D		
3	991-01060-011	NUT,6	1		Α		
4	312-31700-201	CUSHION	4		С		
5	990-21080-181	BOLT,8X18	2		D		
6	992-10080-012	WASHER,S,8	2		в		
7	992-01080-011	WASHER,8	2		A		
8	990-21060-161	BOLT,6X16	4		D		
9	992-10060-012	WASHER,S,6	4		Α		
10-1	080-31700-800	BASE	1		D	~C045094	
10	085-31710-801	BED,PUMP	1		D	C045095~	
11	992-10060-012	WASHER,S,6	1		A		
12	992-01060-011	WASHER,6	1		A		
13	992-01060-011	WASHER,6	4		A		



REF.	PART NO.	PART DESCRIPTION	Q	С	S	SERIAL NO	REMARKS
1	050-31701-900	COUPLING, 1-1/2"	1		С		
2	054-31701-200	GASKET, WATER COUPLING	1		С		
3	050-31701-900	COUPLING, 1-1/2*	1		С		
4	999-67038-012	O-RING,38	1		c		
5	100-31700-800	STRAINER, TCP	1		D		
6	132-31223-200	BAND,WIRE,33	1		С		
			Ì				
7	571-12150-200	CLAMP,WIRE,45	3		D		
8	808-20000-200	SPANNER,10X13	1		D		
9	850-20000-201	SPANNER, SPARK PLUG	1		D		
10	862-20000-200	SCREW DRIVER, PHILLIPS	1		D		
11	863-20000-200	DRIVER,SCREW	1		D		

FIG.9 MARKS

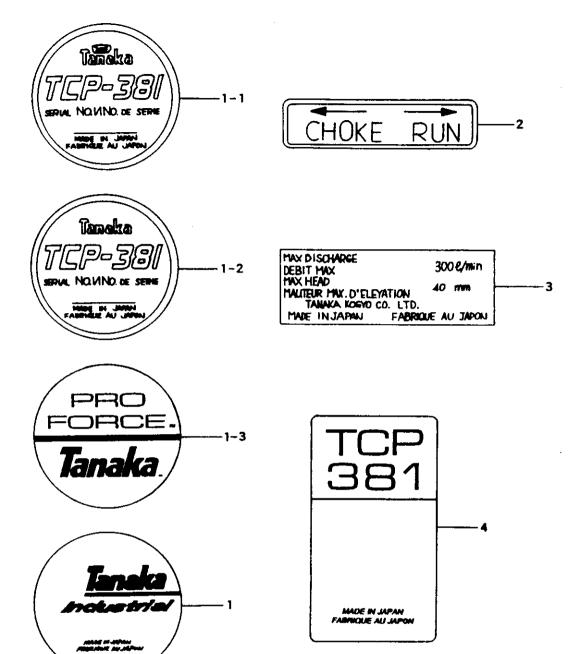


FIGURE 9

REF.	PART NO.	PART DESCRIPTION	Q	C	S	SERIAL NO.	REMARKS
1-1	140-31702-210	DECAL	1		D	~F137600	
1-2	140-31702-211	DECAL	1		D	~J007250	
1-3	950-31713-200	DECAL, PRO-FORCE A	1		D	~K239350	
1	929-10225-200	DECAL,SYMBOL	1		D	K239351~	
2	908-04021-200	DECAL,CHOKE	1		Ð		
3	892-31702-200	DECAL,OUTPUT	1		D		
4	906-31713-200	DECAL,TCP-381	1	ŀ	D	J007251~	
4	906-31713-201	DECAL, INDUSTRIAL	1		D	K239351~	