Tanaka.

Parts Catalog

Hedge Trimmer

Model: THT-210

Part # 12256 2-28-97

THT-210 OPTIONS AND ACCESSORIES

PERFECT MIX® 2-Cycle Engine Oil



700109 2.8 oz. Bottle, 1 Gallon Size (24*) 700108 16 oz. Self-measuring Bottle (24*) 700110 1 Gallon Jug Commercial Size (6*) * Case Quantity

MANUALS & CATALOGS

24897 Owner's Manual 12256 Parts Catalog

SPECIAL TOOLS

 006-29326-000
 Flywheel Remover
 001-29000-000
 Tachometer

 009-29323-500
 Piston Pin Remover
 070-2000W-500
 Pressure Tester

 037-29476-522
 Clutch Remover
 070-2000W-501
 Carb. Tool Kit

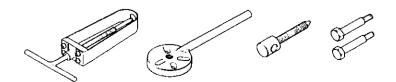
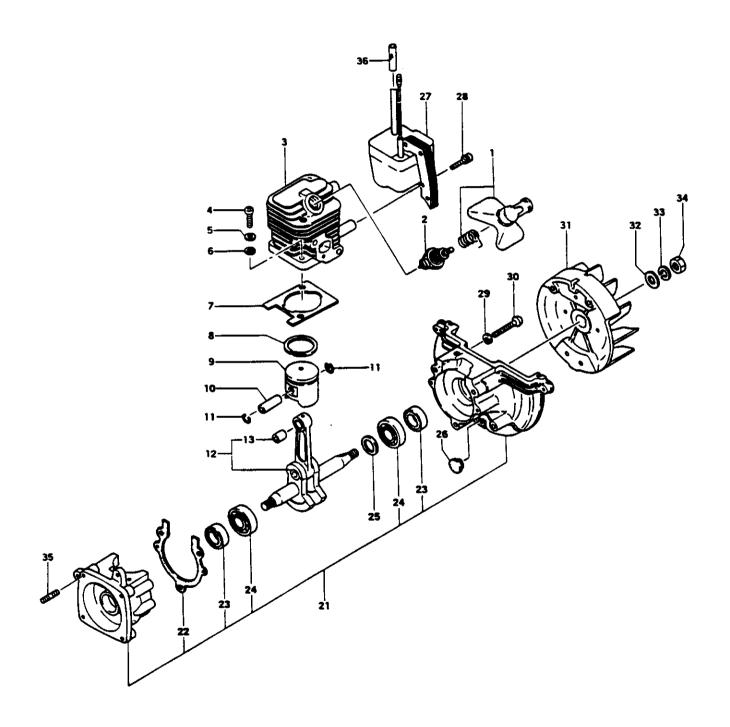


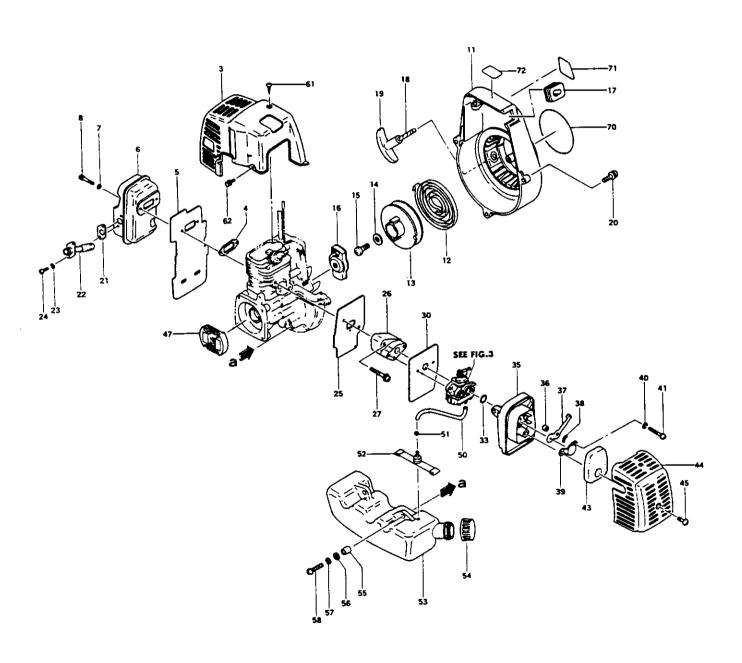
FIG.1 ENGINE



		<u> </u>	***		_	2101110	
REF.	PART NO.	PART DESCRIPTION	Q	С	S	SERIAL NO	REMARKS
1	157-06500-900	CAP,SPARK PLUG	1		В		
2	018-11660-21	PLUG,SPARK	1		В		
3	002-06500-201	CYLINDER	1		С		
4	990-11050-201	SCREW,MX20	2		D		
5	992-10050-012	WASHER,S,5	1		Α		
6	992-00050-011	WASHER,SMALL,5	2		C		
7		GASKET,CYLINDER	1		В		
8	041-00601-210	RING,PISTON	1		Α		
9	031-06500-200	PISTON	1		В		
10	037-06500-200	PIN,PISTON	1		디		
11	039-01620-200	CIRCLIP, PISTON PIN	2		A		
12	046-06500-800	CRANKSHAFT	1		미		
13	999-62081-225	BEARING,NEEDLE,F-810	1		c		
	072-06500-90	CRANKCASE ASS'Y	1		D		Includes bearings, seals & gasket.
		GASKET,CRANKCASE	1		С		more de bearinge, eedie a gasket.
1	999-66122-240	SEAL,OIL,12227	1		A		
	999-61600-100	BEARING,BALL,#6001	2		В		
1	330-00200-210	SHIM,12.2X19X.10	v		D		
							Shims are "as needed" to obtain
25	330-00200-220	SHIM,12.2X19X.15	V		Ы		correct c/s side clearance.
		SHIM,12.2X19X.20	V		D		
25	330-00200-240	SHIM,12.2X19X.30	V		D		
26	599-00601-200	CUSHION	1		D		
27	153-21532-90	COIL,IGNITION ASSY	1		С		
28	994-16040-226	SCREW,WS,4X22	2		D		
	992-10050-012	1	3		Α		
30	990-11050-301	SCREW,5X30	3		С		
31	155-21523-800	ROTOR,MAGNETO	1		D	;	
		WASHER,8	1		Α		
33	992-10080-012	WASHER,S,8	1		В		
34	991-01080-011	NUT,8	1		В		
35		BOLT,STUD,6X22	2		С		
36	250-06500-200	TUBE,INSULATOR	1		Ď		
		,					

^{*} Indicates the part is included in a kit or assembly and is not available individually. Q=Quan. used C=Interchangeability S=Stocking code: A-Fast moving B=Med. fast C=Med. move D=Slow move E=N.L.A. F=Superceded or replaced by a new part

FIG.2 ENGINE COMPONENTS



REF.	PART NO.	PART DESCRIPTION			_	SERIAL NO.	REMARKS
3	738-06500-20	PROTECTOR, MUFFLER	1	Ť	С		
4		GASKET,MUFFLER	1		c		
5	1	SHIELD,HEAT	1		c		
6		MUFFLER	1		D		
7		WASHER,5	2		Α		
8		BOLT,HEX,5X50	2		C		
11	112-06500-80	CASE,FAN	1		С		
12	780-06097-200	SPRING,RECOIL	1		Α		
13	774-06097-200	PULLEY,STARTER	1		в		
14	801-06091-200	WASHER,ROPE REEL	1		c		
15	839-00025-200	SCREW,SET	1		Ы		
16	798-06500-900	PULLEY,STARTER,ASS'Y	1		c		
17	203-0604A-202	GROMMET	1		c		
18	783-06097-200	ROPE,STARTER	1		С		
19	785-06410-200	HANDLE,STARTER	1		С		
20	994-15040-162	SCREW,PS,4X16	3		С		
21	751-06500-200	GASKET,MUFFLER	1		c		
22	721-06500-800	PIPE,TAIL	1		c		
23	992-10050-012	WASHER,S,5	2		A		
24	990-11040-081	SCREW,4X8	2		C		
25	403-06500-200	GASKET,INTAKE	1		В		
26	404-06500-800	INSULATOR,CARBURETOR	1		C		
		SCREW,5X25WS	2				
30	402-06500-200	GASKET,CARBURETOR	1		В		
1	999-67015-000		1		C		
	423-06500-80	BODY,CLEANER					
	470-06500-200		2				
37	528-06500-200	· · · · · · · · · · · · · · · · · · ·			D		
	992-04080-030	-	1		C		
39	476-01700-200	BOARD,BLOW OVER CHECK	1		D		
40	002 10050 010	MACHED C 7					
40 41	992-10050-012		2				
	990-11050-602		2		C		
		ELEMENT, CLEANER			A		
44	452-06500-200 380-0637C-200	COVER,CLEANER			C		
45 47	277-0635M-800		¦		В		
*'	277-0033IVI-000	CLUTCH	$\ \cdot\ $		В		
50	700-13005-115	PIPE,FUEL 3x5x115	$ _{4} $		c		
51	680-00731-201	CLIP 6.3			В		
1		FILTER, FUEL			Ä		
	<u> </u>	<u> </u>	ئــــــــــــــــــــــــــــــــــــــ				

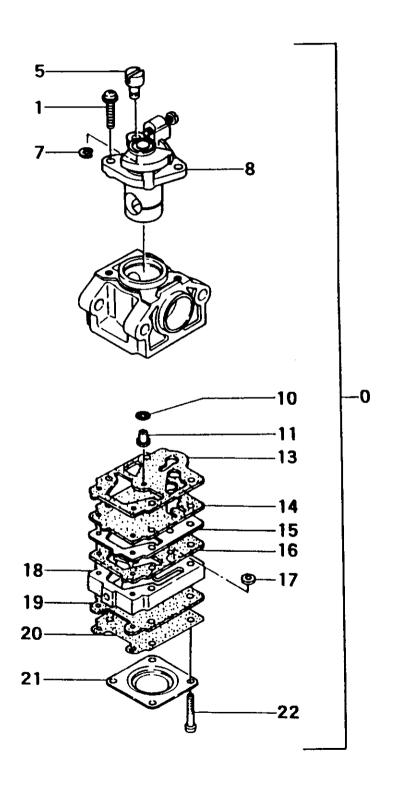
^{*} Indicates the part is included in a kit or assembly and is not available individually. Q=Quan. used C=Interchangeability S=Stocking code: A-Fast moving B=Med. fast C=Med. move D=Slow move E=N.L.A. F=Superceded or replaced by a new part

FIGURE 2 cont.

REF.	PART NO.	PART DESCRIPTION	Q	С	S	SERIAL NO.	REMARKS			
53	591-06500-00	TANK,FUEL PIPE,ASS'Y	1		С					
54	595-0650A-90	CAP,TANK	1		Α					
55	659-00801-200	COLLAR, TANK HOLDING METAL	2		С					
56	992-01050-011	WASHER,5	2		Α					
57	992-10050-012	WASHER,S,5	2		Α					
58	990-11050-181	SCREW,5X18	2		В					
61	990-72045-164	SCREW,TAPPING,4.5X16	1		С					
62	994-25040-128	BOLT,PS,4X12	2		С					
70	929-3210A-200	DECAL,INDUSTRIAL	1		D					
71	906-06502-200	DECAL	1		D					
72	911-06500-200	DECAL,SRS	1		D					

^{*} Indicates the part is included in a kit or assembly and is not available individually. Q=Quan. used C=Interchangeability S=Stocking code: A-Fast moving B=Med. fast C=Med. move D=Slow move E=N.L.A. F=Superceded or replaced by a new part

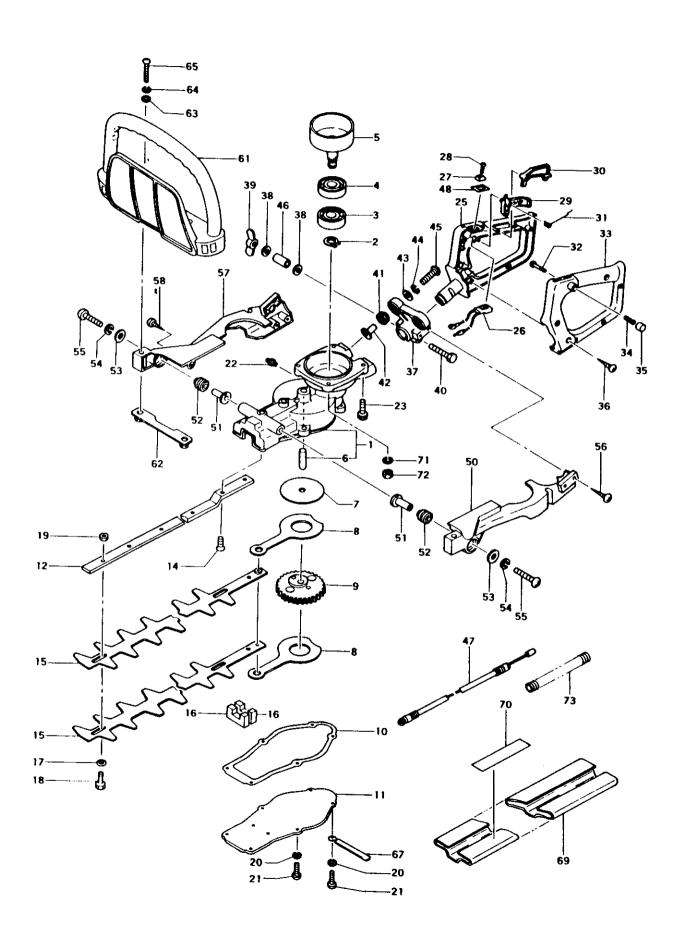
FIG.3 CARBURETOR



REF.	PART NO.	PART DESCRIPTION	Q	С	S	SERIAL NO.	REMARKS				
0	455-25146-900	CARBURETOR,ASS'Y	1		С						
1	548-25140-200	SCREW,THROTTLE SET	2		D						
5	539-25120-200	SWIVEL	1		D						
7	489-25100-200	RING,STOP	1		D						
8	488-25146-800	VALVE,THROTTLE	1	١.	D		Contained in Carb. Repair Kit				
10	~~~	*O-RING	1		С		650-25140-900				
							(Not availiable individually)				
11	599-2000W-410	JET,MAIN,#41	1		D						
13	~~~	*GASKET,PUMP	1		В						
14	~~~	*DIAPHRAGM,PUMP	1		В						
15	523-25100-201	PLATE,PUMP	1		С						
16	522-25100-200	PLATE,CIRCUIT	1		C						
17	~~~	*SCREEN,INLET	1		С						
18	575-25140-800	BODY,PUMP	1		D						
19	~~~	*GASKET,DIAPHRAGM	1		Α		:				
20	~~~	*DIAPHRAGM,METERING	1		Α						
21	476-25004-200	COVER,DIAPHRAGM	1		D						
22	548-25101-200	SCREW,SET	4		D						

^{*} Indicates the part is included in a kit or assembly and is not available individually. Q=Quan. used C=Interchangeability S=Stocking code: A-Fast moving B=Med. fast C=Med. move D=Slow move E=N.L.A. F=Superceded or replaced by a new part

FIG.4 GEAR CASE & HANDLE



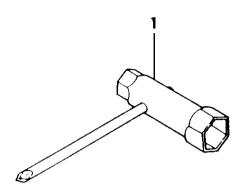
C==	DADTNO	,	,		_	SEDIAL NO	REMARKS
REF.	PART NO.	PART DESCRIPTION	_	Ü		SERIAL NO.	HEIWIANO
1		, and the second			В		
		RING,STOP,C14/OUTER	1		D		
3	999-61600-200	BEARING,BALL,#6002	1		В		
4	999-61600-202	BEARING,BALL,#6002Z	1		C		
5	288-33160-800	DRUM,CLUTCH	1		C	~M164900	
5	288-33180-80	DRUM,CLUTCH	1		D	M164901~	
		1					
6	305-33160-200	SHAFT,GEAR	1		D		
7	075-33160-200	PLATE,GUIDE	1		D		
8	101-33160-22	ROD,CAM	2		C		
9	307-33160-00	SET,GEAR #2	1		D		
10	303-33160-200	GASKET,GEARCASE	1		В		
11	630-33160-20	COVER,GEAR CASE	1		C		
12	122-33160-200	GUIDE,CUTTER,21"	1		В		
14	990-52060-165	BOLT,HEX,6X16	2		В		
15	CB-21A	BLADE,CUTTER,THT-210/2100	2		Α		
16	085-33160-200	SEAL,GREASE A	2		В		
17	129-33202-201	WASHER,7	4		Α		
18	124-33202-206	BOLT,BLADE,A	4		Α		
19	123-33202-200	NUT, CUTTER FIXING	4		A		
20	992-10040-062	WASHER,SPRING 4	8		Α		
21	990-51040-103	BOLT,HEX.HOLE,4X10	8		Α		
22	300-32250-801	NIPPLE,GREASE	1		D		
23	990-51060-143	BOLT,HEX,6X14	2		D		
25	050-33160-200	HANDLE,A	1		C		
26	170-33160-800	SWITCH,STOP	1		C		
27	258-11650-20	BUTTON,STOP	1	ŀ	C		
28	990-11030-101	SCREW,3X10	1		Α		·
29	230-33160-200	LEVER,THROTTLE	1		C		
30	231-33160-200	LEVER,SAFETY	1		D		
31	232-33160-200	SPRING,THROTTLE LEVER	1		D		
32	064-32530-200	PIN,PUSH	1		C		
33	051-33160-200	HANDLE,B	1		c		
34	066-32300-201	SPRING,STOPPER	1		D		
35	725-32600-202	CAP, PUSH PIN	1		C		
36	990-72045-164	SCREW,TAPPING,4.5X16	6		C		
37	058-33160-200	BRACKET,HANDLE	1		C		
		1					
38	992-00060-011	WASHER,SMALL,6	2	1	\c	}	
39	991-61060-012	NUT,WING,6	1		C		1
40	990-21060-551	BOLT,6X55 HEX	1		D		
41	266-32750-200	DAMPER,B	2		<u> c</u>		

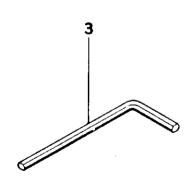
^{*} Indicates the part is included in a kit or assembly and is not available individually. Q=Quan. used C=Interchangeability S=Stocking code: A-Fast moving B=Med. fast C=Med. move D=Slow move E=N.L.A. F=Superceded or replaced by a new part

FIGURE 4 cont.

110	FIGURE 4 COIN. I H I - 210 PAR I S LISTING								
REF.	PART NO.	PART DESCRIPTION	Q	С	s	SERIAL NO	REMARKS		
42	276-32710-201	COLLAR,DAMPER B	2		В				
43	368-32057-200	WASHER,BRAKE SHAFT	2		С				
44	992-10050-012	WASHER,S,5	2		Α				
45	990-11050-301	SCREW,5X30	2		С				
46	294-33160-200	COLLAR	1		С				
47	885-06500-800	WIRE,THROTTLE	1		С				
48		DECAL,STOP BUTTON	1		D				
50	249-33160-20	BODY,CLAMP A	1		В				
51	276-32710-201	COLLAR, DAMPER B	2		В				
52	266-32750-200	DAMPER,B	2		С				
53		WASHER,BRAKE SHAFT	2		С				
54	992-10050-012	WASHER,S,5	2		Α				
55	990-11050-301	SCREW,5X30	2		С				
56		SCREW,TAPPING,4.5X12	4		D				
57	250-33160-20	BODY,CLAMP,B	1		В				
58		SCREW,TAPPING,4.5X12			D				
61		HANDLE			С				
62	040-33160-800	SUPPORT, HANDLE			C				
02	040-33100-600	SOFFORT, HANDLE							
63	992-01050-011	WASHER,5	2		Α				
64	992-10050-012	WASHER,S,5	2		Α				
65	990-11050-401	SCREW,5X40	2		c		i		
67	198-05015-800	CLAMP,CORD	1		c				
69	138-33160-200	COVER,CUTTER	1		c				
70	951-37900-200	DECAL,PRO-FORCE	1		D				
71	992-10050-012	WASHER,S,5	2		Α				
72	991-01060-011	NUT,6	2		Α				
73	164-07007-000	TUBE,PROTECTION	1		ם		ì		
1			[

^{*} Indicates the part is included in a kit or assembly and is not availiable individually. Q=Quan. used C=Interchangeability S=Stocking code: A-Fast moving B=Med. fast C=Med. move D=Slow move E=N.L.A. F=Superceded or replaced by a new part





REF.	PART NO.	PART DESCRIPTION	Q	С	S	SERIAL NO	REMARKS
1	036-29331-501	SPANNER,COMBI	1		D		112777 11110
3	813-20000-200	WRENCH,HEX,4	1		D		